## Coronavirus Disease 2019 (COVID-19)

## Analysis of COVID-19 Cases in Montana as of 06/12/2020

## Archive of COVID-19 Montana Analyses

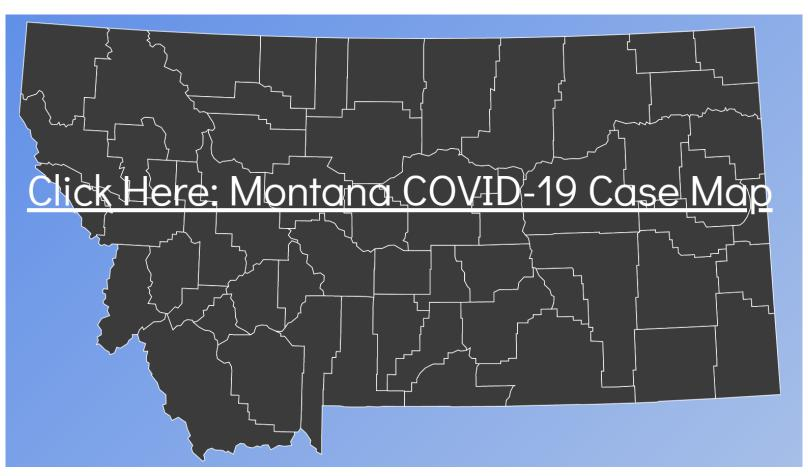


## Demographic Information on Confirmed Cases

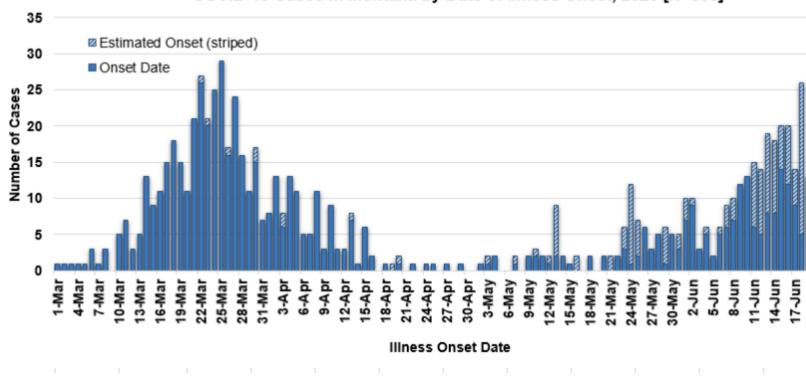
COVID-19 Cases in Montana Total Number of Cases - Number of Deaths

803 21

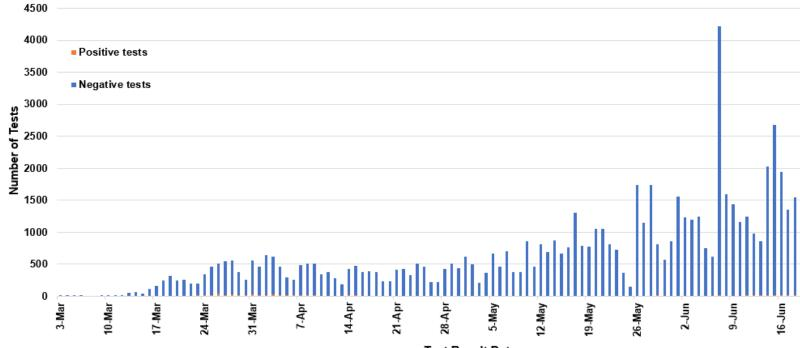
\* Tables and charts are updated by 10 am every morning.







SARS-Cov-2 Testing at Montana Public Health Laboratory and Reference Laboratories, Montana 2020 [n=78,832]



Data current as of 6/25/2020 1:0	0pm

Test Result Date

County of Residence Beaverhead	Number of Cases	Number of Deaths	Community Transmission*
Big Horn	70	3	Yes
Broadwater	5	3	105
Carbon	16		
Cascade	26	2	Yes
Custer	24		
Dawson	9		
Deer Lodge	3		
Fergus	2		

County of Residence	Number of Cases	Number of Deaths	Community Transmission*
Flathead	51	2	Yes
Gallatin	223	1	Yes
Glacier	7		
Golden Valley	3		
Hill	1		
Jefferson	3		
Lake	12		
Lewis and Clark	24		Yes
Liberty	1		
Lincoln	7	1	
Madison	8	1	
Meagher	1		
Missoula	58	1	Yes
Musselshell	1		
Park	9 2		
Pondera	2		
Ravalli	18		
Richland	9		
Roosevelt	7		
Rosebud	10		
Silver Bow	13		
Stillwater	4		
Toole	31	6	
Treasure	2		
Valley	1		
Wheatland	1		
Yellowstone	139	4	Yes
Total	803	21	

\* Community transmission - a community has identified cases who are unable to be linked with other known cases or travel. This status has been determined after consultation between state and local health departments.

Hospitalization Status	Number of Cases (percent of total)
Ever hospitalized	93 (11%)
Not hospitalized	692 (87%)
Under Investigation	17 (2%)
Total	803

<b>A</b> . C	N 1 CC ( 4 C4 1)
Age Group	Number of Cases (percent of total)
0-9 years	28 (3%)
10-19	60 (7%)
20-29 years	147 (18%)
30-39 years	145 (18%)
40-49 years	100 (12%)
50-59 years	117 (15%)
60-69 years	125 (16%)
70-79 years	58 (7%)
80+ years	22 (3%)
Total	803
Sex	Number of Cases (percent of total)
Female	406 (51%)
Male	397 (49%)
Total	803

Race and Ethnicity White	Number of Cases (percent of total) 605 (75%)
American Indian, Alaska Native, Native Hawaiian, and Pacific Islander	109 (14%)
Asian	1 (<1%)
Black or African American	3 (<1%)

Race and Ethnicity
Other Race
Undetermined/Under investigation
Total
Among those with ethnicity specified:
Hispanic/Latino
Not Hispanic/Latino

Rumber of Cases (percent of total)
12 (1%)
72 (9%)
803

803

\$803

\$803

\$68 (8%)

\$663 (92%)

721

Current Status of Cases

Hospitalized

Deceased

Recovering

Recovered and released from isolation

Total number of cases

Number of Cases (percent of total)

14 (2%)

21 (3%)

196 (24%)

572 (71%)

803

Total

These tables include out-of-state cases who were diagnosed in Montana, as well as Montana residents whether they were diagnosed in MT or another state.