Coronavirus Disease 2019 (COVID-19)

Analysis of COVID-19 Cases in Montana as of 06/12/2020

Archive of COVID-19 Montana Analyses

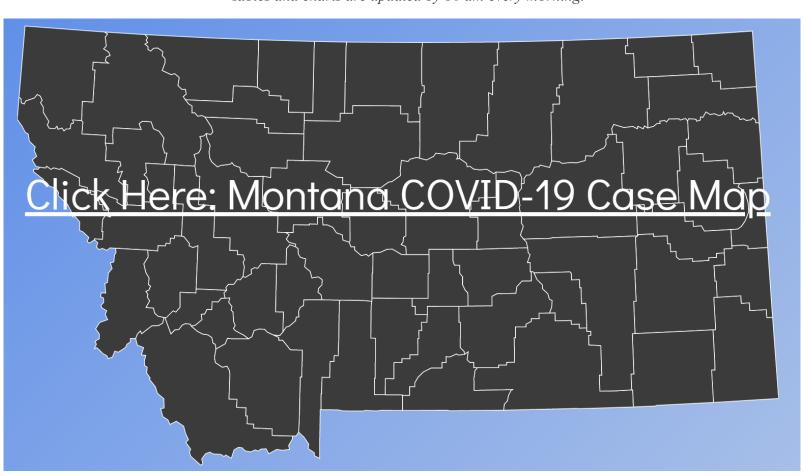


Demographic Information on Confirmed Cases

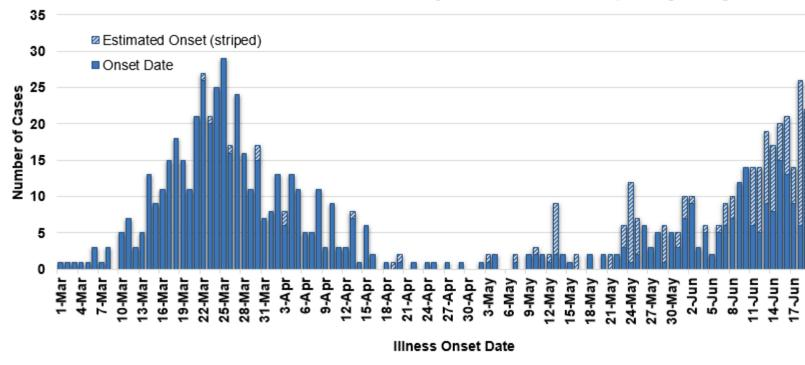
COVID-19 Cases in Montana Total Number of Cases - Number of Deaths

829 22

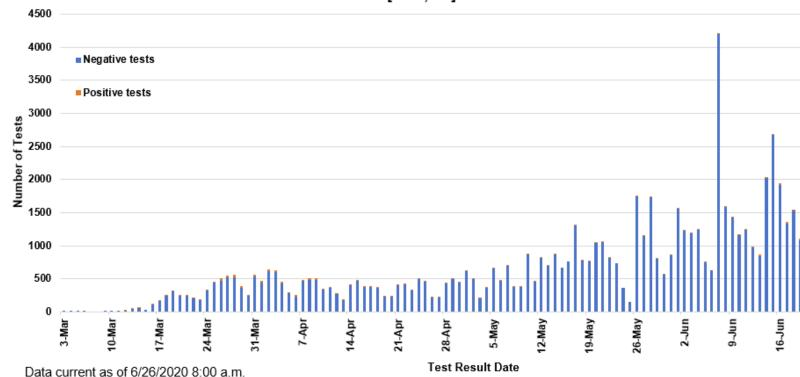
^{*} Tables and charts are updated by 10 am every morning.



COVID-19 Cases in Montana by Date of Illness Onset, 2020 [N=829]



SARS-Cov-2 Testing at Montana Public Health Laboratory and Reference Laboratories, Montana 2020 [n=80,161]



County of Residence	Number of Cases	Number of Deaths	Community Transmission*
Beaverhead Big Horn	72	3	Yes
Broadwater	5_	-	
Carbon	17		**
Cascade	26	2	Yes
Custer	25		
Dawson	8		

County of Residence	Number of Cases	Number of Deaths	Community Transmission*
Deer Lodge			3
Fergus	3 2		
Flathead	52	2	Yes
Gallatin	231	2	Yes
Glacier	7		
Golden Valley			
Hill	3		
Jefferson	3		
Lake	12		
Lewis and Clark	24		Yes
Liberty	1		
Lincoln	7	1	
Madison	8	1	
Meagher	1		
Missoula	63	1	Yes
Musselshell	1		
Park	8 2		
Pondera	2		
Ravalli	22		Yes
Richland	10		
Roosevelt	8		
Rosebud	9	1	
Silver Bow	13		
Stillwater	4		
Toole	31	6	
Treasure	2		
Valley	1		
Wheatland	1		
Yellowstone	144	4	Yes
Total	829	22	

^{*} Community transmission - a community has identified cases who are unable to be linked with other known cases or travel. This status has been determined after consultation between state and local health departments.

Number of Cases (percent of total)
95 (11%)
717 (86%)
17 (2%)
829

Number of Cases (percent of total)
31 (4%)
64 (8%)
152 (18%)
150 (18%)
102 (12%)
123 (15%)
128 (15%)
57 (7%)
22 (3%)
829
Number of Cases (percent of total)
417 (50%)
412 (50%)
829

Race and Ethnicity Number of Cases (percent of total) 626 (75%) 111 (13%)

American Indian, Alaska Native, Native Hawaiian, and Pacific Islander

Race and Ethnicity	Number of Cases (percent of total)
Asian	2 (<1%)
Black or African American	4 (<1%)
Other Race	12 (1%)
Undetermined/Under investigation	74 (9%)
Total	829
Among those with ethnicity specified:	
Hispanic/Latino	60 (8%)
Not Hispanic/Latino	685 (92%)
Total	745

Current Status of Cases
Hospitalized
Deceased
Recovering
Recovered and released from isolation
Total number of cases

Number of Cases (percent of total)
14 (2%)
22 (2%)
204 (25%)
589 (71%)
829

These tables include out-of-state cases who were diagnosed in Montana, as well as Montana residents whether they were diagnosed in MT or another state.