Coronavirus Disease 2019 (COVID-19)

Analysis of COVID-19 Cases in Montana as of 06/12/2020

Archive of COVID-19 Montana Analyses

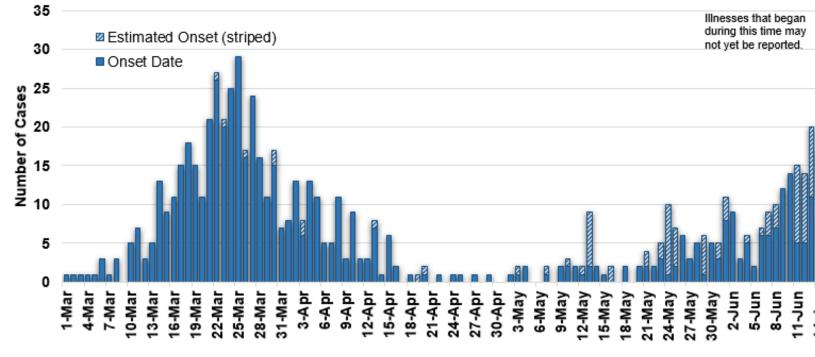
Demographic Information on Confirmed Cases

COVID-19 Cases in Montana	
Total Number of Cases	852
- Number of Deaths	22

* Tables and charts are updated by 10 am every morning.

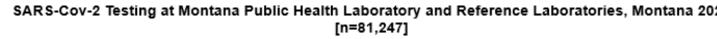


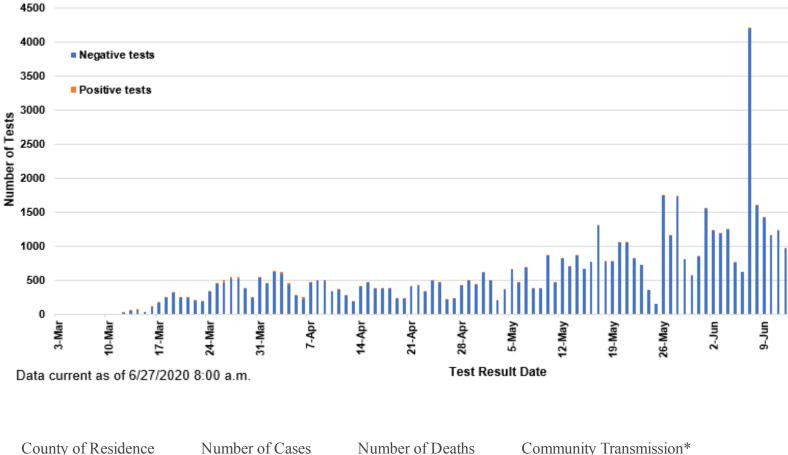
COVID-19 Cases in Montana by Date of Illness Onset, 2020 [N=852]



Data current as of 6/27/2020 8:00 am







County of Residence	Number of Cases	Number of Deaths	Community
Beaverhead	1		-
Big Horn	72	3	Yes
Broadwater	5		
Carbon	18		
Cascade	27	2	Yes

County of Residence	Number of Cases	Number of Deaths	Community Transmission*
Custer	25		
Dawson	8		
Deer Lodge	8 3 2		
Fergus	2		
Flathead	53	2	Yes
Gallatin	239	2 1	Yes
Glacier			
Golden Valley	8 2		
Hill	1		
Jefferson	3		
Lake	12		
Lewis and Clark	25		Yes
Liberty	1		
Lincoln	7	1	
Madison	8	1	
Meagher	1		
Missoula	66	1	Yes
Musselshell	1		
Park	9		
Pondera	2		
Ravalli	22		Yes
Richland	10		
Roosevelt	8		
Rosebud	9	1	
Silver Bow	13		
Stillwater	4		
Toole	31	6	
Treasure	2		
Valley	1		
Wheatland	1		
Yellowstone	149	4	Yes
Total	852	22	

* Community transmission - a community has identified cases who are unable to be linked with other known cases or travel. This status has been determined after consultation between state and local health departments.

Age Group	Number of Cases (percent of total)
0-9 years	32 (4%)
10-19	66 (8%)
20-29 years	164 (19%)
30-39 years	152 (18%)
40-49 years	107 (12%)
50-59 years	123 (14%)
60-69 years	128 (15%)
70-79 years	58 (7%)
80+ years	22 (3%)
Total	852
Sex	Number of Cases (percent of total)
Female	429 (50%)
Male	423 (50%)
Total	852

Race and Ethnicity White American Indian, Alaska Native, Native Hawaiian, and F Asian Black or African American Other Race Undetermined/Under investigation Total Among those with ethnicity specified: Hispanic/Latino Not Hispanic/Latino Total	Pacific Islander Number of Cases (percent of total) 638 (75%) 112 (13%) 2 (<1%) 4 (<1%) 82 (10%) 852 62 (8%) 698 (92%) 760
Current Status of Cases	Number of Cases (percent of total)
Hospitalized	9 (1%)
Deceased	22 (2%)
Recovering	217 (25%)
Recovered and released from isolation	604 (71%)
Total number of cases	852

These tables include out-of-state cases who were diagnosed in Montana, as well as Montana residents whether they were diagnosed in MT or another state.