Coronavirus Disease 2019 (COVID-19)

Analysis of COVID-19 Cases in Montana as of 06/12/2020

Archive of COVID-19 Montana Analyses



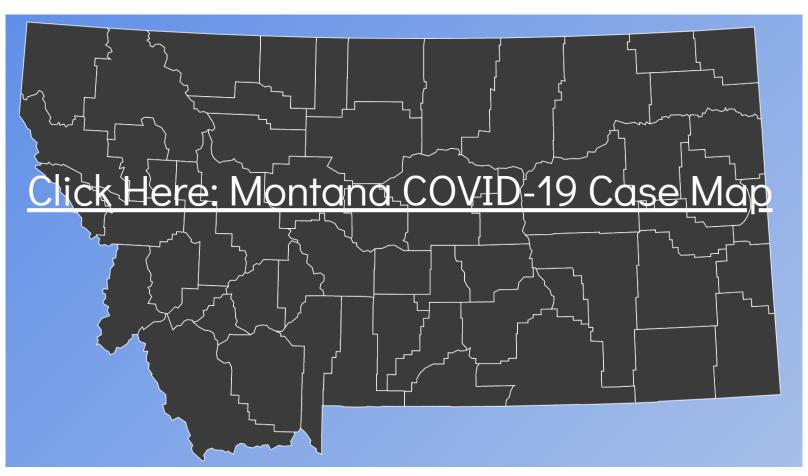
Demographic Information on Confirmed Cases

COVID-19 Cases in Montana Total Number of Cases - Number of Deaths

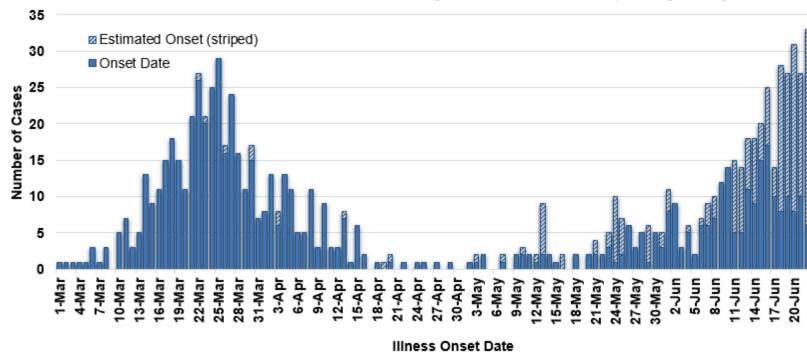
919

22

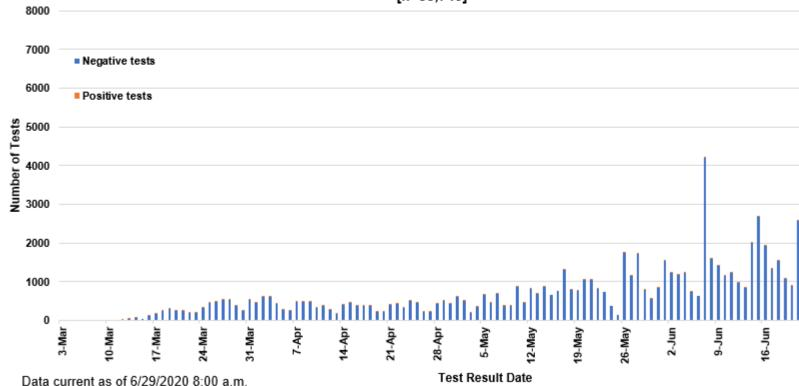
* Tables and charts are updated by 10 am every morning.



COVID-19 Cases in Montana by Date of Illness Onset, 2020 [N=919]



SARS-Cov-2 Testing at Montana Public Health Laboratory and Reference Laboratories, Montana 2020 [n=88,743]



County of Residence Beaverhead	Number of Cases	Number of Deaths	Community Transmission*
Big Horn	73	3	Yes
Broadwater Carbon	5 19		
Cascade Custer	28 27	2	Yes
Dawson	8		

County of Residence	Number of Cases	Number of Deaths	Community Transmission*
Deer Lodge			5
Fergus	3 2		
Flathead	59	2	Yes
Gallatin	253	1	Yes
Glacier	18		
Golden Valley	2 3		
Granite	3		
Hill	1		
Jefferson	4		
Lake	16		
Lewis and Clark	25		Yes
Liberty	1		
Lincoln	8	1	
Madison	8	1	
Meagher	1		
Missoula	66	1	Yes
Musselshell	1		
Park	9 2		
Pondera	2		
Ravalli	27		Yes
Richland	12		
Roosevelt	7		
Rosebud	9	1	
Silver Bow	14		
Stillwater	5		
Toole	31	6	
Treasure	2 2		
Valley	2		
Wheatland	1		
Yellowstone	165	4	Yes
Total	919	22	

^{*} Community transmission - a community has identified cases who are unable to be linked with other known cases or travel. This status has been determined after consultation between state and local health departments.

Hospitalization Status	Number of Cases (percent of total)
Ever hospitalized	100 (11%)
Not hospitalized	798 (87%)
Under Investigation	21 (2%)
Total	919

Age Group 0-9 years 10-19 20-29 years 30-39 years 40-49 years 50-59 years 60-69 years 70-79 years 80+ years Total Sex Female Male	Number of Cases (percent of total) 39 (4%) 72 (8%) 182 (20%) 163 (18%) 117 (13%) 130 (14%) 134 (14%) 62 (7%) 22 (2%) 919 Number of Cases (percent of total) 457 (50%)
Female Male	45 / (50%) 462 (50%)
Total	919

Race and Ethnicity	Number of Cases (percent of total)
American Indian, Alaska Native, Native Hawaiian, and Pacific Islander	124 (13%)
Asian	2 (<1%)
Black or African American	4 (<1%)
Other Race	17 (2%)
Undetermined/Under investigation	107 (12%)
Total	919
Among those with ethnicity specified:	
Hispanic/Latino	65 (8%)
Not Hispanic/Latino	735 (92%)
Total	800

Current Status of Cases	Number of Cases (percent of total)
Hospitalized	13 (1%)
Deceased	22 (2%)
Recovering	275 (30%)
Recovered and released from isolation	609 (66%)
Total number of cases	919

These tables include out-of-state cases who were diagnosed in Montana, as well as Montana residents whether they were diagnosed in MT or another state.