Coronavirus Disease 2019 (COVID-19)

Analysis of COVID-19 Cases in Montana as of 06/12/2020

Archive of COVID-19 Montana Analyses



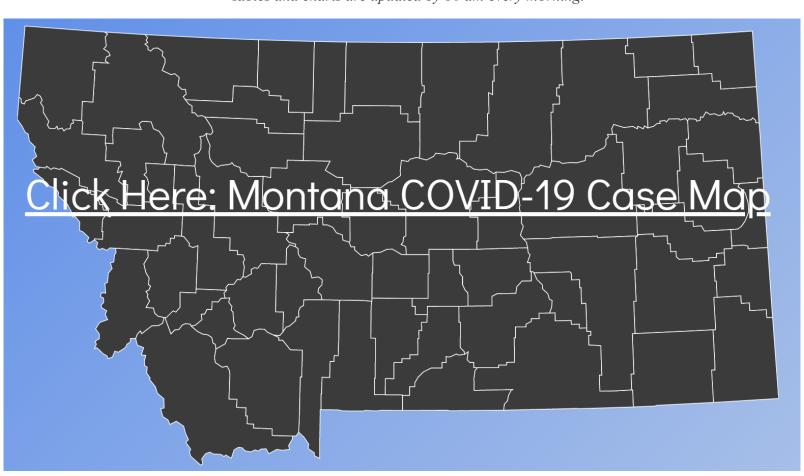
Demographic Information on Confirmed Cases

COVID-19 Cases in Montana Total Number of Cases - Number of Deaths

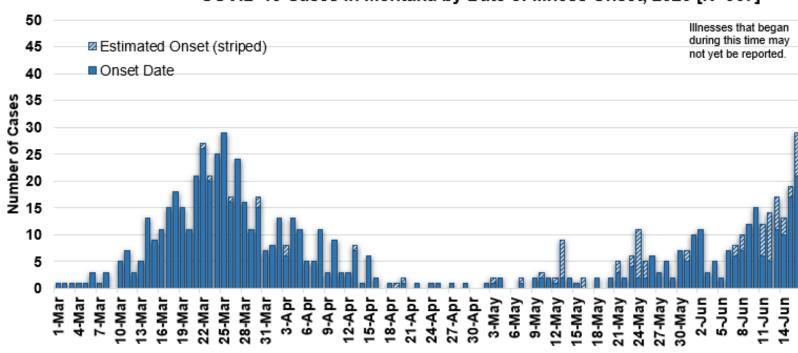
967

22

^{*} Tables and charts are updated by 10 am every morning.

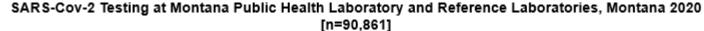


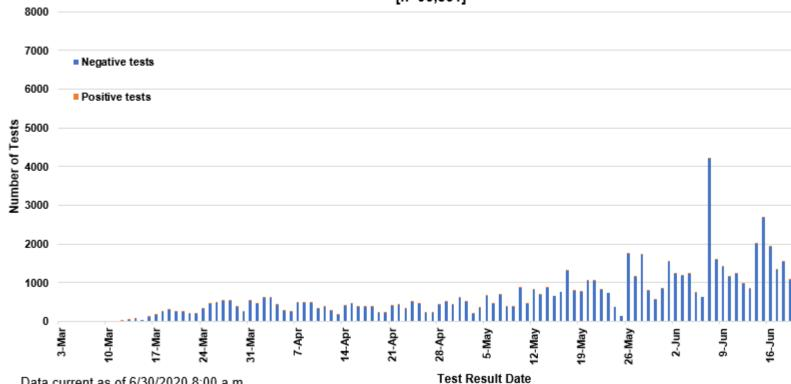
COVID-19 Cases in Montana by Date of Illness Onset, 2020 [N=967]



Data current as of 6/30/2020 8:00 am

Illness Onset Date





Data current as of 6/30/2020 8:00 a.m.

County of Residence

Beaverhead Big Horn Broadwater Carbon Cascade

Number of Cases	Number of Deaths	Community Transmission*
74 5	3	Yes
20 29	2	Yes

County of Residence	Number of Cases	Number of Deaths	Community Transmission*
Custer	27		2
Dawson	8		
Deer Lodge	4		
Fergus	2		
Flathead	58	2	Yes
Gallatin	263	1	Yes
Glacier	18		
Golden Valley	3		
Granite	3		
Hill	1		
Jefferson	4		
Lake	17		
Lewis and Clark	26		Yes
Liberty	1		
Lincoln	8	1	
Madison	8	1	
Meagher	2		
Missoula	86	1	Yes
Musselshell	1		
Park	11		
Pondera	2		
Ravalli	27		Yes
Richland	12		
Roosevelt	7		
Rosebud	9	1	
Silver Bow	14		
Stillwater	5		
Toole	31	6	
Treasure	2 3		
Valley			
Wheatland	1		
Yellowstone	174	4	Yes
Total	967	22	

^{*} Community transmission - a community has identified cases who are unable to be linked with other known cases or travel. This status has been determined after consultation between state and local health departments.

Hospitalization Status	Number of Cases (percent of total)
Ever hospitalized	101 (10%)
Not hospitalized	836 (87%)
Under Investigation	30 (3%)
Total	967

Age Group	Number of Cases (percent of total)
0-9 years	37 (4%)
10-19	75 (8%)
20-29 years	197 (20%)
30-39 years	176 (18%)
40-49 years	124 (13%)
50-59 years	132 (14%)
60-69 years	139 (14%)
70-79 years	65 (7%)
80+ years	22 (2%)
Total	967
Sex	Number of Cases (percent of total)
Female	475 (49%)
Male	492 (51%)
Total	967

Race and Ethnicity	Number of Cases (percent of total)
White	704 (72%)
American Indian, Alaska Native, Native Hawaiian, and Pacific Islander	126 (13%)
Asian	2 (<1%)
Black or African American	4 (<1%)
Other Race	17 (2%)
Undetermined/Under investigation	114 (12%)
Total	967
Among those with ethnicity specified:	
Hispanic/Latino	72 (8%)
Not Hispanic/Latino	771 (92%)
Total	843

Current Status of Cases
Hospitalized
Deceased
Recovering
Recovered and released from isolation
Total number of cases

Number of Cases (percent of total)
12 (1%)
22 (2%)
291 (30%)
642 (66%)
967

These tables include out-of-state cases who were diagnosed in Montana, as well as Montana residents whether they were diagnosed in MT or another state.