Coronavirus Disease 2019 (COVID-19)

Analysis of COVID-19 Cases in Montana as of 06/26/2020

Archive of COVID-19 Montana Analyses

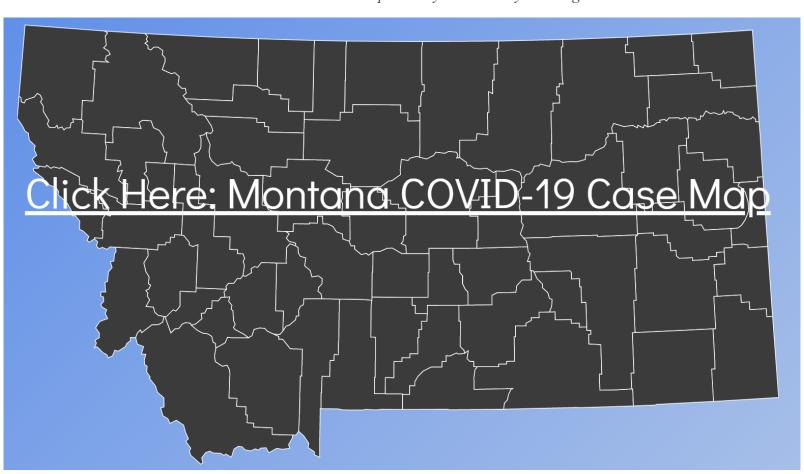


Demographic Information on Confirmed Cases

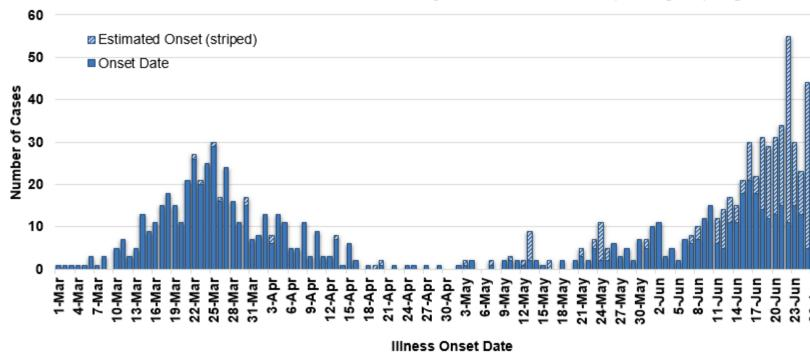
COVID-19 Cases in Montana Total Number of Cases - Number of Deaths

1083 22

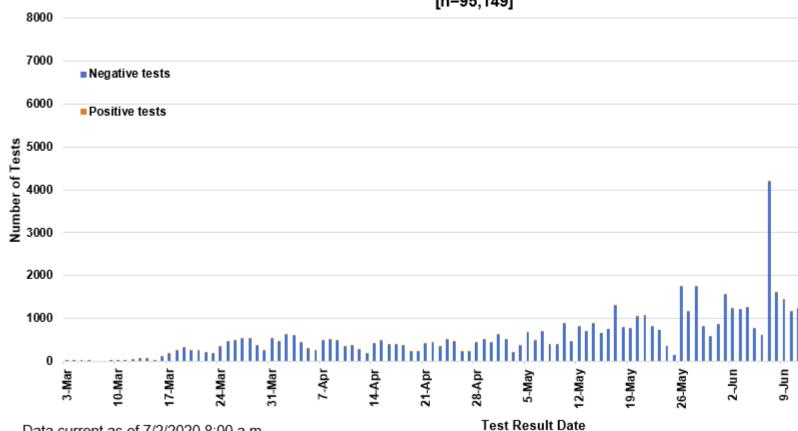
^{*} Tables and charts are updated by 10 am every morning.







SARS-Cov-2 Testing at Montana Public Health Laboratory and Reference Laboratories, Monta [n=95,149]



Data current as of 7/2/2020 8:00 a.m.

othe	Community Transmission*

Number of Cases	Number of Deaths	Community Transmission*
		-
2	3	Yes
6		
4	2	Yes
2	2	3

County of Residence	Number of Cases	Number of Deaths	Community Transmission*
Custer	30		3
Dawson	8		
Deer Lodge	4		
Fergus	2		
Flathead	62	2	Yes
Gallatin	277	1	Yes
Glacier	22		
Golden Valley	3		
Granite	4		
Hill	1		
Jefferson	3		
Lake	18		
Lewis and Clark	29		Yes
Liberty	1		
Lincoln	8	1	
Madison	11	1	
Meagher	2		
Missoula	99	1	Yes
Musselshell	1		
Park	12		
Pondera	2		
Ravalli	31		Yes
Richland	18		
Roosevelt	7		
Rosebud	10	1	
Silver Bow	18		
Stillwater	6		
Teton	5		
Toole	31	6	
Treasure	2 4		
Valley			
Wheatland	1		
Yellowstone	203	4	Yes
Total	1083	22	

* Community transmission - a community has identified cases who are unable to be linked with other known cases or travel. This status has been determined after consultation between state and local health departments.

Hospitalization Status	Number of Cases (percent of total)
Ever hospitalized	106 (10%)
Not hospitalized	950 (88%)
Under Investigation	29 (2%)
Total	1083

Age Group	Number of Cases (percent of total)
0-9 years	44 (4%)
10-19	88 (8%)
20-29 years	232 (21%)
30-39 years	192 (18%)
40-49 years	138 (13%)
50-59 years	148 (14%)
60-69 years	145 (13%)
70-79 years	71 (7%)
80+ years	25 (2%)
Total	1083
Sex	Number of Cases (percent of total)
Female	534 (49%)
Male	549 (51%)
Total	1083

Race and Ethnicity	Number of Cases (percent of total)
White	748 (69%)
American Indian, Alaska Native, Native Hawaiian, and Pacific Islander	136 (13%)
Asian	2 (<1%)
Black or African American	6 (<1%)
Other Race	18 (1%)
Undetermined/Under investigation	173 (16%)
Total	1083
Among those with ethnicity specified:	
Hispanic/Latino	76 (8%)
Not Hispanic/Latino	823 (92%)
Total	899

Current Status of Cases

Hospitalized

Deceased

Recovering

Recovered and released from isolation

Total number of cases

Number of Cases (percent of total)

14 (1%)

22 (2%)

375 (35%)

672 (62%)

1083

Location (at time of testing) of individuals diagnosed but not residing or counted in Montana:

County	Number of Cases (percent of total)
Carbon	1 (1.9%)
Cascade	5 (9.3%)
Custer	3 (5.6%)
Dawson	1 (1.9%)
Fergus	2 (3.7%)
Flathead	6 (11.1%)
Gallatin	14 (25.9%)
Lake	5 (9.3%)
Lewis and Clark	1 (1.9%)
Missoula	3 (5.6%)
Park	1 (1.9%)
Ravalli	6 (11.1%)
Silver Bow	2 (3.7%)
Toole	1 (1.9%)
Yellowstone	3 (5.6%)
Total	54

Cases reported in the tables above include 13 residents of other states who were tested, isolated and/or hospitalized in Montana during the early phases of the pandemic. As COVID-19 is now widespread across the United States, data no longer include out-of-state residents who test positive in Montana in order to align with Council of State and Territorial Epidemiologists guidelines that classify cases by the individual's usual state of residence. This is standard practice for all communicable diseases to ensure accurate case reporting for Montana and the US. Additional individuals were diagnosed in Montana but are not included due to residency and/or the transient nature of their visit to the state: data for these individuals are reflected in the table immediately above.