Coronavirus Disease 2019 (COVID-19)

Analysis of COVID-19 Cases in Montana as of 06/26/2020

Archive of COVID-19 Montana Analyses

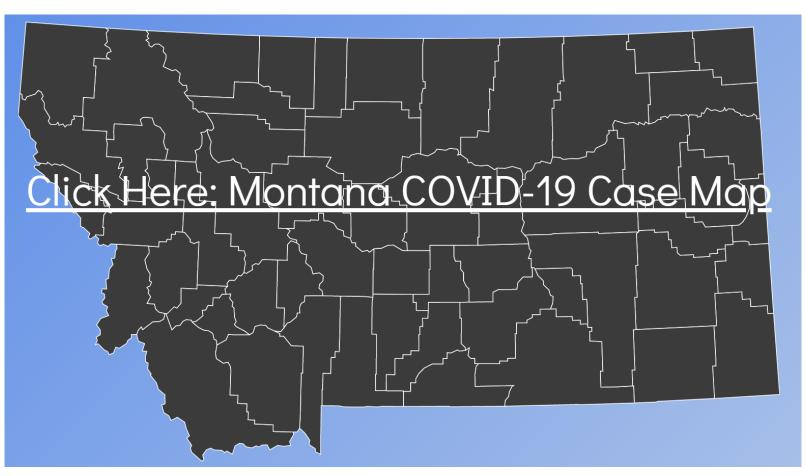


Demographic Information on Confirmed Cases

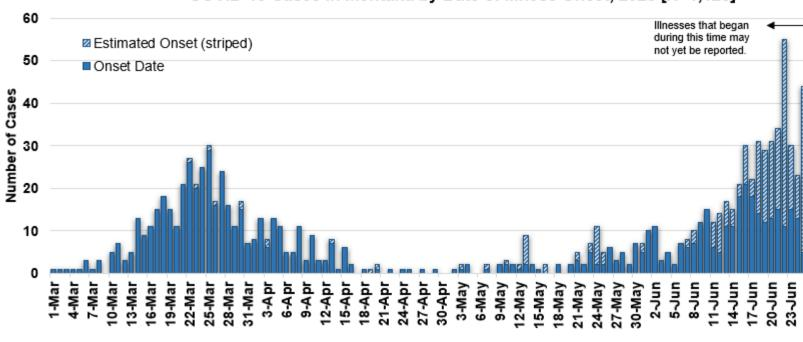
COVID-19 Cases in Montana Total Number of Cases - Number of Deaths

1128 23

^{*} Tables and charts are updated by 10 am every morning.



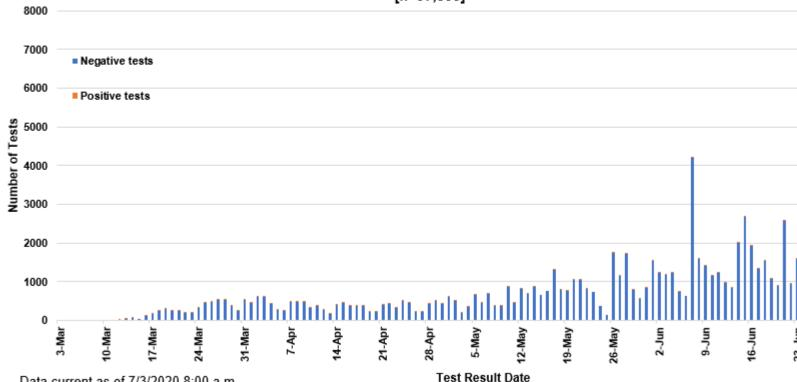
COVID-19 Cases in Montana by Date of Illness Onset, 2020 [N=1,128]



Data current as of 7/3/2020 8:00 am

Illness Onset Date

SARS-Cov-2 Testing at Montana Public Health Laboratory and Reference Laboratories, Montana 2020 [n=97,503]



Data current as of 7/3/2020 8:00 a.m.

County of Residence	Number of Cases	Number of Deaths	Community Transmission*
Beaverhead Big Horn	1 86	Δ	Yes
Broadwater	5	7	103
Carbon	26		•
Cascade	34	2	Yes
Custer Dawson	30		
Dawson	O		

County of Residence	Number of Cases	Number of Deaths	Community Transmission*
Deer Lodge	4		J.
Fergus	2		
Flathead	62	2	Yes
Gallatin	282	2	Yes
Glacier	22 3		
Golden Valley	3		
Granite	4		
Hill	1		
Jefferson	3		
Lake	18		
Lewis and Clark	30		Yes
Liberty	1		
Lincoln	8	1	
Madison	13	1	
Meagher	2		
Missoula	105	1	Yes
Musselshell	1		
Park	12		
Pondera	3		
Ravalli	33		Yes
Richland	18		
Roosevelt	7		
Rosebud	10	1	
Sheridan	1		
Silver Bow	18		
Stillwater	6		
Teton	5		
Toole	31	6	
Treasure	2 4		
Valley			
Wheatland	1		
Yellowstone	203	4	Yes
Total	1128	23	

^{*} Community transmission - a community has identified cases who are unable to be linked with other known cases or travel. This status has been determined after consultation between state and local health departments.

Hospitalization Status	Number of Cases (percent of total)
Ever hospitalized	109 (10%)
Not hospitalized	978 (87%)
Under Investigation	40 (3%)
Total	1128

Age Group Number of Cases (percent of total	
	1)
0-9 years 45 (4%)	
10-19 93 (8%)	
20-29 years 244 (22%)	
30-39 years 200 (18%)	
40-49 years 143 (12%)	
50-59 years 154 (13%)	
60-69 years 147 (13%)	
70-79 years 73 (6%)	
80+ years 29 (2%)	
Total 1128	
Sex Number of Cases (percent of total)	
Female 557 (49%)	
Male 570 (51%)	
Total 1128	

Race and Ethnicity	Number of Cases (percent of total)
White	762 (67%)
American Indian, Alaska Native, Native Hawaiian, and Pacific Islander	136 (12%)
Asian	2 (<1%)
Black or African American	6 (<1%)
Other Race	18 (1%)
Undetermined/Under investigation	204 (18%)
Total	1128
Among those with ethnicity specified:	
Hispanic/Latino	76 (8%)
Not Hispanic/Latino	838 (92%)
Total	914

Current Status of Cases

Hospitalized

Deceased

Recovering

Recovered and released from isolation

Total number of Cases

Number of Cases (percent of total)

17 (1%)

23 (2%)

411 (36%)

678 (60%)

1128

Location (at time of testing) of individuals diagnosed but not residing or counted in Montana:

County	Number of Cases (percent of total)
Carbon	1 (1.7%)
Cascade	5 (8.3%)
Custer	3 (5.0%)
Dawson	1 (1.7%)
Deer Lodge	1 (1.7%)
Fergus	2 (3.3%)
Flathead	6 (10.0%)
Gallatin	15 (25.0%)
Lake	5 (8.3%)
Lewis and Clark	1 (1.7%)
Lincoln	1 (1.7%)
Missoula	3 (5.0%)
Park	2 (3.3%)
Ravalli	7 (11.7%)
Silver Bow	2 (3.3%)
Toole	1 (1.7%)
Yellowstone	4 (6.7%)
Total	60

Cases reported in the tables above include 13 residents of other states who were tested, isolated and/or hospitalized in Montana during the early phases of the pandemic. As COVID-19 is now widespread across the United States, data no longer include out-of-state residents who test positive in Montana in order to align with Council of State and Territorial Epidemiologists guidelines that classify cases by the individual's usual state of residence. This is standard practice for all communicable diseases to ensure accurate case reporting for Montana and the US. Additional individuals were diagnosed in Montana but are not included due to residency and/or the transient nature of their visit to the state: data for these individuals are reflected in the table immediately above.