Coronavirus Disease 2019 (COVID-19)

Analysis of COVID-19 Cases in Montana as of 06/26/2020

Archive of COVID-19 Montana Analyses

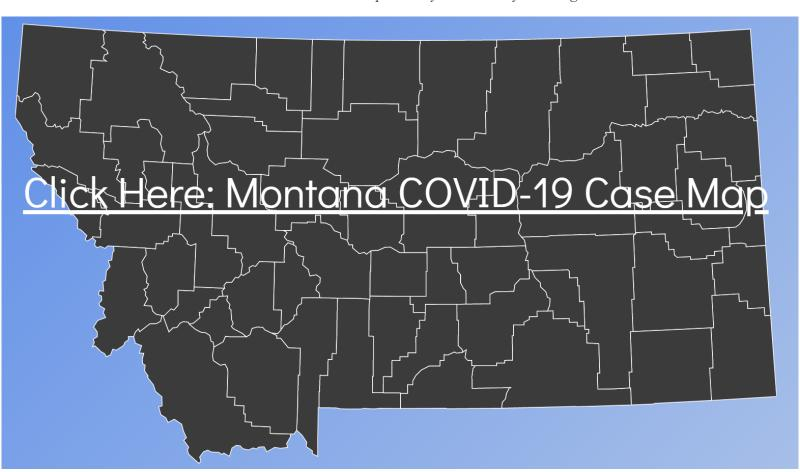


Demographic Information on Confirmed Cases

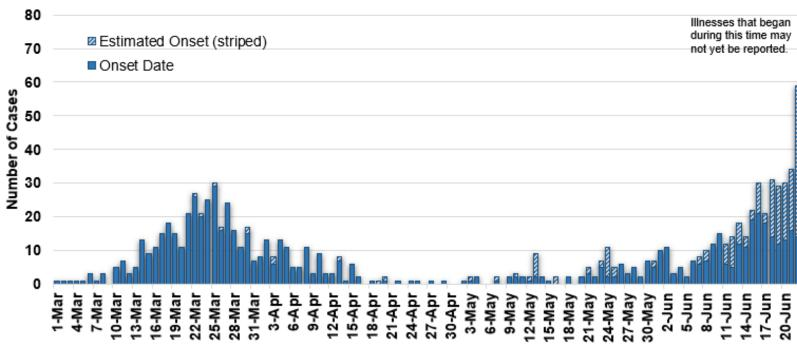
COVID-19 Cases in Montana Total Number of Cases - Number of Deaths

1327 23

* Tables and charts are updated by 10 am every morning.



COVID-19 Cases in Montana by Date of Illness Onset, 2020 [N=1,327]

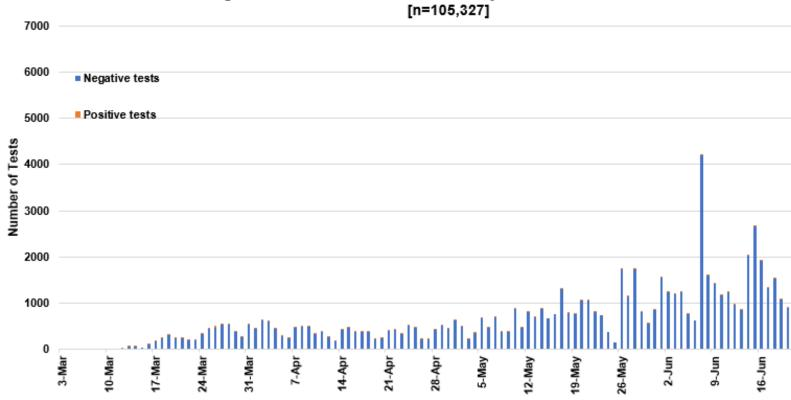


Data current as of 7/7/2020 8:00 am

Illness Onset Date

Test Result Date

SARS-Cov-2 Testing at Montana Public Health Laboratory and Reference Laboratories, Montana 20 [n=105,327]



Data current as of 7/7/2020 8:00 a.m.

County of Residence	Number of Cases	Number of Deaths	Community Transmission*
Beaverhead	2		
Big Horn	92	4	Yes
Broadwater	5		
Carbon	29		
Cascade	36	2	Yes

County of Residence	Number of Cases	Number of Deaths	Community Transmission*
Custer	30		3
Dawson	8		
Deer Lodge	4		
Fergus	2		
Flathead	64	2	Yes
Gallatin	308	1	Yes
Glacier	25		
Golden Valley	3 4		
Granite	4		
Hill	7		
Jefferson	3		
Lake	22		
Lewis and Clark	36		Yes
Liberty	1		
Lincoln	9	1	
Madison	19	1	
Meagher	2		
Missoula	121	1	Yes
Musselshell	1		
Park	16		
Pondera	2		
Ravalli	36		Yes
Richland	22		
Roosevelt	7		
Rosebud	10	1	
Sheridan	1		
Silver Bow	19		
Stillwater	7		
Teton	10		
Toole	31	6	
Treasure	2 4		
Valley	4		
Wheatland	2		
Yellowstone	325	4	Yes
Total	1327	23	

* Community transmission - a community has identified cases who are unable to be linked with other known cases or travel. This status has been determined after consultation between state and local health departments.

Hospitalization Status Ever hospitalized Not hospitalized	Number of Cases (percent of total) 117 (9%) 1187 (89%)
Under Investigation	23 (2%)
Total	1327

Age Group	Number of Cases (percent of total)
0-9 years	48 (4%)
10-19	109 (8%)
20-29 years	293 (22%)
30-39 years	224 (17%)
40-49 years	164 (12%)
50-59 years	175 (13%)
60-69 years	166 (12%)
70-79 years	82 (6%)
80+ years	66 (5%)
Totaĺ	1327
Sex	Number of Cases (percent of total)
Female	659 (50%)
Male	668 (50%)
Total	1327

Race and Ethnicity Number of Cases (percent of total) 908 (68%) American Indian, Alaska Native, Native Hawaiian, and Pacific Islander 146 (11%) 2 (<1%) 6 (<1%)Black or African American Other Race 18 (1%) Undetermined/Under investigation 247 (19%) 1327 Among those with ethnicity specified: Hispanic/Latino 77 (8%) Not Hispanic/Latino 993 (92%) Total 1070

Current Status of Cases

Hospitalized

Deceased

Recovering

Recovered and released from isolation

Total number of Cases

Number of Cases (percent of total)

22 (2%)

23 (2%)

566 (43%)

716 (54%)

1327

Location (at time of testing) of individuals diagnosed but not residing or counted in Montana:

County Carbon Cascade Custer Dawson Deer Lodge Fergus Flathead Gallatin Glacier Lake	Number of Cases (percent of total) 1 (1%) 8 (9%) 3 (3%) 1 (1%) 2 (2%) 2 (2%) 10 (11%) 23 (26%) 1 (1%) 5 (6%)
Lewis and Clark Lincoln Missoula Park Ravalli Silver Bow Toole Yellowstone Total	3 (3%) 3 (3%) 3 (3%) 4 (5%) 7 (8%) 3 (3%) 1 (1%) 6 (7%) 88

Cases reported in the tables above include 13 residents of other states who were tested, isolated and/or hospitalized in Montana during the early phases of the pandemic. As COVID-19 is now widespread across the United States, data no longer include out-of-state residents who test positive in Montana in order to align with Council of State and Territorial Epidemiologists guidelines that classify cases by the individual's usual state of residence. This is standard practice for all communicable diseases to ensure accurate case reporting for Montana and the US. Additional individuals were diagnosed in Montana but are not included due to residency and/or the transient nature of their visit to the state: data for these individuals are reflected in the table immediately above.