Coronavirus Disease 2019 (COVID-19)

Analysis of COVID-19 Cases in Montana as of 07/10/2020

Archive of COVID-19 Montana Analyses

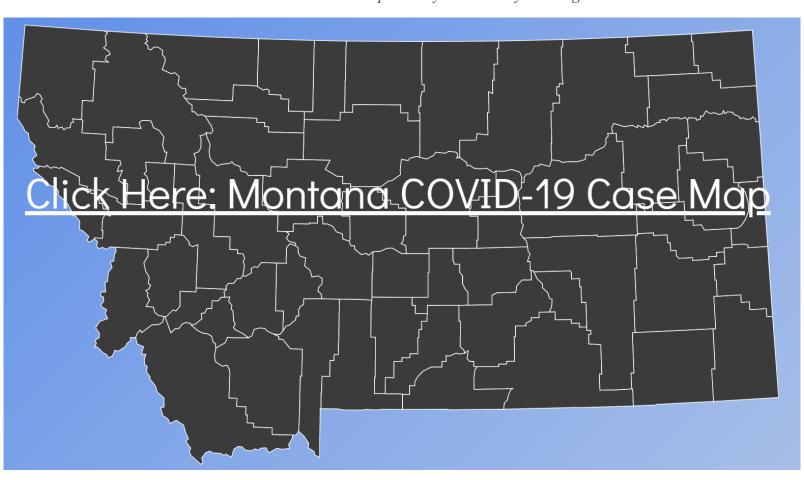


Demographic Information on Confirmed Cases

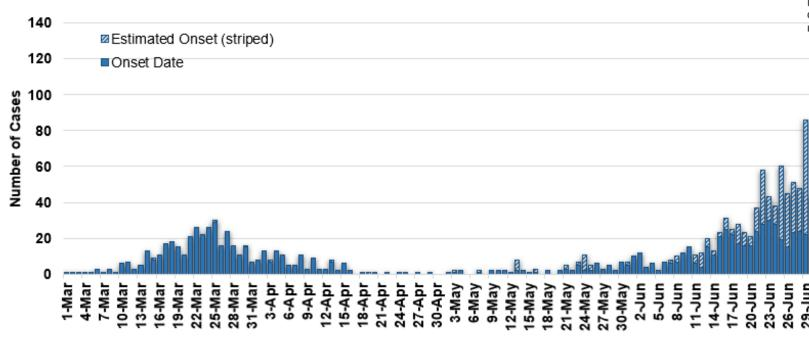
COVID-19 Cases in Montana Total Number of Cases - Number of Deaths

2096 34

* Tables and charts are updated by 10 am every morning.



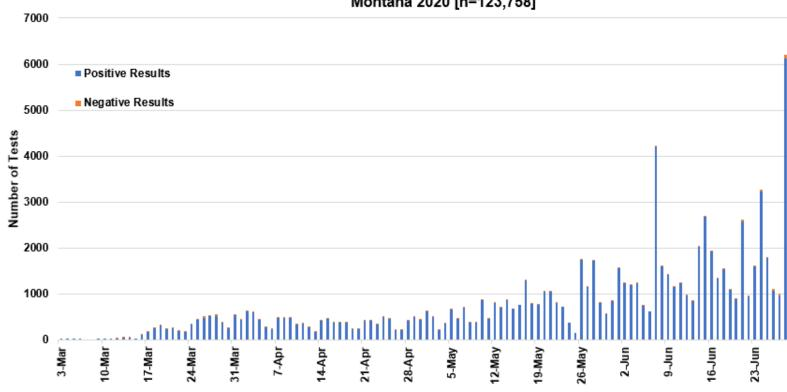




Data current as of 7/15/2020 8:00 am

Iliness Onset Date

SARS-Cov-2 PCR Testing at Montana Public Health Laboratory and Reference Laboratories, Montana 2020 [n=123,758]



Data current as of 7/15/2020 8:00 a.m.

Test Result Date

Number of Cases	Number of Deaths	Community Transmission*
6		
128	5	Yes
9		
35		
56	2	Yes
	6 128 9 35	6 128 9 35

County of Residence	Number of Cases	Number of Deaths	Community Transmission*
Custer	38		-
Dawson	8		
Deer Lodge	6		
Fallon	1		
Fergus	2		
Flathead	92	2	Yes
Gallatin	489	1	Yes
Garfield	9		
Glacier	28		
Golden Valley	3		
Granite	6		
Hill	14		
Jefferson	12		
Lake	81		
Lewis and Clark	59		Yes
Liberty	1		
Lincoln	40	1	
Madison	34	1	
Meagher	4		
Missoula	130	1	Yes
Musselshell	1		
Park	20		
Pondera	2		
Ravalli	47	1	Yes
Richland	32		
Roosevelt	9		
Rosebud	15	1	9
Sanders	3		
Sheridan	2		
Silver Bow			
Stillwater	9		
Sweet Grass	1		
Teton	15		
Toole	31	6	
Treasure	2		
Valley	4		
Wheatland	2		
Wibaux	1		
Yellowstone	584	13	Yes
Total	2096	34	100
10111	2070	<i>3</i> 1	

* Community transmission - a community has identified cases who are unable to be linked with other known cases or travel. This status has been determined after consultation between state and local health departments.

Hospitalization Status	Number of Cases (percent of total)
Ever hospitalized	145 (7%)
Not Hospitalized	1907 (91%)
Under Investigation	44 (2%)
Total	2096

SexNumber of Cases (percent of total)Female1065 (51%)Male1031 (49%)Total2096

Race and Ethnicity Number of Cases (percent of total) White 1201 (57%) American Indian, Alaska Native, Native Hawaiian, and Pacific Islander 204 (11%) 5 (<1%) 12 (<1%) Black or African American Other Race 26 (1%) 648 (31%) Undetermined/Under investigation 2096 Total Among those with ethnicity specified: 109 (8%) Hispanic/Latino Not Hispanic/Latino 1312 (92%) Total 1421

Current Status of Cases

Hospitalized

Deceased

Recovering

Recovered and released from isolation

Total number of Cases

Number of Cases (percent of total)

37 (1%)

34 (2%)

1110 (52%)

915 (45%)

2096

Location (at time of testing) of individuals diagnosed but not residing or counted in Montana:

Number of Cases (percent of total) County Beaverhead 2 (2%) 2 (2%) Carbon 15 (12%) Cascade Custer 3 (2%) 1 (1%) Dawson 1 (1%) Deer Lodge Fergus 2(2%)Flathead 20 (16%) Gallatin 32 (25%) Glacier 1 (1%) 6 (5%) Lake Lewis and Clark 4 (3%) 3 (2%) Lincoln 5 (4%) Madison 4 (3%) Missoula Park 7 (5%) 1 (1%) Powell Ravalli 7 (5%) Silver Bow 3 (2%) 1 (1%) Toole 8 (6%) Yellowstone Total 128

Cases reported in the tables above include 13 residents of other states who were tested, isolated and/or hospitalized in Montana during the early phases of the pandemic. As COVID-19 is now widespread across the United States, data no longer include out-of-state residents who test positive in Montana in order to align with Council of State and Territorial Epidemiologists guidelines that classify cases by the individual's usual state of residence. This is standard practice for all communicable diseases to ensure accurate case reporting for Montana and the US. Additional individuals were diagnosed in

