## Coronavirus Disease 2019 (COVID-19)

Analysis of COVID-19 Cases in Montana as of 07/10/2020

### Archive of COVID-19 Montana Analyses

### Demographic Information on Confirmed Cases

COVID-19 Cases in Montana	
Total Number of Cases	3260
- Number of Deaths	46

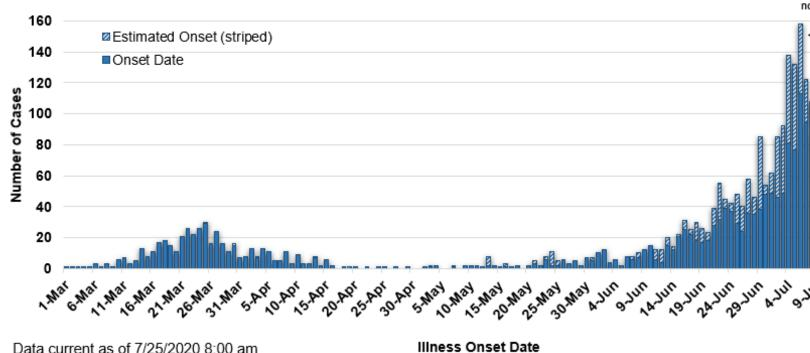
\* Tables and charts are updated by 10 am every morning.



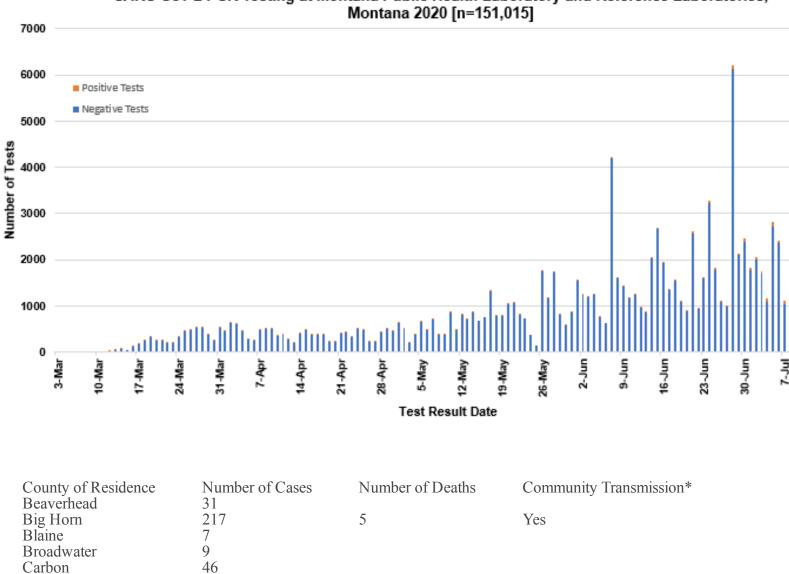
#### COVID-19 Cases in Montana by Date of Illness Onset, 2020 [N=3,260]

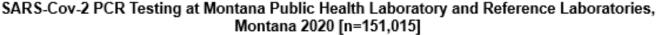
Ш

dı



Data current as of 7/25/2020 8:00 am





County of Residence	Number of Cases	Number of Deaths	Community Transmission*
Cascade	111	2	Yes
Choteau	3		
Custer	47		
Daniels	1		
Dawson	10		
Deer Lodge	10		
Fallon	2		
	4		
Fergus		2	Vac
Flathead	174	2	Yes
Gallatin	760	1	Yes
Garfield	12		
Glacier	51	1	
Golden Valley	3		
Granite	6		
Hill	39		
Jefferson	18		
Judith Basin	1		
Lake	136	1	
Lewis and Clark	101	1	Yes
Liberty	1	1	105
Lincoln	53	1	
		1	
Madison	58	1	
McCone	1		
Meagher	4		**
Missoula	204	1	Yes
Musselshell	1		
Park	40		
Pondera	8		
Powder River	1		
Ravalli	51	1	Yes
Richland	41		
Roosevelt	9		
Rosebud	19	1	Yes
Sanders	7	1	100
Sheridan	3		
Silver Bow	35		
Stillwater			
	16	1	
Sweet Grass	4	1	
Teton	15		
Toole	31	6	
Treasure	2 7		
Valley	7		
Wheatland	2		
Wibaux	1		
Yellowstone	843	21	Yes
Total	3260	46	

\* Community transmission - a community has identified cases who are unable to be linked with other known cases or travel. This status has been determined after consultation between state and local health departments.

Hospitalization Status	Number of Cases (percent of total)
Ever hospitalized	195 (6%)
Not Hospitalized	3056 (94%)
Under Investigation	9 (<1%)
Total	3260

Age Group	Number of Cases (percent of total)
0-9 years	131 (4%)
10-19	243 (7%)
20-29 years	902 (28%)
30-39 years	537 (16%)

Age Group	Number of Cases (percent of total)
40-49 years	385 (12%)
50-59 years	391 (12%)
60-69 years	345 (11%)
70-79 years	188 (6%)
80+ years	138 (4%)
Total	3260
Sex	Number of Cases (percent of total)
Female	1646 (50%)
Male	1614 (50%)
Total	3260

Race and Ethnicity White	Number of Cases (percent of total) 1925 (59%)
American Indian, Alaska Native, Native Hawaiian, and Pacific Islander	387 (12%)
Asian Black or African American	9 (<1%) 20 (<1%)
Other Race	32 (1%)
Undetermined/Under investigation	887 (27%)
Total	3260
Among those with ethnicity specified:	
Hispanic/Latino	151 (7%)
Not Hispanic/Latino	2179 (93%)
Total	2330

Current Status of Cases	Number of Cases (percent of total)
Hospitalized	59 (2%)
Deceased	46 (1%)
Recovering	1178 (36%)
Recovered and released from isolation	1977 (61%)
Total number of cases	3260

# Location (at time of testing) of individuals diagnosed but not residing or counted in Montana:

Lake 7 (4%)   Lewis and Clark 4 (2%)   Lincoln 3 (2%)   Madison 17 (10%)   Meagher 1 (<1%)   Missoula 5 (3%)   Park 6 (4%)   Powell 1 (<1%)   Ravalli 7 (4%)   Silver Bow 4 (2%)
Sweet Grass 1 (,1%)

Number of Cases (percent of total) 2 (1%) 12 (7%) 177

Cases reported in the tables above include 13 residents of other states who were tested, isolated and/or hospitalized in Montana during the early phases of the pandemic. As COVID-19 is now widespread across the United States, data no longer include out-of-state residents who test positive in Montana in order to align with Council of State and Territorial Epidemiologists guidelines that classify cases by the individual's usual state of residence. This is standard practice for all communicable diseases to ensure accurate case reporting for Montana and the US. Additional individuals were diagnosed in Montana but are not included due to residency and/or the transient nature of their visit to the state: data for these individuals are reflected in the table immediately above.