

### Sheila Hogan, Director

Children/Families

Disabilities

Seniors

Health

Home » Public Health & Safety » Communicable Disease Epidemiology » Diseases A to Z » Coronavirus » Demographics

## Coronavirus Disease 2019 (COVID-19)

Analysis of COVID-19 Cases in Montana as of 07/24/2020

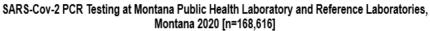
Archive of COVID-19 Montana Analyses

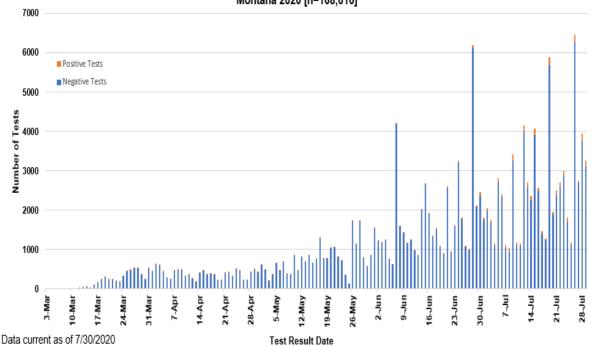


# **Demographic Information on Confirmed Cases**

COVID-19 Cases in Montana	
Total Number of Cases	3814
- Number of Deaths	55

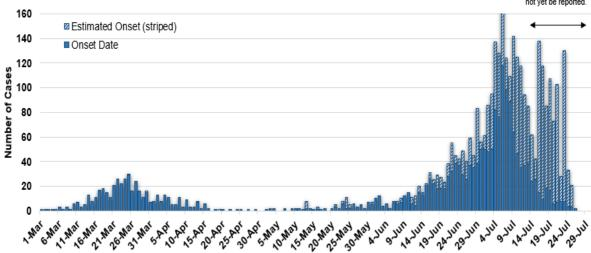
<sup>\*</sup> Tables and charts are updated by 10 am every morning.





### COVID-19 Cases in Montana by Date of Illness Onset, 2020 [N=3,814]

Illnesses that began during this time may not yet be reported.



Data current as of 7/30/2020

Illness Onset Date

County of Residence	Number of Cases	Number of Deaths	Community Transmission*
Beaverhead	33		
Big Horn	301	6	Yes
Blaine	7		
Broadwater	10		
Carbon	50		
Cascade	135	2	Yes
Choteau	3		
Custer	52	2	
Daniels	2		
Dawson	14		
Deer Lodge	20		
Fallon	2		
Fergus	6		
Flathead	220	2	Yes
Gallatin	833	2	Yes
Garfield	12		
Glacier	52	1	
Golden Valley	3		
Granite	6		
Hill	43		
Jefferson	21		
Judith Basin	3		
Lake	160	1	
Lewis and Clark	119	1	Yes

County of Residence	Number of Cases	Number of Deaths	Community Transmission*
Liberty	1		
Lincoln	60	2	
Madison	69	1	
McCone	1		
Meagher	4		
Missoula	234	1	Yes
Musselshell	2		
Park	47		
Pondera	9		
Powder River	1		
Powell	2		
Ravalli	64	1	Yes
Richland	45		
Roosevelt	17		
Rosebud	20	1	Yes
Sanders	9		
Sheridan	3		
Silver Bow	51		
Stillwater	18		
Sweet Grass	4	1	
Teton	15		
Toole	31	6	
Treasure	2		
Valley	11		
Wheatland	3		
Wibaux	1		
Yellowstone	983	25	Yes
Total	3814	55	

<sup>\*</sup> Community transmission - a community has identified cases who are unable to be linked with other known cases or travel. This status has been determined after consultation between state and local health departments.

<b>Hospitalization Status</b>	Number of Cases (percent of total)
Ever hospitalized	221 (6%)
Not Hospitalized	3589 (94%)
Under Investigation	4 (<1%)
Total	3814

Age Group	Number of Cases (percent of total)
0-9 years	148 (4%)
10-19	292 (8%)
20-29 years	1033 (27%)
30-39 years	620 (16%)
40-49 years	469 (12%)
50-59 years	456 (12%)
60-69 years	415 (11%)
70-79 years	231 (6%)
80-89	115 (3%)
90-99	35 (1%)
Total	3814
TA.T	number of Coses (nement

Number of Cases (percent of total)
1919 (50%)
1895 (50%)
3814

Race and Ethnicity	Number of Cases (percent of total)
White	2058 (54%)
American Indian, Alaska Native, Native Hawaiian, and Pacific Islander	449 (12%)
Asian	9 (<1%)
Black or African American	21 (<1%)
Other Race	32 (1%)
Undetermined/Under investigation	1245 (32%)
Total	3814
Among those with ethnicity specified:	
Hispanic/Latino	156 (6%)
Not Hispanic/Latino	23567 (94%)

Race and Ethnicity	Number of Cases (percent of total)
Total	2513

<b>Current Status of Cases</b>	Number of Cases (percent of total)
Hospitalized	65 (2%)
Deceased	55 (1%)
Recovering	1454 (38%)
Recovered and released from isolation	2240 (59%)
Total number of cases	3814

# Location (at time of testing) of individuals diagnosed but not residing or counted in Montana:

County	Number of Cases (percent of total)
Beaverhead	3 (2%)
Carbon	3 (2%)
Cascade	18 (10%)
Custer	3 (2%)
Dawson	1 (<1%)
Deer Lodge	1 (<1%)
Fallon	1 (<1%)
Fergus	2 (1%)
Flathead	38 (21%)
Gallatin	40 (21%)
Glacier	1 (<1%)
Granite	1 (<1%)
Lake	7 (4%)
Lewis and Clark	4 (2%)
Lincoln	3 (2%)
Madison	20 (11%)
Meagher	1 (<1%)
Missoula	5 (3%)
Park	6 (3%)
Powell	1 (<1%)
Ravalli	8 (4%)
Silver Bow	3 (2%)
Sweet Grass	1 (<1%)
Toole	2 (1%)

County	Number of Cases (percent of total)
Yellowstone	13 (6%)
Total	187

Cases reported in the tables above include 13 residents of other states who were tested, isolated and/or hospitalized in Montana during the early phases of the pandemic. As COVID-19 is now widespread across the United States, data no longer include out-of-state residents who test positive in Montana in order to align with Council of State and Territorial Epidemiologists guidelines that classify cases by the individual's usual state of residence. This is standard practice for all communicable diseases to ensure accurate case reporting for Montana and the US. Additional individuals were diagnosed in Montana but are not included due to residency and/or the transient nature of their visit to the state: data for these individuals are reflected in the table immediately above.



# Communicable Disease Epidemiology Staff Listing



To submit a question or comment to the Communicable Disease Epidemiology Program,

please click on the suggestion box to access our online form.



Other Program Areas



Healthcare Associated Infections (HAI)

Sexually Transmitted Diseases (HIV/STD)

Antimicrobial Resistance



The DPHHS CDEpi Section mission is to create, maintain, support, and strengthen routine surveillance and detection systems and epidemiological investigation processes, as well as to expand these systems and processes in response to incidents of public health significance.

### **Notice of Use of Protected Health Information**

#### Disclaimer

### **Contact Webmaster**

Language Assistance Available

Español | Deutsch | 繁體中文 | 日本語 | Tagalog | Français | Русский | 한국어 | 비원 | Norsk | Tiếng Việt | український | Pennsilfaanisch Deitsch | Italiano