Coronavirus Disease 2019 (COVID-19)

Analysis of COVID-19 Cases in Montana as of 07/24/2020

Archive of COVID-19 Montana Analyses

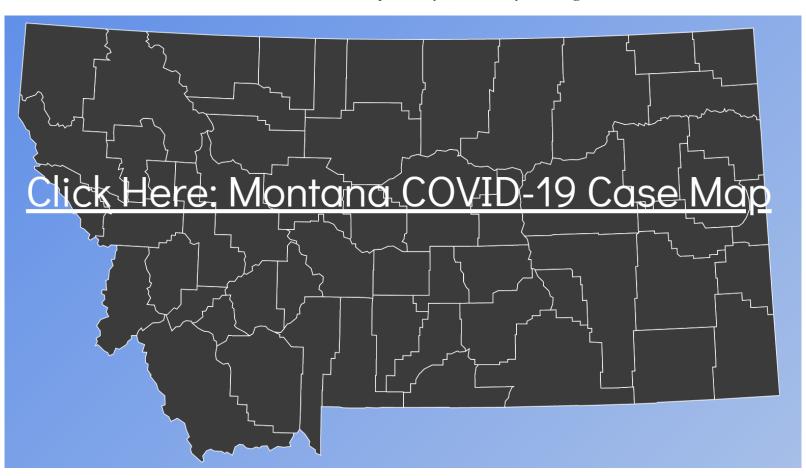


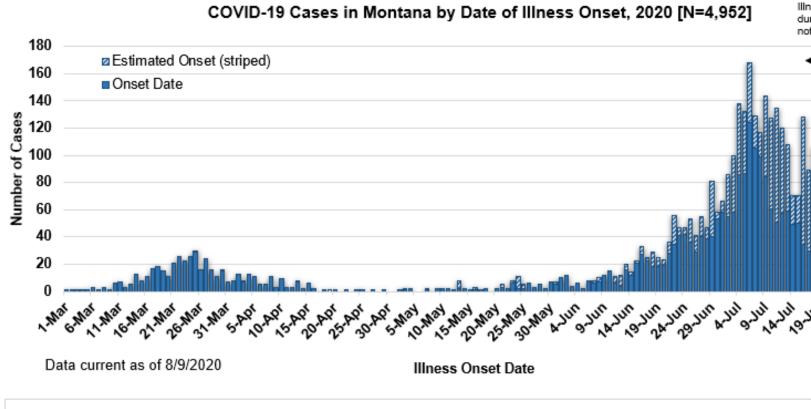
Demographic Information for Confirmed Cases

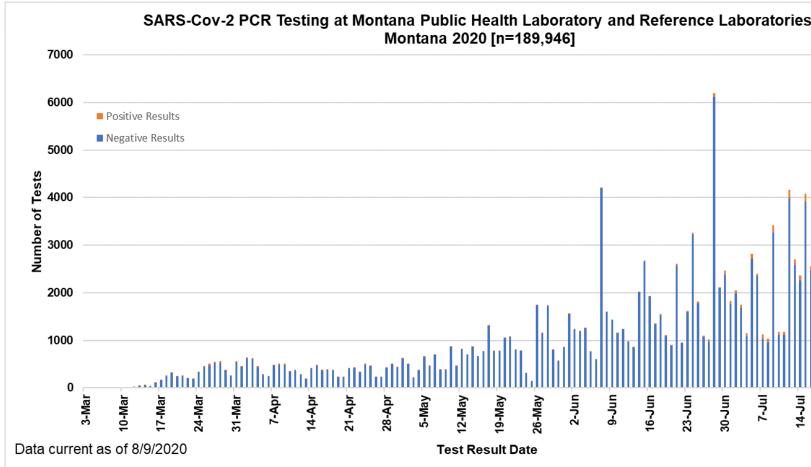
COVID-19 Cases in Montana Total Number of Cases - Number of Deaths

4952 75

* Tables and charts are updated by 10 am every morning.







County of Residence	Number of Cases	Number of Deaths	Community Transmission*
Beaverhead	64		Yes
Big Horn	428	13	Yes
Blaine	10		
Broadwater	12		
Carbon	69		

County of Residence	Number of Cases	Number of Deaths	Community Transmission*
Cascade	166	4	Yes
Choteau	10		
Custer	61	2	
Daniels	3	-	
Dawson	17		
Deer Lodge	25		
Fallon	2		
Fergus	13		
Flathead	330	2	Yes
Gallatin	939	2 3	Yes
	12	3	168
Garfield		1	
Glacier	74	1	
Golden Valley	3		
Granite	16	2	
Hill	42	2	
Jefferson	28		
Judith Basin	3		
Lake	180	1	
Lewis and Clark	158	1	Yes
Liberty	1		
Lincoln	77	2	
Madison	84	1	Yes
McCone	3		
Meagher	4		
Missoula	329	1	Yes
Musselshell	3		
Park	55		
Phillips	28		
Pondera	11		
Powder River	1		
Powell	2		
Prairie	1		
Ravalli	83	1	Yes
Richland	47	2	
Roosevelt	23	-	
Rosebud	34	1	Yes
Sanders	9	1	103
Sheridan	9 5		
Silver Bow	88		
Stillwater	26	1	
Sweet Grass	5	1	
	15	1	
Teton		6	
Transura	45 2	6	
Treasure			
Valley	15		
Wheatland	3		
Wibaux	3	2.0	***
Yellowstone	1285	30	Yes
Total	4952	75	

* Community transmission - a community has identified cases who are unable to be linked with other known cases or travel. This status has been determined after consultation between state and local health departments.

Hospitalization Status	Number of Cases (percent of total)
Ever hospitalized	272 (6%)
Not Hospitalized	4648 (94%)
Under Investigation	32 (<1%)
Total	4952

Age Group 0-9 years

Number of Cases (percent of total) 193 (4%)

Age Group Number of Cases (percent of total) 10-19 years 415 (8%) 20-29 years 1276 (26%) 822 (17%) 30-39 years 40-49 years 619 (12%) 50-59 years 616 (12%) 529 (11%) 60-69 years 70-79 years 298 (6%) 80-89 years 144 (3%) 90-99 years 40 (1%) Total 4952 Number of Cases (percent of total) Sex Female 2480 (50%)

Male

Total

Race and Ethnicity Number of Cases (percent of total) 2555 (52%) White American Indian, Alaska Native, Native Hawaiian, and Pacific Islander 560 (11%) 14 (<1%) 24 (<1%) Black or African American 40 (1%) Other Race 1759 (35%) Undetermined/Under investigation 4952 Among those with ethnicity specified: Hispanic/Latino 195 (6%) Not Hispanic/Latino 2873 (94%) **Total** 3068

24370072 (50%)

4952

Current Status of Cases

Hospitalized

Deceased

Recovering

Recovered and released from isolation

Total number of Cases

Number of Cases (percent of total)

83 (2%)

75 (1.5%)

1519 (30%)

3275 (67%)

4952

Location (at time of testing) of individuals diagnosed but not residing or counted in Montana:

Number of Cases (percent of total) County Beaverhead 3 (1%) 1 (<1%) Big Horn 3 (1%) Carbon 18 (9%) Cascade 4 (2%) Custer 1 (<1%) Dawson 1 (<1%) Deer Lodge Fallon 1 (<1%) 2 (1%) Fergus Flathead 46 (21%) 42 (20%) Gallatin Glacier 1 (<1%) Granite 1 (<1%) 10 (5%) Lake 5 (2%) Lewis and Clark 3 (1%) Lincoln Madison 23 (11%) Meagher 1 (<1%) 7 (3%) Missoula

County	Number of Cases (percent of total)
Park	8 (4%)
Powell	1 (<1%)
Ravalli	8 (4%)
Silver Bow	4 (2%)
Stillwater	1 (<1%)
Sweet Grass	1 (<1%)
Toole	2 (1%)
Yellowstone	14 (7%)
Total	213

Cases reported in the tables above include 13 residents of other states who were tested, isolated and/or hospitalized in Montana during the early phases of the pandemic. As COVID-19 is now widespread across the United States, data no longer include out-of-state residents who test positive in Montana in order to align with Council of State and Territorial Epidemiologists guidelines that classify cases by the individual's usual state of residence. This is standard practice for all communicable diseases to ensure accurate case reporting for Montana and the US. Additional individuals were diagnosed in Montana but are not included due to residency and/or the transient nature of their visit to the state: data for these individuals are reflected in the table immediately above.