Coronavirus Disease 2019 (COVID-19)

Analysis of COVID-19 Cases in Montana as of 8/7/2020

Archive of COVID-19 Montana Analyses

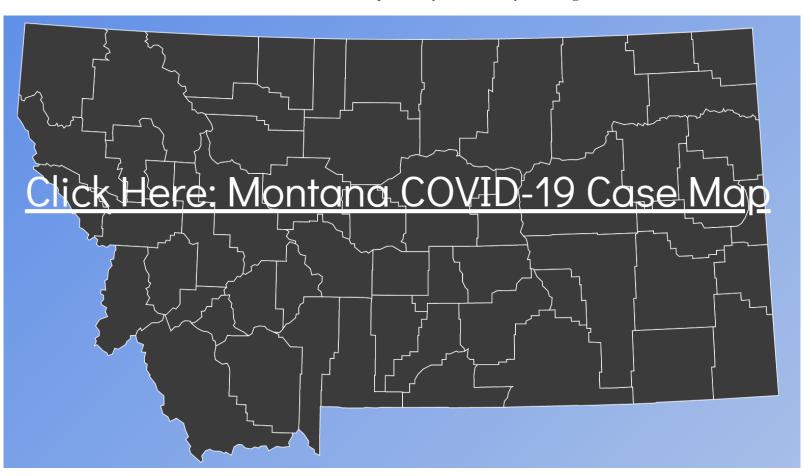


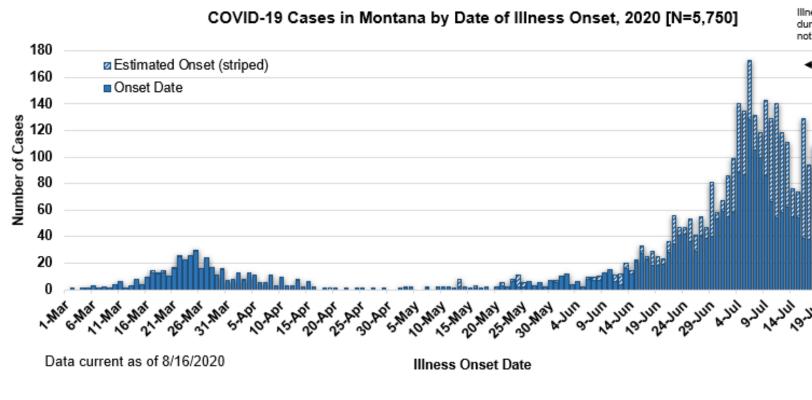
Demographic Information for Confirmed Cases

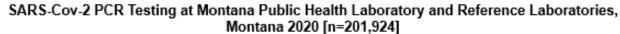
COVID-19 Cases in Montana Total Number of Cases - Number of Deaths

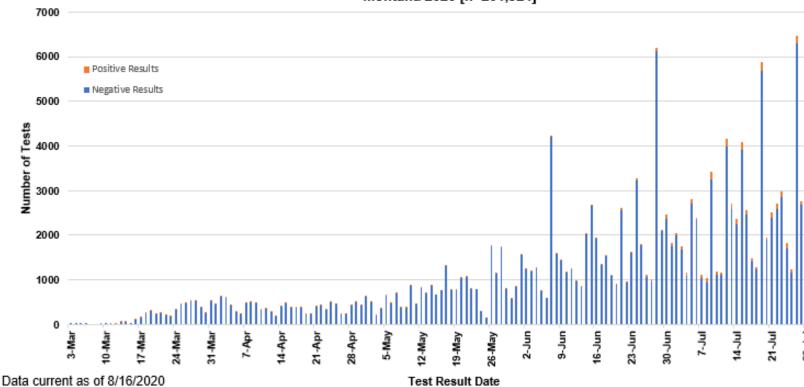
5750 82

* Tables and charts are updated by 10 am every morning.









County of Residence	Number of Cases	Number of Deaths	Community Transmission*
Beaverhead	68		Yes
Big Horn	519	14	Yes
Blaine	15		
Broadwater	14		
Carbon	75		
Cascade	182	4	Yes
Choteau	10		
Custer	61	2	

County of Residence	Number of Cases	Number of Deaths	Community Transmission*
Daniels	3		, and the second
Dawson	30		
Deer Lodge	30		
Fallon	2		
Fergus	23		
Flathead	392	3	Yes
Gallatin	991	3 3	Yes
Garfield	12	3	105
Glacier	88	1	Yes
Golden Valley	3	1	103
Granite	18		
Hill	48	2	
Jefferson	31	2	
Judith Basin	3		
Lake	187	1	
Lewis and Clark	178	1 2	Yes
		2	ies
Liberty	1 78	2	
Lincoln		2	V
Madison	85	1	Yes
McCone	5		
Meagher	4		
Mineral	2	2	**
Missoula	384	2	Yes
Musselshell	4		
Park	63		
Phillips	92		
Pondera	11		
Powder River	1		
Powell	2		
Prairie	1		
Ravalli	85	2 2	Yes
Richland	50	2	
Roosevelt	35		
Rosebud	78	1	Yes
Sanders	18		
Sheridan	5		
Silver Bow	105		Yes
Stillwater	31	1	
Sweet Grass	6	1	
Teton	15		
Toole	46	6	
Treasure	2		
Valley	30		
Wheatland	3		
Wibaux	3		
Yellowstone	1522	32	Yes
Total	5750	82	- 55
10111	2730	∪ 2	

* Community transmission - a community has identified cases who are unable to be linked with other known cases or travel. This status has been determined after consultation between state and local health departments.

er of Cases (percent of total)
5%)
(94%)
(6)
)

Age Group	Number of Cases (percent of total)
0-9 years	233 (4%)
10-19 years	509 (9%)
20-29 years	1471 (25%)

Age Group Number of Cases (percent of total) 30-39 years 973 (17%) 40-49 years 720 (12.5%) 50-59 years 723 (12.5%) 60-69 years 599 (10%) 70-79 years 328 (6%) 80-89 years 152 (3%) 90-99 years 42 (<1%) Total 5750 Sex Number of Cases (percent of total) Female 2887 (50%) 2863 (50%) Male

5750

Total

Race and Ethnicity Number of Cases (percent of total) White 3228 (56%) American Indian, Alaska Native, Native Hawaiian, and Pacific Islander 797 (14%) 20 (<1%) Asian Black or African American 35 (<1%) 54 (1%) Other Race Undetermined/Under investigation 1616 (28%) 5750 Among those with ethnicity specified: Hispanic/Latino 236 (6%) Not Hispanic/Latino 3760 (94%) Total 3996

Current Status of Cases

Hospitalized

Deceased

Recovering

Recovered and released from isolation

Total number of cases

Number of Cases (percent of total)

90 (1.5%)

82 (1.4%)

1433 (25%)

4145 (72%)

5750

Location (at time of testing) of individuals diagnosed but not residing or counted in Montana:

County Number of Cases (percent of total) Beaverhead 3 (1%) Big Horn 1 (<1%) 3 (1%) Carbon 20 (9%) Cascade 4 (2%) Custer Dawson 1 (<1%) 1 (<1%) Deer Lodge 1 (<1%) Fallon 2 (1%) Fergus Flathead 46 (21%) Gallatin 43 (20%) 1 (<1%) Glacier 1 (<1%) Granite 10 (5%) Lake Lewis and Clark 5 (2%) 3 (1%) Lincoln Madison 23 (11%) 1 (<1%) Meagher 7 (3%) Missoula Park 8 (4%) Powell 1 (<1%)

County	Number of Cases (percent of total)
Ravalli	8 (4%)
Silver Bow	4 (2%)
Stillwater	1 (<1%)
Sweet Grass	1 (<1%)
Toole	2 (1%)
Yellowstone	19 (9%)
Total	2.2.2.

Cases reported in the tables above include 13 residents of other states who were tested, isolated and/or hospitalized in Montana during the early phases of the pandemic. As COVID-19 is now widespread across the United States, data no longer include out-of-state residents who test positive in Montana in order to align with Council of State and Territorial Epidemiologists guidelines that classify cases by the individual's usual state of residence. This is standard practice for all communicable diseases to ensure accurate case reporting for Montana and the US. Additional individuals were diagnosed in Montana but are not included due to residency and/or the transient nature of their visit to the state: data for these individuals are reflected in the table immediately above.