## Coronavirus Disease 2019 (COVID-19)

## Analysis of COVID-19 Cases in Montana as of 8/7/2020

### Archive of COVID-19 Montana Analyses

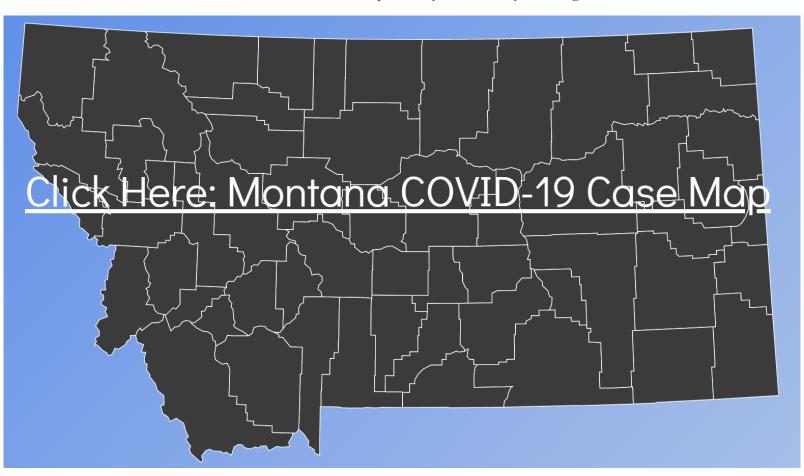


# Demographic Information for Confirmed Cases

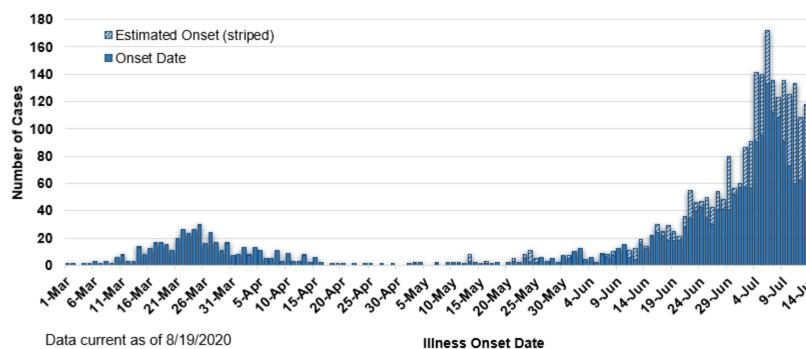
COVID-19 Cases in Montana Total Number of Cases - Number of Deaths

5956 84

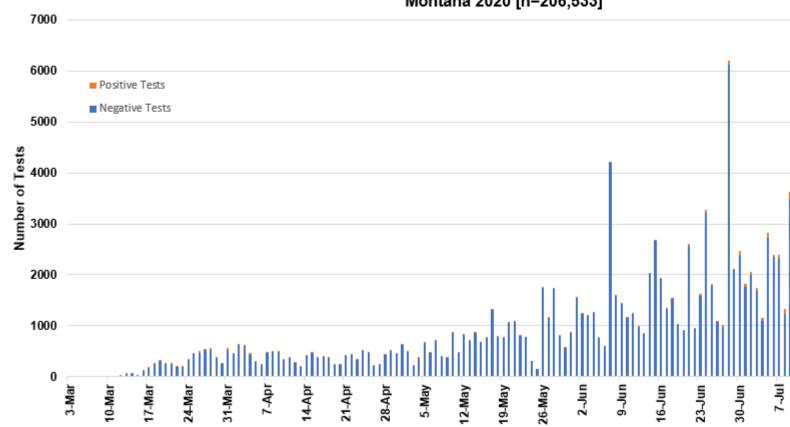
\* Tables and charts are updated by 10 am every morning.



#### COVID-19 Cases in Montana by Date of Illness Onset, 2020 [N=5,956]



## SARS-Cov-2 PCR Testing at Montana Public Health Laboratory and Reference Labo Montana 2020 [n=206,533]



Data current as of 8/19/2020

**Test Result Date** 

County of Residence Beaverhead Big Horn

Number of Cases 68 552

Number of Deaths

14

Community Transmission\* Yes Yes

County of Residence	Number of Cases	Number of Deaths	Community Transmission
Blaine	14		
Broadwater	14		
Carbon	80	_	
Cascade	185	5	Yes
Choteau	10	_	
Custer	62	2	
Daniels	3		
Dawson	30		
Deer Lodge	30		
Fallon	2		
Fergus	24		
Flathead	414	3 3	Yes
Gallatin	996	3	Yes
Garfield	12		
Glacier	92	1	Yes
Golden Valley	3		
Granite	18		
Hill	48	2	
Jefferson	32		
Judith Basin	3		
Lake	191	1	
Lewis and Clark	183	2	Yes
Liberty	1		
Lincoln	79	2	
Madison	89	1	Yes
McCone	5		
Meagher	4		
Mineral	2		
Missoula	390	2	Yes
Musselshell	4		
Park	64		
Phillips	96		
Pondera	12		
Powder River	1		
Powell	2		
Prairie	1		
Ravalli	89	2	Yes
Richland	50	2	
Roosevelt	30	2 2 1	
Rosebud	97	1	Yes
Sanders	20		
Sheridan	5		
Silver Bow	106		Yes
Stillwater	32	1	
Sweet Grass	7	1	
Teton	16		
Toole	47	6	
Treasure	2		
Valley	36		
Wheatland	3		
Wibaux	4		
Yellowstone	1595	32	Yes
Total	5956	84	
		=	

<sup>\*</sup> Community transmission - a community has identified cases who are unable to be linked with other known cases or travel. This status has been determined after consultation between state and local health departments.

Hospitalization Status
Ever hospitalized
Not Hospitalized
Not Hospitalized
Under Investigation
Total

Number of Cases (percent of total)
348 (6%)
5604 (94%)
4 (<1%)
5956

Age Group Number of Cases (percent of total) 0-9 years 238 (4%) 10-19 years 527 (9%) 20-29 years 1512 (25%) 1008 (17%) 30-39 years 40-49 years 751 (13%) 50-59 years 754 (13%) 60-69 years 625 (10%) 70-79 years 343 (6%) 154 (3%) 80-89 years 90-99 years 44 (1%) 5956 Total Number of Cases (percent of total) Sex Female 2995 (50%) 2961 (50%) Male **Total** 5956

Race and Ethnicity Number of Cases (percent of total) White 3516 (59%) American Indian, Alaska Native, Native Hawaiian, and Pacific Islander 922 (15%) 24 (<1%) Asian 39 (<1%) Black or African American 64 (1%) Other Race Undetermined/Under investigation 1360 (23%) Total 5956 Among those with ethnicity specified: Hispanic/Latino 257 (6%) Not Hispanic/Latino 4191 (94%) Total 4448

Current Status of Cases

Hospitalized

Deceased

Recovering

Recovered and released from isolation

Total number of Cases

Number of Cases (percent of total)

102 (1.7%)

84 (1.4%)

1413 (24%)

4357 (73%)

5956

#### Location (at time of testing) of individuals diagnosed but not residing or counted in Montana:

Number of Cases (percent of total) County Beaverhead 3 (1%) 1 (<1%) Big Horn 3 (1%) Carbon Cascade 20 (9%) 4 (2%) Custer Dawson 1 (<1%) 1 (<1%) Deer Lodge 1 (<1%) Fallon Fergus 2(1%)Flathead 46 (21%) 43 (20%) Gallatin Glacier 1 (<1%) 1 (<1%) Granite 10 (5%) Lake Lewis and Clark 5 (2%) 3 (1%) Lincoln

Number of Cases (percent of total)	
23 (11%)	
1 (<1%)	
7 (3%)	
8 (4%)	
1 (<1%)	
8 (4%)	
4 (2%)	
1 (<1%)	
3 (1%)	
2 (1%)	
20 (9%)	
224	

Cases reported in the tables above include 13 residents of other states who were tested, isolated and/or hospitalized in Montana during the early phases of the pandemic. As COVID-19 is now widespread across the United States, data no longer include out-of-state residents who test positive in Montana in order to align with Council of State and Territorial Epidemiologists guidelines that classify cases by the individual's usual state of residence. This is standard practice for all communicable diseases to ensure accurate case reporting for Montana and the US. Additional individuals were diagnosed in Montana but are not included due to residency and/or the transient nature of their visit to the state: data for these individuals are reflected in the table immediately above.