## Coronavirus Disease 2019 (COVID-19)

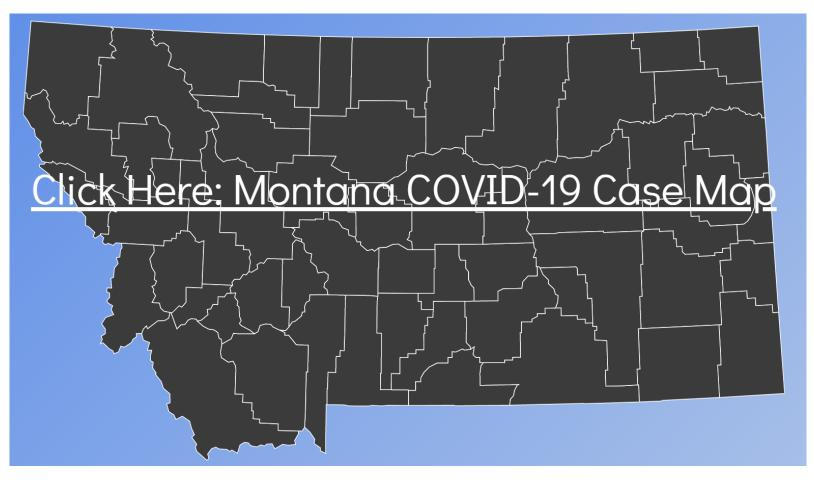
Analysis of COVID-19 Cases in Montana as of 8/7/2020

### Archive of COVID-19 Montana Analyses

### Demographic Information for Confirmed Cases

COVID-19 Cases in Montana	
Total Number of Cases	6429
- Number of Deaths	90

\* Tables and charts are updated by 10 am every morning.

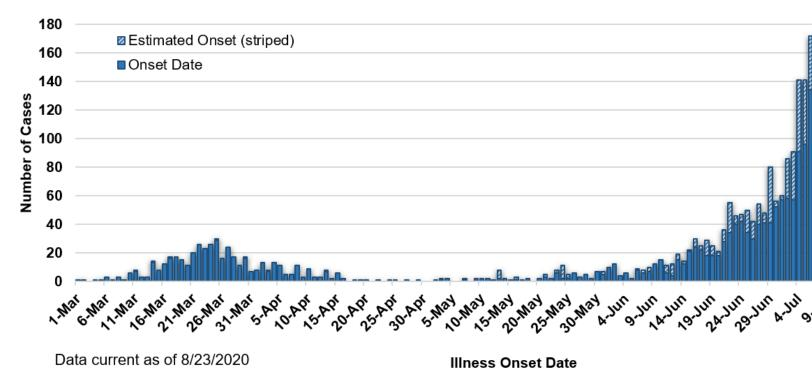


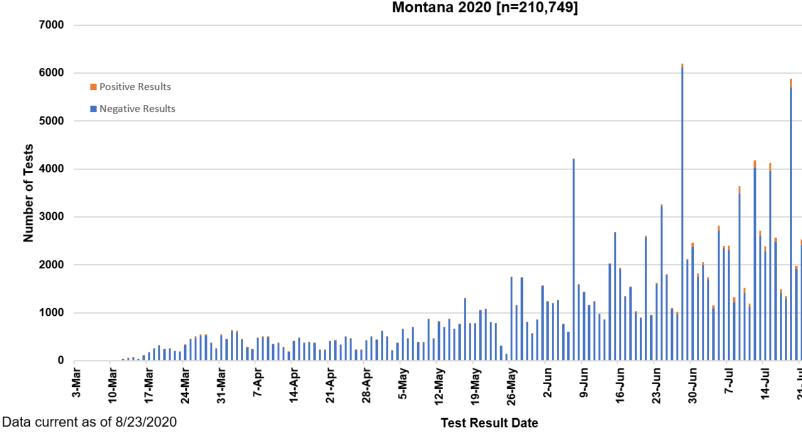
County of Residence	Number of Cases	Number of Deaths	Community Transmission*
Beaverhead	70		Yes
Big Horn	587	15	Yes
Blaine	15		
Broadwater	14		
Carbon	82		
Cascade	198	5	Yes
Choteau	10		
Custer	64	2	
Daniels	3		

County of Residence	Number of Cases	Number of Deaths	Community Transmission*
Dawson	31		2
Deer Lodge	32		
Fallon	2		
Fergus	24		
Flathead	479	3	Yes
Gallatin	1012	3 3	Yes
Garfield	12	5	105
Glacier	111	1	Yes
Golden Valley	3	1	105
	18		
Granite		2	
Hill	53	2	
Jefferson	34		
Judith Basin	3		
Lake	192	1	
Lewis and Clark	191	2	Yes
Liberty	1		
Lincoln	81	2 1	
Madison	91	1	Yes
McCone	5		
Meagher	4		
Mineral	2		
Missoula	404	3	Yes
Musselshell	6	5	105
Park	64		
Phillips	108		
Pondera	15		
Powder River	1		
Powell	3		
Prairie	1		X /
Ravalli	92	2 2 1	Yes
Richland	54	2	
Roosevelt	34	1	
Rosebud	134	2	Yes
Sanders	28		
Sheridan	5		
Silver Bow	110		Yes
Stillwater	33	1	
Sweet Grass	9	1	
Teton	17		
Toole	47	6	
Treasure	3	0	
Valley	37		
Wheatland	3		
Wibaux	5		
	, 1792	35	Vac
Yellowstone			Yes
Total	6429	90	

\* Community transmission - a community has identified cases who are unable to be linked with other known cases or travel. This status has been determined after consultation between state and local health departments.

#### COVID-19 Cases in Montana by Date of Illness Onset, 2020 [N=6,429]





SARS-Cov-2 PCR Testing at Montana Public Health Laboratory and Reference Laboratories Montana 2020 [n=210,749]

Hospitalization Status Ever hospitalized Not Hospitalized Total Number of Cases (percent of total) 379 (6%) 6050 (94%) 6429

Age Group 0-9 years 10-19 years 20-29 years 30-39 years 40-49 years 50-59 years 60-69 years 70-79 years 80-89 years 90-99 years 100+ years Total Sex	Number of Cases (percent of total) 264 (4%) 580 (9%) 1600 (25%) 1095 (17%) 828 (13%) 808 (13%) 680 (10%) 367 (6%) 160 (3%) 46 (1%) 1 (<1%) 6429 Number of Cases (percent of total)
Sex	Number of Cases (percent of total)
Female	3234 (50%)
Male	3195 (50%)
Total	6429

Race and Ethnicity	Number of Cases (percent of total)
White	3724 (58%)
American Indian, Alaska Native, Native Hawaiian, and Pacific Islander	1023 (16%)
Asian	26 (<1%)
Black or African American	40 (<1%)
Other Race	67 (1%)
Undetermined/Under investigation	1549 (23%)
Total	6429
Among those with ethnicity specified:	
Hispanic/Latino	269 (6%)
Not Hispanic/Latino	4480 (94%)
Total	4749

Current Status of Cases	Number of Cases (percent of total)
Hospitalized	111 (1.7%)
Deceased	90 (1.4%)
Recovering	1412 (22%)
Recovered and released from isolation	4816 (75%)
Total number of cases	6429

# Location (at time of testing) of individuals diagnosed but not residing or counted in Montana:

Number of Cases (percent of total) 3 (1%) 1 (<1%)
3(1%)
20 (9%)
4 (2%)
1 (<1%)
1 (<1%)
1 (<1%)
2 (1%)
46 (20%)
43 (19%)
1 (<1%)
1 (<1%)
10 (4%)
5 (2%)

County	Number of Cases (percent of total)
Lincoln	3 (1%)
Madison	23 (10%)
Meagher	1 (<1%)
Missoula	8 (4%)
Park	8 (4%)
Powell	1 (<1%)
Ravalli	8 (4%)
Silver Bow	4 (2%)
Stillwater	1 (<1%)
Sweet Grass	3 (1%)
Toole	2 (1%)
Yellowstone	20 (9%)
Total	226

Cases reported in the tables above include 13 residents of other states who were tested, isolated and/or hospitalized in Montana during the early phases of the pandemic. As COVID-19 is now widespread across the United States, data no longer include out-of-state residents who test positive in Montana in order to align with Council of State and Territorial Epidemiologists guidelines that classify cases by the individual's usual state of residence. This is standard practice for all communicable diseases to ensure accurate case reporting for Montana and the US. Additional individuals were diagnosed in Montana but are not included due to residency and/or the transient nature of their visit to the state: data for these individuals are reflected in the table immediately above.