

Sheila Hogan, Director

Children/Families			
Disabilities			
Seniors			
Health			

Home » Public Health & Safety » Communicable Disease Epidemiology » Diseases A to Z » Coronavirus » Demographics

Coronavirus Disease 2019 (COVID-19)

Analysis of COVID-19 Cases in Montana as of 8/21/2020

Archive of COVID-19 Montana Analyses

Demographic Information for Confirmed Cases

COVID-19 Cases in Montana	
Total Number of Cases	8164
- Number of Deaths	116

* Tables and charts are updated by 10 am every morning.

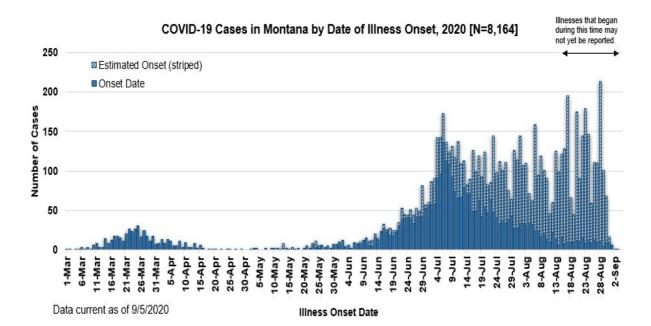
County of Residence	Number of Cases	Number of Deaths	Community Transmission*
Beaverhead	72	1	Yes
Big Horn	714	16	Yes
Blaine	15		
Broadwater	16		
Carbon	93		
Cascade	372	5	Yes
Chouteau	11		
Custer	69	2	
Daniels	3		
Dawson	50	1	
Deer Lodge	80		
Fallon	3		

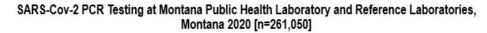
County of Residence	Number of Cases	Number of Deaths	Community Transmission*
Fergus	38		
Flathead	678	9	Yes
Gallatin	1105	3	Yes
Garfield	16		
Glacier	143	1	Yes
Golden Valley	3		
Granite	21		
Hill	98	2	
Jefferson	41		
Judith Basin	6		
Lake	222	1	
Lewis and Clark	207	3	Yes
Liberty	7		
Lincoln	92	2	
Madison	95	1	Yes
McCone	14		
Meagher	4		
Mineral	2		
Missoula	443	3	Yes
Musselshell	19		
Park	67		
Phillips	114		
Pondera	16		
Powder River	2		
Powell	10		
Prairie	1		
Ravalli	113	2	Yes
Richland	64	2	
Roosevelt	62	1	
Rosebud	338	5	Yes
Sanders	41		
Sheridan	5		
Silver Bow	127		Yes
Stillwater	40	2	
Sweet Grass	34	1	
Teton	18		
Toole	57	6	
Treasure	3		

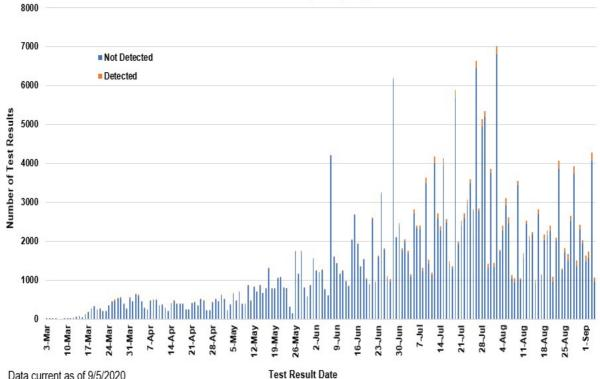
· · · ·		Community Transmission*
---------	--	----------------------------

Valley	51		
Wheatland	3		
Wibaux	8		
Yellowstone	2239	47	Yes
Total	8164	116	

* Community transmission - a community has identified cases who are unable to be linked with other known cases or travel. This status has been determined after consultation between state and local health departments.







Data current as of 9/5/2020

View your county's test positivity rate at the <u>Center for Medicare</u> <u>and Medicaid Services' (CMS) webpage.</u>

Hospitalization Status	Number of Cases (percent of total)
Ever hospitalized	477 (6%)
Not Hospitalized	7687 (94%)
Total	8164

Age Grouj		Number of Cases (percent of total)
0-9 years		338 (4%)
10-19 years		786 (10%)
20-29 years		1891 (23%)
30-39 years		1396 (17%)
40-49 years		1103 (14%)
50-59 years		1039 (13%)
60-69 years		853 (10%)
70-79 years		488 (6%)
80-89 years		216 (3%)
90-99 years		53 (<1%)
100+		1 (<1%)
Total		8164
Sex		umber of Cases (percent total)
Female	40	57 (50%)
Male	410	07 (50%)
Total	810	64

Race and Ethnicity	Number of Cases (percent of total)	
White	4112 (50%)	
American Indian, Alaska Native, Native Hawaiian, and Pacific Islander	1300 (16%)	

Race and Ethnicity	Number of Cases (percent of total)
Asian	28 (<1%)
Black or African American	44 (<1%)
Other Race	76 (1%)
Undetermined/Under investigation	2604 (32%)
Total	8164
Among those with ethnicity specified:	
Hispanic/Latino	293 (4%)
Not Hispanic/Latino	5093 (62%)
Undetermined/Under investigation	2778 (34%)
Total	8164

Current Status of Cases	Number of Cases (percent of total)
Hospitalized	151 (2%)
Deceased	116 (1%)
Recovering	1678 (21%)
Recovered and released from isolation	6219 (76%)
Total number of cases	8164

Summary of Long Term Care Facility (LTCF) and Assisted Living Facility (ALF) COVID-19 cases and deaths:

	LTCF	ALF
Number of facilities in Montana by type	73	211
Number of facilities that have reported COVID-19 cases* (%)	21 (28.8)	28 (13.3)
Number of facilities with ongoing COVID-19 cases** (%)	13 (7.8)	15 (17.7)
Number of COVID-19 cases ever associated with a facility (%)	131 (1.7)	207 (2.7)
Number of COVID-19 deaths ever associated with a facility (%)	8 (7.3)	27 (24.8)

Long term care residents are at high risk for infection, serious illness, and death from COVID-19. Data in the above table will be updated weekly. * Cases in a staff member or resident. **Ongoing cases include any identified within the last 7 days.

Location (at time of testing) of individuals diagnosed but not residing or counted in Montana:

County	Number of Cases (percent of total)
Beaverhead	3 (1%)
Big Horn	1 (<1%)

County	Number of Cases (percent of total)
Carbon	3 (1%)
Cascade	20 (9%)
Custer	4 (2%)
Dawson	2 (1%)
Deer Lodge	1 (<1%)
Fallon	1 (<1%)
Fergus	2 (1%)
Flathead	46 (19%)
Gallatin	47 (20%)
Glacier	1 (<1%)
Granite	1 (<1%)
Lake	10 (4%)
Lewis and Clark	5 (2%)
Lincoln	3 (1%)
Madison	25 (11%)
Meagher	1 (<1%)
Missoula	13 (5%)
Park	8 (3%)
Powell	1 (<1%)
Ravalli	8 (3%)
Silver Bow	5 (2%)
Stillwater	2 (1%)
Sweet Grass	3 (1%)
Toole	2 (1%)
Yellowstone	20 (9%)
Total	238

Cases reported in the tables above include **13** residents of other states who were tested, isolated and/or hospitalized in Montana during the early phases of the pandemic. As COVID-19 is now widespread across the United States, data no longer include out-of-state residents who test positive in Montana in order to align with Council of State and Territorial Epidemiologists guidelines that classify cases by the individual's usual state of residence. This is standard practice for all communicable diseases to ensure accurate case reporting for Montana and the US. Additional individuals were diagnosed in Montana but are not included due to residency and/or the transient nature of their visit to the state: data for these individuals are reflected in the table immediately above.





Communicable Disease Epidemiology Staff Listing

To submit a question or comment to the Communicable Disease Epidemiology Program,

please click on the suggestion box to access our online form.

Diseases A-Z
Disease Reporting
Data and Reports
Contact Us
Contact Us
Other Program Areas
Tuberculosis (TB)
Healthcare Associated Infections (HAI)
Sexually Transmitted Diseases (HIV/STD)
Antimicrobial Resistance

Follow DPHHS

The DPHHS CDEpi Section mission is to create, maintain, support, and strengthen routine surveillance and detection systems and epidemiological investigation processes, as well as to expand these systems and processes in response to incidents of public health significance.

Nondiscrimination Notice/Policy Notice of Use of Protected Health Information Disclaimer Contact Webmaster Language Assistance Available Español | Deutsch | 繁體中文 | 日本語 | Tagalog | Français | Русский | 한국어 | 비오, 비 이rsk | Tiếng Việt | український | Pennsilfaanisch Deitsch | Italiano