Coronavirus Disease 2019 (COVID-19)

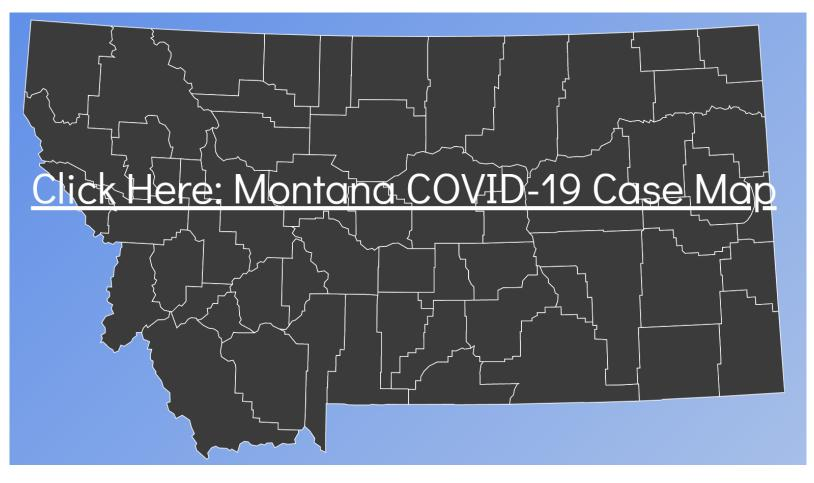
Analysis of COVID-19 Cases in Montana as of 9/4/2020

Archive of COVID-19 Montana Analyses

Demographic Information for Confirmed Cases

COVID-19 Cases in Montana	
Total Number of Cases	9246
- Number of Deaths	140

* Tables and charts are updated by 10 am every morning.

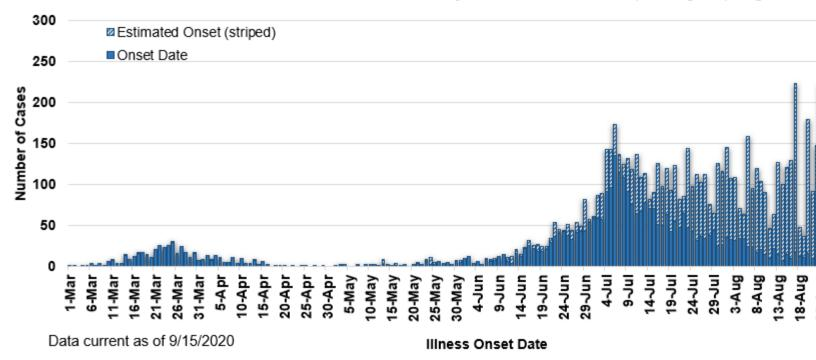


County of Residence Beaverhead Big Horn Blaine Broadwater	Number of Cases 75 791 15 17	Number of Deaths 1 21	Community Transmission* Yes Yes
Carbon Cascade	102 463	5	Yes
Chouteau Custer	15 81	2	
Daniels	3	-	

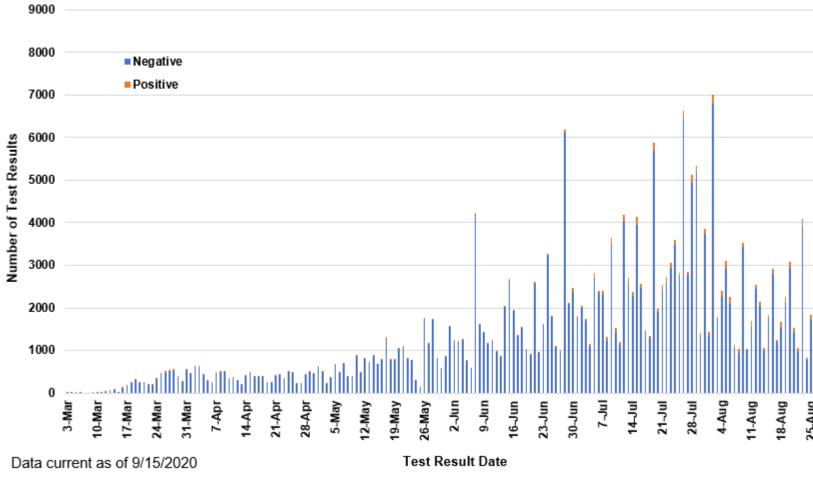
County of Residence	Number of Cases	Number of Deaths	Community Transmission*
Dawson	60	1	2
Deer Lodge	87		
Fallon	4		
Fergus	53	1	
Flathead	736	13	Yes
Gallatin	1160	3	Yes
Garfield	16	5	105
Glacier	168	1	Yes
Golden Valley	3	1	105
Granite	22		
		2	
Hill	117	3	
Jefferson	47		
Judith Basin	6		
Lake	243	1	
Lewis and Clark	211	3	Yes
Liberty	15		
Lincoln	105	3	
Madison	97	1	Yes
McCone	19		
Meagher	10	1	
Mineral	2		
Missoula	502	3	Yes
Musselshell	28	3 1	
Park	80	-	
Phillips	116		
Pondera	18		
Powder River	2		
Powell	10		
Prairie	10		
		2	Vag
Ravalli	117	2 2 1	Yes
Richland	70	2	
Roosevelt	87	1	* 7
Rosebud	466	7	Yes
Sanders	42	1	
Sheridan	7		
Silver Bow	182		Yes
Stillwater	49	2	
Sweet Grass	37	1	
Teton	20		
Toole	64	6	
Treasure	3	-	
Valley	52		
Wheatland	6		
Wibaux	8		
Yellowstone	2536	54	Yes
			105
Total	9246	140	

* Community transmission - a community has identified cases who are unable to be linked with other known cases or travel. This status has been determined after consultation between state and local health departments.

COVID-19 Cases in Montana by Date of Illness Onset, 2020 [N=9,246]







View your county's test positivity rate at the Center for Medicare and Medicaid Services' (CMS) webpage.

Hospitalization Status Ever hospitalized Not Hospitalized Total	Number of Cases (pero 539 (6%) 8707 (94%) 9246	cent of total)
Age Group 0-9 years 10-19 years 20-29 years 30-39 years 40-49 years 50-59 years 60-69 years 70-79 years 80-89 years 90-99 years 100+ Total Sex Female Male Total	Number of Cases (percent of 373 (4%) 932 (10%) 2096 (23%) 1582(17%) 1243 (13%) 1157 (13%) 9967 (10%) 569 (6%) 259 (3%) 65 (<1%) 3 (<1%) 9246 Number of Cases (percent of 7 4608 (50%) 4638 (50%) 9246	
Race and Ethnicity White American Indian, Alaska Native, Asian Black or African American Other Race Undetermined/Under investigatio	Native Hawaiian, and Pacific Islander	Number of Cases (percent of total) 4882 (53%) 1549 (17%) 33 (<1%) 58 (<1%) 93 (1%) 2600 (28%)

Undetermined/Under investigation	2600 (28%)
Total	9246
Among those with ethnicity specified:	
Hispanic/Latino	348 (3%)
Not Hispanic/Latino	6056 (65%)
Undetermined/Under investigation	2842 (31%)
Total	9246

Current Status of Cases	Number of Cases (percent of total)
Hospitalized	109 (1.2%)
Deceased	140 (1.5%)
Recovering	1847 (20%)
Recovered and released from isolation	7150 (77%)
Total number of cases	9246

Summary of Long Term Care Facility (LTCF) and Assisted Living Facility (ALF) COVID-19 cases and deaths:

	LTCF	ALF
Number of facilities in Montana by type	73	211
Number of facilities that have reported COVID-19 cases* (%)	28 (38.4)	31 (14.7)
Number of facilities with ongoing COVID-19 cases** (%)	12 (16.4)	12 (5.7)
Number of COVID-19 cases ever associated with a facility (%)	168 (1.9)	219 (2.5)
Number of COVID-19 deaths ever associated with a facility (%)	8 (6.5)	30 (24.4)

Long term care residents are at high risk for infection, serious illness, and death from COVID-19. Data in the above table will be updated weekly. * Cases in a staff member or resident. **Ongoing cases include any identified within the last 7 days.

Location (at time of testing) of individuals diagnosed but not residing or counted in Montana:

County	Number of Cases (percent of total)
Beaverhead	3 (1%)
Big Horn	1 (<1%)
Carbon	3 (1%)
Cascade	20 (9%)
Custer	4 (2%)
Dawson	2 (1%)
Deer Lodge	1 (<1%)
Fallon	1 (<1%)
Fergus	2 (1%)
Flathead	46 (19%)
Gallatin	48 (20%)
Glacier	1 (<1%)
Granite	1 (<1%)
Lake	10 (4%)
Lewis and Clark	5 (2%)
Lincoln	3 (1%)
Madison	25 (11%)
Meagher	1 (<1%)
Missoula	14 (5%)
Park	10 (3%)
Powell	1 (<1%)
Ravalli	8 (3%)
Silver Bow	5 (2%)
Stillwater	2 (1%)
Sweet Grass	3 (1%)
Toole	2 (1%)
Yellowstone	20 (9%)
Total	242

Cases reported in the tables above include 13 residents of other states who were tested, isolated and/or hospitalized in Montana during the early phases of the pandemic. As COVID-19 is now widespread across the United States, data no longer include out-of-state residents who test positive in Montana in order to align with Council of State and Territorial Epidemiologists guidelines that classify cases by the individual's usual state of residence. This is standard practice for all communicable diseases to ensure accurate case reporting for Montana and the US. Additional individuals were diagnosed in Montana but are not included due to residency and/or the transient nature of their visit to the state: data for these individuals are reflected in the table immediately above.