Coronavirus Disease 2019 (COVID-19)

Analysis of COVID-19 Cases in Montana as of 9/18/2020

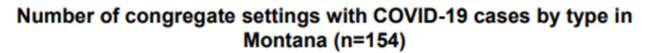
Archive of COVID-19 Montana Analyses

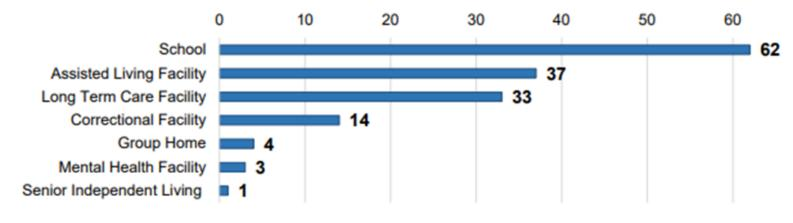
Demographic Information for Confirmed Cases

COVID-19 Cases in Montana	
Total Number of Cases	12,107
- Number of Deaths	173

* Tables and charts are updated by 10 am every morning.







Additional information on COVID-19 in Montana Long Term Care and Assisted Living Facilities

Additional information on COVID-19 in Montana schools

County of ResidenceNumber of CasesNumber of DeathsCommunity Transmission*Beaverhead851YesBig Horn90022YesBlaine21YesBroadwater17YesCarbon116YesCarter4Yes
Big Horn90022YesBlaine21YesBroadwater17Carbon116
Blaine21Broadwater17Carbon116
Broadwater 17 Carbon 116
Carbon 116
Cascade 677 5 Yes
Chouteau 29
Custer 116 2
Daniels 5
Dawson 78 1
Deer Lodge 116
Fallon 5
Fergus 63 1
Flathead 1034 17 Yes
Gallatin 1353 4 Yes
Garfield 17
Glacier 279 1 Yes
Golden Valley 5
Granite 22
Hill 152 3
Jefferson 77
Judith Basin 7
Lake 276 1
Lewis and Clark 275 3 Yes
Liberty 19
Lincoln 117 3
Madison 102 1 Yes
McCone 19
Meagher 25 2
Mineral 2
Missoula7393YesMusselshell351
Park 98

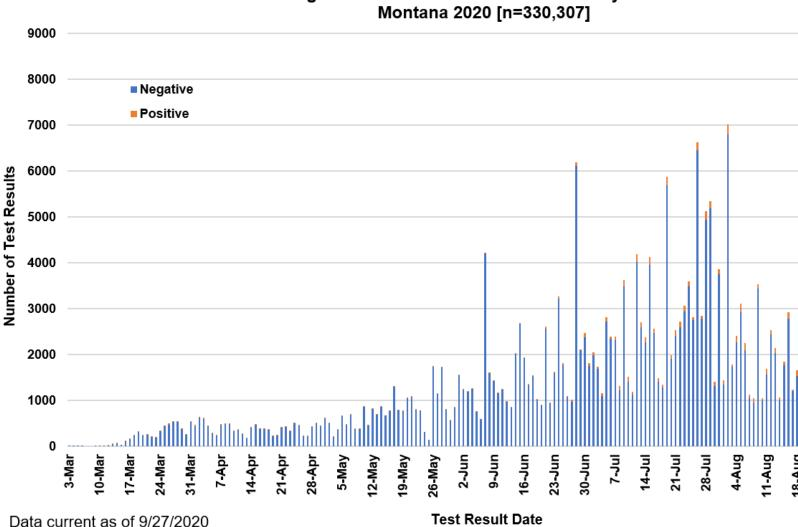
	ounty of Residence illips	Number of Cases 121	Number of Deaths	Community Transmission*
	ndera	29		
	wder River	9		
	well	12		
	airie	2		
	ivalli	140	2	Yes
	chland	79	2 2	165
	osevelt	354	4	
	bsebud	635	4 19	Yes
	nders	46	1	105
			1	
				Vaa
			2	Yes
			<u>/</u>	
			1	
			6	
			1	
				Yes
Tc	tal	12,107	173	
Sh Si St Sv Te Tc Tr Va W W Ye	eridan ver Bow Illwater veet Grass ton ole easure Illey heatland ibaux Illowstone tal	13 255 69 43 21 76 3 83 17 9 3,206 12,107	2 1 6 1 64 173	Yes

* Community transmission - a community has identified cases who are unable to be linked with other known cases or travel. This status has been determined after consultation between state and local health departments.

300 Estimated Onset (striped) Onset Date 250 Number of Cases 200 150 100 50 0 31-Mar 5-Apr 10-Apr 15-Apr 20-Apr 25-Apr 30-Apr 5-May 15-May 20-May 4-Jul 9-Jul 14-Jul 19-Jul 24-Jul 29-Jul 3-Aug 25-May 30-May 4-Jun 8-Aug 3-Aug 26-Mar 4-Jun 9-Jun 9-Jun 4-Jun 29-Jun 1-Mar l6-Mar 21-Mar 6-Mar 1-Mar Data current as of 9/27/2020

COVID-19 Cases in Montana by Date of Illness Onset, 2020 [N=12,107]

Illness Onset Date



SARS-Cov-2 PCR Testing at Montana Public Health Laboratory and Reference Labor

View your county's test positivity rate at the Center for Medicare and Medicaid Services' (CMS) webpage.

Hospitalization Status Ever hospitalized Not Hospitalized Total

Age Group 0-9 years 10-19 years 20-29 years 30-39 years 40-49 years 50-59 years 60-69 years 70-79 years 80-89 years 90-99 years 100 +Total

Number of Cases (percent of total) 687 (6%) 11,420 (94%) 12,107

Number of Cases (percent of total) 522 (4%) 1,365 (11%) 2,760 (23%) 2,048 (17%) 1,574 (13%) 1,476 (12%) 1,245 (10%) 707 (6%) 331 (3%) 76 (<1%) 3 (<1%) 12,107

Sex Female Male Total Number of Cases (percent of total) 6,124 (50.5%) 5,983 (49.4%) 12,107

Race and Ethnicity	Number of Cases (percent of total)
White	5,747 (47%)
American Indian, Alaska Native, Native Hawaiian, and Pacific Islander	2,048 (17%)
Asian	39 (<1%)
Black or African American	73 (<1%)
Other Race	109 (1%)
Undetermined/Under investigation	4,090 (34%)
Total	12,107
Among those with ethnicity specified:	
Hispanic/Latino	377 (3%)
Not Hispanic/Latino	7,145 (59%)
Undetermined/Under investigation	4,585 (38%)
Total	12,107
	*

Current Status of Cases Hospitalized	Number of Cases (percent of total) 148 (1.2%)
Deceased	173 (1.4%)
Recovering Recovered and released from isolation	3,007 (25%) 8,779 (73%)
Total number of cases	12,107

Location (at time of testing) of individuals diagnosed but not residing or counted in Montana:

County Beaverhead Big Horn Carbon Cascade Custer Dawson Deer Lodge Fallon Fergus Flathead Gallatin Glacier Granite Lake Lewis and Clark Lincoln Madison Meagher Missoula Park Powell Ravalli Silver Bow Stillwater Sweet Grass	Number of Cases (percent of total) 3 (1%) 1 (<1%) 20 (9%) 4 (2%) 3 (1%) 1 (<1%) 1 (<1%) 2 (1%) 46 (19%) 46 (19%) 49 (20%) 1 (<1%) 1 (<1%) 1 (<1%) 3 (1%) 27 (11%) 1 (<1%) 1 (<1%) 1 (<1%) 1 (<1%) 3 (1%) 2 (2%) 3 (1%) 3 (1%)
Sweet Grass	3 (1%)
Toole Yellowstone	2 (1%) 20 (9%)

County Total Number of Cases (percent of total) 247

Cases reported in the tables above include 13 residents of other states who were tested, isolated and/or hospitalized in Montana during the early phases of the pandemic. As COVID-19 is now widespread across the United States, data no longer include out-of-state residents who test positive in Montana in order to align with Council of State and Territorial Epidemiologists guidelines that classify cases by the individual's usual state of residence. This is standard practice for all communicable diseases to ensure accurate case reporting for Montana and the US. Additional individuals were diagnosed in Montana but are not included due to residency and/or the transient nature of their visit to the state: data for these individuals are reflected in the table immediately above.