

Sheila Hogan, Director

Children/Families		
Disabilities		
Seniors		
Health		

Home » Public Health & Safety » Communicable Disease Epidemiology » Diseases A to Z » Coronavirus » Demographics

Coronavirus Disease 2019 (COVID-19)

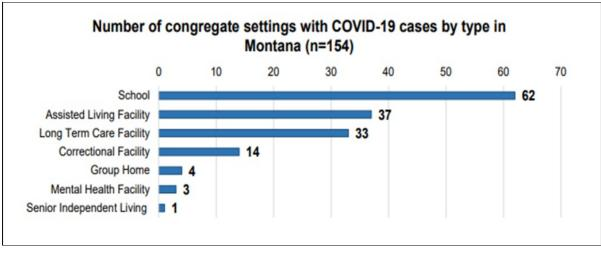
Analysis of COVID-19 Cases in Montana as of 9/18/2020

Archive of COVID-19 Montana Analyses

Demographic Information for Confirmed Cases

COVID-19 Cases in Montana	
Total Number of Cases	12,413
- Number of Deaths	174

* Tables and charts are updated by 10 am every morning.



Additional information on COVID-19 in Montana Long Term Care and Assisted Living Facilities

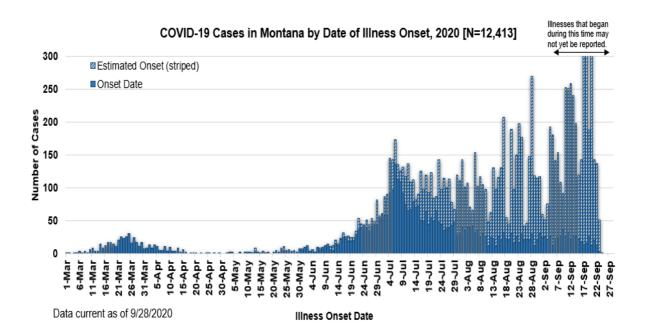
Additional information on COVID-19 in Montana schools

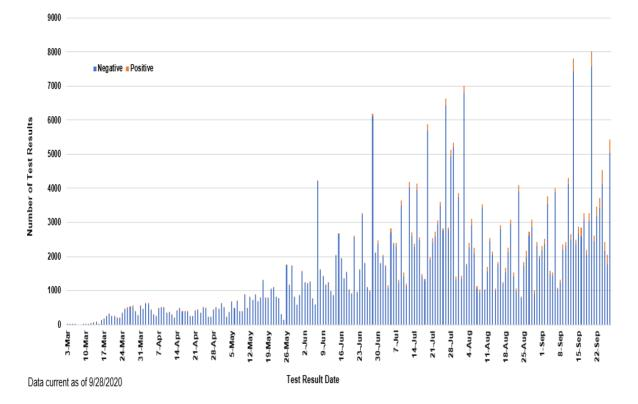
County of	Number of	Number of	Community
Residence	Cases	Deaths	Transmission*

County of Residence	Number of Cases	Number of Deaths	Community Transmission*
Beaverhead	85	1	Yes
Big Horn	912	23	Yes
Blaine	25		
Broadwater	17		
Carbon	118		
Carter	4		
Cascade	700	5	Yes
Chouteau	29		
Custer	116	2	
Daniels	5		
Dawson	78	1	
Deer Lodge	116		
Fallon	5		
Fergus	64	1	
Flathead	1062	17	Yes
Gallatin	1369	4	Yes
Garfield	17		
Glacier	315	1	Yes
Golden Valley	5		
Granite	22		
Hill	173	3	
Jefferson	82		
Judith Basin	7		
Lake	277	1	
Lewis and Clark	275	3	Yes
Liberty	19		
Lincoln	120	3	
Madison	104	1	Yes
McCone	23		
Meagher	25	2	
Mineral	4		
Missoula	739	3	Yes
Musselshell	36	1	
Park	100		
Phillips	122		
Pondera	37		
Powder River	10		
Powell	12		

County of Residence	Number of Cases	Number of Deaths	Community Transmission*
Prairie	4		
Ravalli	141	2	Yes
Richland	83	2	
Roosevelt	383	4	
Rosebud	641	19	Yes
Sanders	46	1	
Sheridan	14		
Silver Bow	264		Yes
Stillwater	72	2	
Sweet Grass	45	1	
Teton	24		
Toole	107	6	
Treasure	3		
Valley	86		
Wheatland	18	1	
Wibaux	9		
Yellowstone	3,244	64	Yes
Total	12,413	174	

* Community transmission - a community has identified cases who are unable to be linked with other known cases or travel. This status has been determined after consultation between state and local health departments.





SARS-Cov-2 PCR Testing at Montana Public Health Laboratory and Reference Laboratories, Montana 2020 [n=337,196]

View your county's test positivity rate at the <u>Center for Medicare</u> <u>and Medicaid Services' (CMS) webpage.</u>

Hospitalization Status	Number of Cases (percent of total)
Ever hospitalized	698 (6%)
Not Hospitalized	11,715 (94%)
Total	12,413

Age Group	Number of Cases (percent of total)
0-9 years	534 (4%)
10-19 years	1,400 (11%)
20-29 years	2,815 (23%)
30-39 years	2,087 (17%)
40-49 years	1,618 (13%)
50-59 years	1,527 (12%)
60-69 years	1,270 (10%)

Age Group	Number of Cases (percent of total)
70-79 years	733 (6%)
80-89 years	347 (3%)
90-99 years	79 (<1%)
100+	3 (<1%)
Total	12,413

Sex	Number of Cases (percent of total)	
Female	6,272 (50.5%)	
Male	6,141 (49.5%)	
Total	12,413	

Race and Ethnicity	Number of Cases (percent of total)
White	5,834 (47%)
American Indian, Alaska Native, Native Hawaiian, and Pacific Islander	2,057 (17%)
Asian	40 (<1%)
Black or African American	73 (<1%)
Other Race	115 (1%)
Undetermined/Under investigation	4,294 (35%)
Total	12,413
Among those with ethnicity specified:	
Hispanic/Latino	380 (3%)
Not Hispanic/Latino	7,232 (59%)
Undetermined/Under investigation	4,801 (38%)
Total	12,413

Current Status of Cases	Number of Cases (percent of total)
Hospitalized	158 (1.2%)
Deceased	174 (1.4%)
Recovering	3,242 (25%)

Current Status of Cases	Number of Cases (percent of total)
Recovered and released from isolation	8,839 (73%)
Total number of cases	12,413

Location (at time of testing) of individuals diagnosed but not residing or counted in
Montana:

County	Number of Cases (percent of total)
Beaverhead	3 (1%)
Big Horn	1 (<1%)
Carbon	3 (1%)
Cascade	20 (9%)
Custer	4 (2%)
Dawson	3 (1%)
Deer Lodge	1 (<1%)
Fallon	1 (<1%)
Fergus	2 (1%)
Flathead	46 (19%)
Gallatin	49 (20%)
Glacier	1 (<1%)
Granite	1 (<1%)
Lake	10 (4%)
Lewis and Clark	6 (2%)
Lincoln	3 (1%)
Madison	27 (11%)
Meagher	1 (<1%)
Missoula	14 (5%)
Park	10 (3%)
Powell	1 (<1%)
Ravalli	8 (3%)
Silver Bow	5 (2%)
Stillwater	2 (1%)
Sweet Grass	3 (1%)
Toole	2 (1%)
Yellowstone	20 (9%)
Total	247

Cases reported in the tables above include **13** residents of other states who were tested, isolated and/or hospitalized in Montana during the early phases of the pandemic. As COVID-19 is now widespread across the United States, data no longer include out-of-state residents who test positive in Montana in order to align with Council of State and Territorial Epidemiologists guidelines that classify cases by the individual's usual state of residence. This is standard practice for all communicable diseases to ensure accurate case reporting for Montana and the US. Additional individuals were diagnosed in Montana but are not included due to residency and/or the transient nature of their visit to the state: data for these individuals are reflected in the table immediately above.



Communicable Disease Epidemiology Staff Listing

To submit a question or comment to the Communicable Disease Epidemiology Program, please click on the suggestion box to access our online form. Diseases A-Z Disease Reporting Data and Reports Contact Us Other Program Areas

Tuberculosis (TB)

Healthcare Associated Infections (HAI)

Sexually Transmitted Diseases (HIV/STD)

Antimicrobial Resistance

Follow DPHHS

The DPHHS CDEpi Section mission is to create, maintain, support, and strengthen routine surveillance and detection systems and epidemiological investigation processes, as well as to expand these systems and processes in response to incidents of public health significance.

Nondiscrimination Notice/Policy
Notice of Use of Protected Health Information
Disclaimer
Contact Webmaster
Language Assistance Available
Español Deutsch 繁體中文 日本語 Tagalog Français Русский 한국어 العربية ไทย Norsk Tiếng Việt український Pennsilfaanisch Deitsch Italiano
Tieng việt ykpainebknii Tennsmaanisch Densen Itanano