Coronavirus Disease 2019 (COVID-19)

Analysis of COVID-19 Cases in Montana as of 9/18/2020

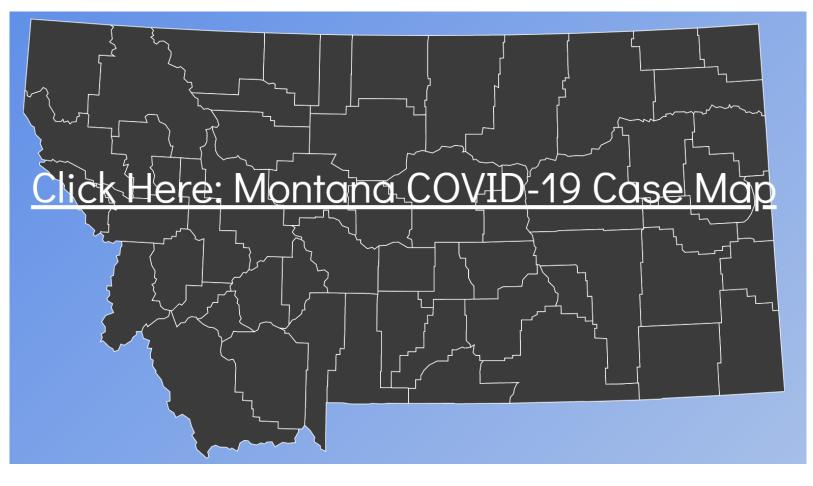
Archive of COVID-19 Montana Analyses

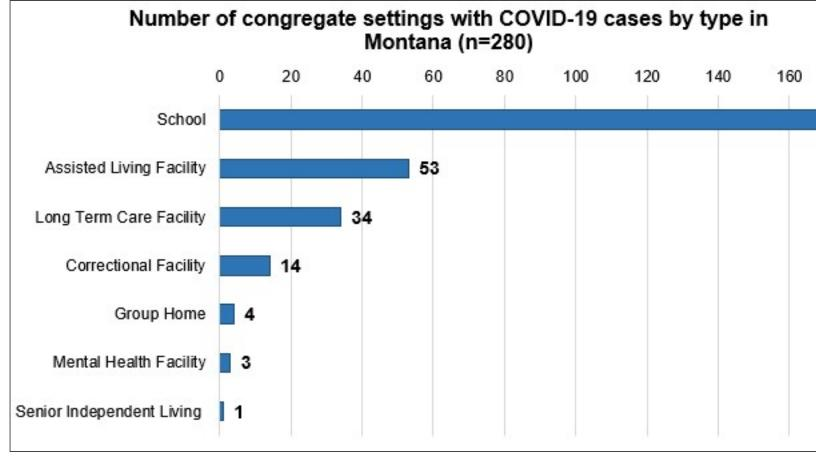
Demographic Information for Confirmed Cases

| COVID-19 Cases in Montana |
|---------------------------|
| Total Number of Cases |
| - Number of Deaths |

14,356 186

* Tables and charts are updated by 10 am every morning.





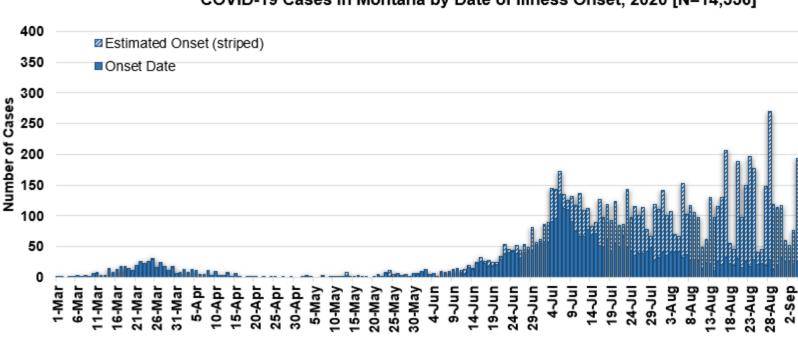
Additional information on COVID-19 in Montana Long Term Care and Assisted Living Facilities

Additional information on COVID-19 in Montana schools

| County of Residence Beaverhead Big Horn | Number of Cases 131 958 75 | Number of Deaths 1 23 | Community Transmission* Yes Yes |
|---|-------------------------------------|-----------------------------|---------------------------------------|
| Blaine Broadwater | 75 18 | | |
| Carbon | 129 | | |
| Carter | 9 | | |
| Cascade | 860 | 6 | Yes |
| Chouteau | 36 | | |
| Custer | 121 | 2 | |
| Daniels | 6 | | |
| Dawson | 86 | 1 | |
| Deer Lodge | 152 | | |
| Fallon | 17 | 1 | |
| Fergus | 70 | 1 | ×7 |
| Flathead | 1,313 | 19 | Yes |
| Gallatin | 1,546 | 4 | Yes |
| Garfield | 18 | 1 | X 7 |
| Glacier | 438 | 1 | Yes |
| Golden Valley | 5 | | |
| Granite | 28 | 2 | |
| Hill | 209 | 3 | |
| Jefferson | 89 8 | | |
| Judith Basin | | 1 | |
| Lake | 292 | 1 3 | Vac |
| Lewis and Clark | 362 | 3 | Yes |

| County of Residence | Number of Cases | Number of Deaths | Community Transmission* |
|---------------------|-----------------|------------------|-------------------------|
| Liberty | 20 | | 2 |
| Lincoln | 138 | 3 | |
| Madison | 116 | 1 | Yes |
| McCone | 27 | | |
| Meagher | 34 | 2 | Yes |
| Mineral | 6 | | |
| Missoula | 884 | 3 | Yes |
| Musselshell | 37 | 1 | |
| Park | 113 | | |
| Phillips | 123 | | |
| Pondera | 63 | | |
| Powder River | 25 | | |
| Powell | 12 | | |
| Prairie | 14 | | |
| Ravalli | 164 | 2 | Yes |
| Richland | 137 | 2 2 7 | |
| Roosevelt | 417 | | |
| Rosebud | 668 | 19 | Yes |
| Sanders | 56 | 1 | |
| Sheridan | 19 | | |
| Silver Bow | 290 | | Yes |
| Stillwater | 90 | 2 2 | |
| Sweet Grass | 51 | 2 | |
| Teton | 37 | | |
| Toole | 123 | 6 | |
| Treasure | 3 | | |
| Valley | 107 | 1 | |
| Wheatland | 21 | 1 | |
| Wibaux | 18 | | |
| Yellowstone | 3,567 | 68 | Yes |
| Total | 14,356 | 186 | |
| | | | |

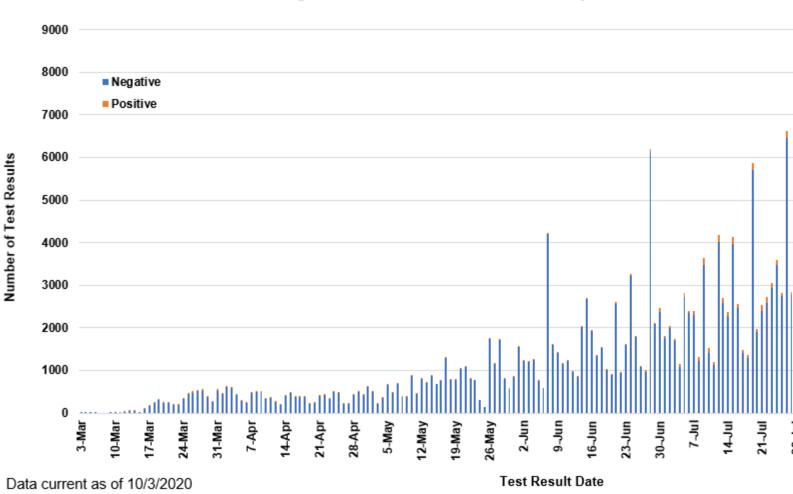
* Community transmission - a community has identified cases who are unable to be linked with other known cases or travel. This status has been determined after consultation between state and local health departments.



COVID-19 Cases in Montana by Date of Illness Onset, 2020 [N=14,356]

Data current as of 10/3/2020

Illness Onset Date



SARS-Cov-2 PCR Testing at Montana Public Health Laboratory and Reference Laboratorie

View your county's test positivity rate at the Center for Medicare and Medicaid Services' (CMS) webpage.

Hospitalization Status Ever hospitalized Not Hospitalized Total

Age Group 0-9 years 10-19 years 20-29 years 30-39 years 40-49 years 50-59 years 60-69 years 70-79 years 80-89 years 90-99 years 100+ Total Number of Cases (percent of total) 741 (5%) 13,615 (95%) 14,356

Number of Cases (percent of total) 628 (4%) 1,626 (11%) 3,215 (22%) 2,403 (17%) 1,870 (13%) 1,787 (12%) 1,474 (10%) 851 (6%) 398 (3%) 100 (<1%) 4 (<1%) 14,356

| Sex | Number of Cases (percent of total) |
|--------|------------------------------------|
| Female | 7,295 (51%) |
| Male | 7,061 (49%) |
| Total | 14,356 |

| Race and Ethnicity | Number of Cases (percent of total) |
|---|------------------------------------|
| White | 6,566 (46%) |
| American Indian, Alaska Native, Native Hawaiian, and Pacific Islander | 2,290 (16%) |
| Asian | 44 (<1%) |
| Black or African American | 75 (<1%) |
| Other Race | 154 (1%) |
| Undetermined/Under investigation | 5,961 (36%) |
| Total | 14,356 |
| Among those with ethnicity specified: | |
| Hispanic/Latino | 407 (2%) |
| Not Hispanic/Latino | 7,988 (56%) |
| Undetermined/Under investigation | 5,719 (42%) |
| Total | 14,356 |
| | |

| Current Status of Cases | Number of Cases (percent of total) |
|---------------------------------------|------------------------------------|
| Hospitalized | 189 (1.3%) |
| Deceased | 186 (1.3%) |
| Recovering | 4,387 (30%) |
| Recovered and released from isolation | 9,598 (67%) |
| Total number of cases | 14,356 |

Location (at time of testing) of individuals diagnosed but not residing or counted in Montana:

| County Beaverhead Big Horn Carbon Cascade Custer Dawson Deer Lodge Fallon Fergus Flathead Gallatin Glacier Granite Lake Lewis and Clark Lincoln Madison Meagher Missoula Park Powell Ravalli Silver Bow Stillwater Sweet Grass Toole Yellowstone | Number of Cases (percent of total) 3 (1%) 1 (<1%) 20 (9%) 4 (2%) 3 (1%) 1 (<1%) 1 (<1%) 1 (<1%) 46 (19%) 49 (20%) 1 (<1%) 1 (<1%) 1 (<1%) 1 (<1%) 27 (11%) 1 (<1%) 1 (<1%) 1 (<1%) 1 (<1%) 3 (1%) 27 (1%) 1 (<1%) 1 (<1%) 2 (1%) 3 (1%) 2 (1%) 3 (|
|---|---|
| Total | 250 |
| | |
| Ravalli Silver Bow Stillwater Sweet Grass Toole Yellowstone | 8 (3%) 5 (2%) 2 (1%) 3 (1%) 2 (1%) 20 (9%) |

Cases reported in the tables above include 13 residents of other states who were tested, isolated and/or hospitalized in Montana during the early phases of the pandemic. As COVID-19 is now widespread across the United States, data no longer include out-of-state residents who test positive in Montana in order to align with Council of State and Territorial Epidemiologists guidelines that classify cases by the individual's usual state of residence. This is standard practice for all communicable diseases to ensure accurate case reporting for Montana and the US. Additional individuals were diagnosed in Montana but are not included due to residency and/or the transient nature of their visit to the state: data for these individuals are reflected in the table immediately above.