## Coronavirus Disease 2019 (COVID-19)

## Current Montana COVID-19 Epi Profile

### Archive of Montana COVID-19 Epi Profiles



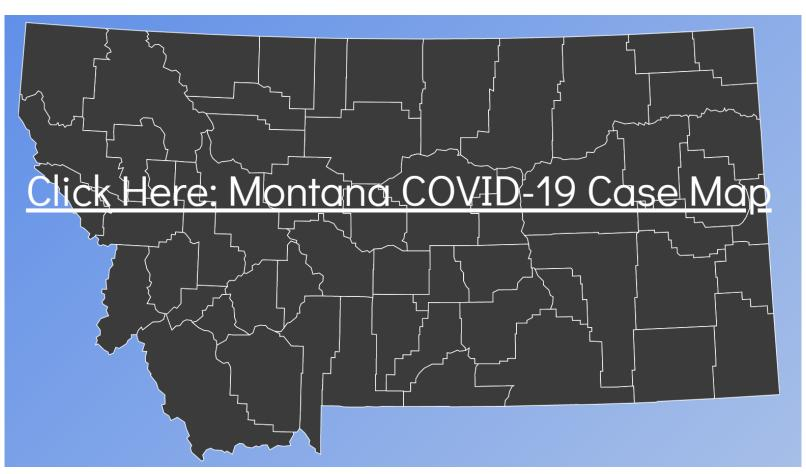
Demographic Information for Confirmed Cases

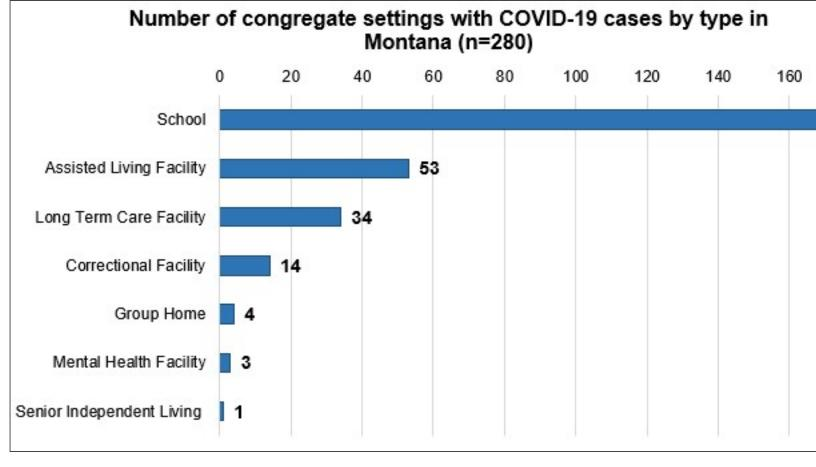
Data for the following tables are updated daily

COVID-19 Cases in Montana Total Number of Cases - Number of Deaths

14,635 187

<sup>\*</sup> Tables and charts are updated by 10 am every morning.





Additional information on COVID-19 in Montana Long Term Care and Assisted Living Facilities

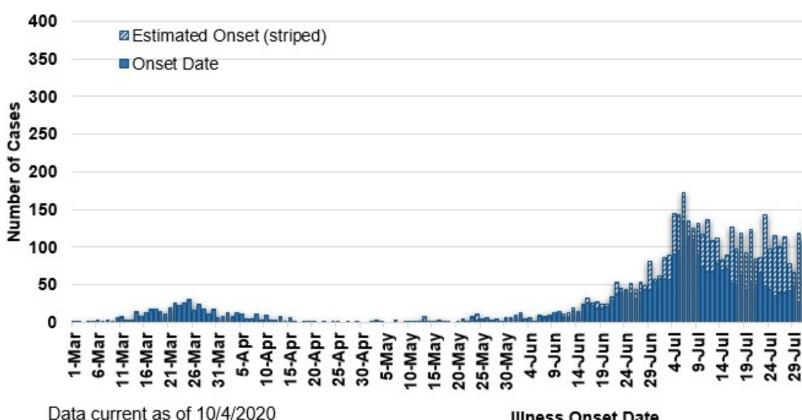
#### Additional information on COVID-19 in Montana schools

County of Residence Beaverhead Big Horn Blaine Broadwater Carbon	Number of Cases 131 958 74 18 131	Number of Deaths 1 23	Community Transmission* Yes Yes
Carter	9		
Cascade	879	6	Yes
Chouteau	36		
Custer	122	2	
Daniels	6	4	
Dawson	87	1	
Deer Lodge	174		
Fallon	16 71	1	
Fergus Flathead	1,385	19	Yes
Gallatin	1,579	4	Yes
Garfield	18	4	163
Glacier	441	1	Yes
Golden Valley	5	•	105
Granite	30		
Hill	226	3	
Jefferson	93		
Judith Basin	9		
Lake	292	1	
Lewis and Clark	366	3	Yes

County of Residence	Number of Cases	Number of Deaths	Community Transmission*
Liberty	20		•
Lincoln	149	3	
Madison	117	1	Yes
McCone	27		
Meagher	34	2	Yes
Mineral	6		
Missoula	884	3	Yes
Musselshell	37	1	
Park	113		
Phillips	123		
Pondera	65		
Powder River	25		
Powell	15		
Prairie	14		
Ravalli	174	2	Yes
Richland	135	2 2 7	
Roosevelt	414	7	
Rosebud	676	19	Yes
Sanders	56	1	
Sheridan	19		
Silver Bow	291		Yes
Stillwater	90	2 2	
Sweet Grass	51	2	
Teton	40		
Toole	140	6	
Treasure	3		
Valley	110	1	
Wheatland	21	1	
Wibaux	19		
Yellowstone	3,611	69	Yes
Total	14,635	187	

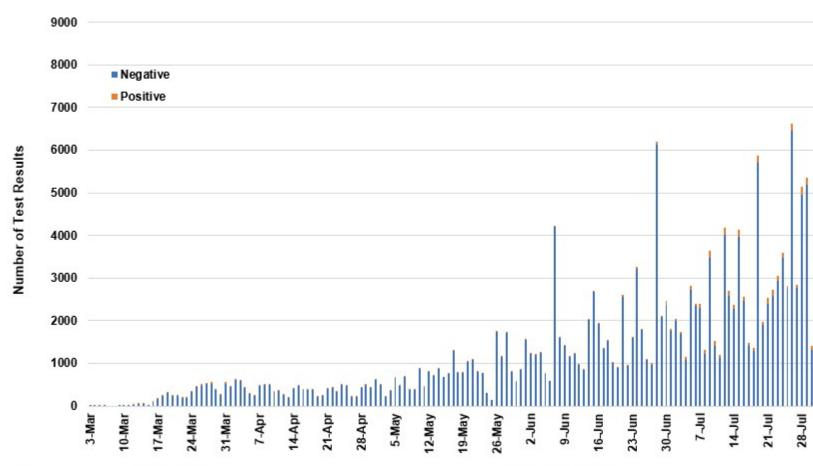
<sup>\*</sup> Community transmission - a community has identified cases who are unable to be linked with other known cases or travel. This status has been determined after consultation between state and local health departments.

# COVID-19 Cases in Montana by Date of Illness Onset, 202



Illness Onset Date

## SARS-Cov-2 PCR Testing at Montana Public Health Laboratory and Reference Laboratories



Hospitalization Status

Ever hospitalized

Number of Cases (percent of total)
744 (5%)

Not Hospitalized 13,891 (95%) Total 14,635

Age Group Number of Cases (percent of total) 0-9 years 638 (4%) 10-19 years 1,649 (11%) 20-29 years 3,275 (22%) 2,443 (17%) 30-39 years 1,916 (13%) 40-49 years 1,825 (12%) 50-59 years 60-69 years 1,505 (10%) 70-79 years 876 (6%) 80-89 years 402 (3%) 90-99 years 102 (<1%) 100 +4 (<1%) **Total** 14,635

Sex Number of Cases (percent of total)

 Female
 7,416 (51%)

 Male
 7,219 (49%)

 Total
 14,635

**Total** 

Race and Ethnicity Number of Cases (percent of total) White 6,702 (46%) American Indian, Alaska Native, Native Hawaiian, and Pacific Islander 2,298 (16%) 45 (<1%) Black or African American 79 (<1%) 177 (1%) Other Race Undetermined/Under investigation 5,334 (36%) **Total** 14,635 **Ethnicity:** 409 (3%) Hispanic/Latino Not Hispanic/Latino 8,122 (55%) Undetermined/Under investigation 6,104 (42%)

14,635

Current Status of Cases Number of Cases (percent of total)

Hospitalized 191 (1.3%)
Deceased 187 (1.3%)
Recovering 4,660 (32%)
Recovered and released from isolation 9,597 (66%)
Total number of cases 14,635

County	Number of Cases (percent of total)
Beaverhead	3 (1%)
Big Horn	1 (<1%)
Carbon	3 (1%)
Cascade	20 (9%)
Custer	4 (2%)
Dawson	3 (1%)
Deer Lodge	1 (<1%)
Fallon	1 (<1%)
Fergus	2 (1%)
Flathead	46 (19%)
Gallatin	49 (20%)
Glacier	1 (<1%)
Granite	1 (<1%)
Lake	10 (4%)
Lewis and Clark	6 (2%)
Lincoln	3 (1%)
Madison	27 (11%)
Meagher	1 (<1%)
Missoula	17 (7%)
Park	10 (3%)
Powell	1 (<1%)
Ravalli	8 (3%)
Silver Bow	5 (2%)
Stillwater	2 (1%)
Sweet Grass	3 (1%)
Toole	2 (1%)
Yellowstone	20 (9%)
Total	250

Cases reported in the tables above include 13 residents of other states who were tested, isolated and/or hospitalized in Montana during the early phases of the pandemic. As COVID-19 is now widespread across the United States, data no longer include out-of-state residents who test positive in Montana in order to align with Council of State and Territorial Epidemiologists guidelines that classify cases by the individual's usual state of residence. This is standard practice for all communicable diseases to ensure accurate case reporting for Montana and the US. Additional individuals were diagnosed in Montana but are not included due to residency and/or the transient nature of their visit to the state: data for these individuals are reflected in the table immediately above.