Coronavirus Disease 2019 (COVID-19)

Current Montana COVID-19 Epi Profile

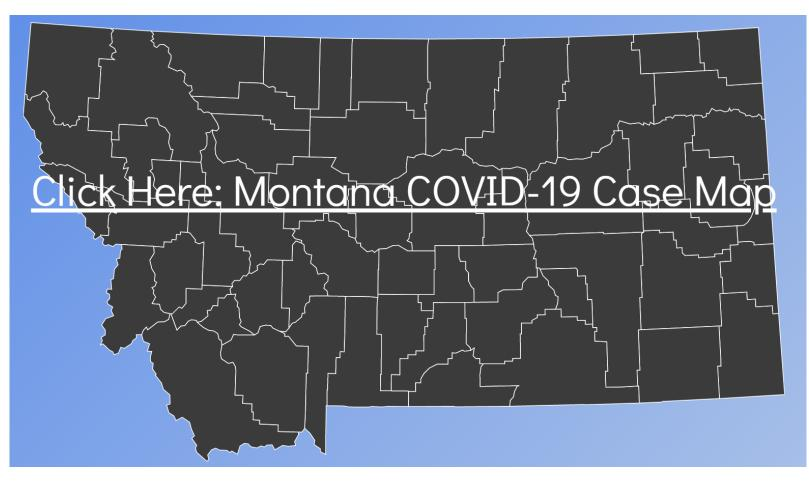
Archive of Montana COVID-19 Epi Profiles

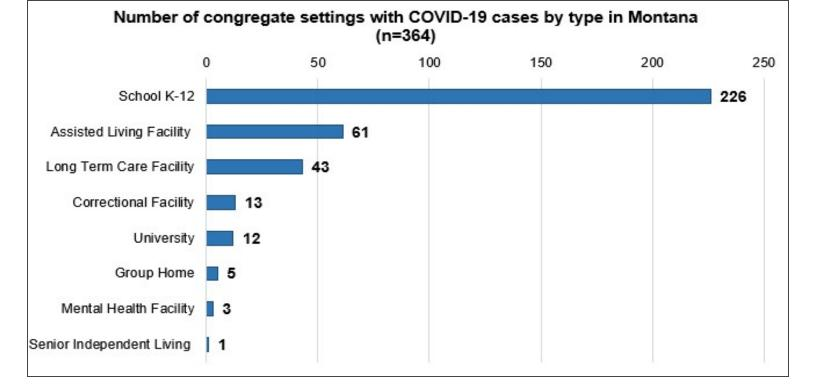
Demographic Information for Confirmed Cases

Data for the following tables are updated daily

COVID-19 Cases in Montana	
Total Number of Cases	18,117
- Number of Deaths	209

* Tables and charts are updated by 10 am every morning.





Additional information on COVID-19 in Montana Long Term Care and Assisted Living Facilities

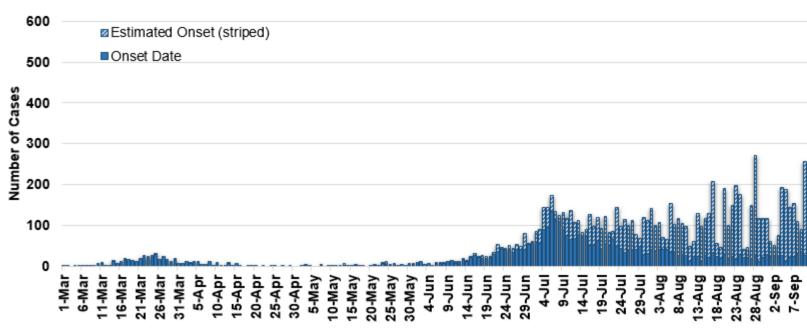
Additional information on COVID-19 in Montana schools

Additional information on hospital occupancy and capacity in Montana

County of Residence Beaverhead Big Horn Blaine Broadwater Carbon Carter	Number of Cases 192 1,024 112 22 157 8	Number of Deaths 1 27	Community Transmission* Yes Yes
Cascade	1,038	6	Yes
Chouteau	47	·	
Custer	140	2	Yes
Daniels	11		
Dawson	116	2	
Deer Lodge	238		
Fallon	24		
Fergus	113	1	
Flathead	1,909	23	Yes
Gallatin	1,868	4	Yes
Garfield	18		
Glacier	618	1	Yes
Golden Valley	5		
Granite	32	_	
Hill	333	5	
Jefferson	102		
Judith Basin	9		
Lake	334	1	
Lewis and Clark	445	3	Yes
Liberty	25		
Lincoln	181	3	Yes

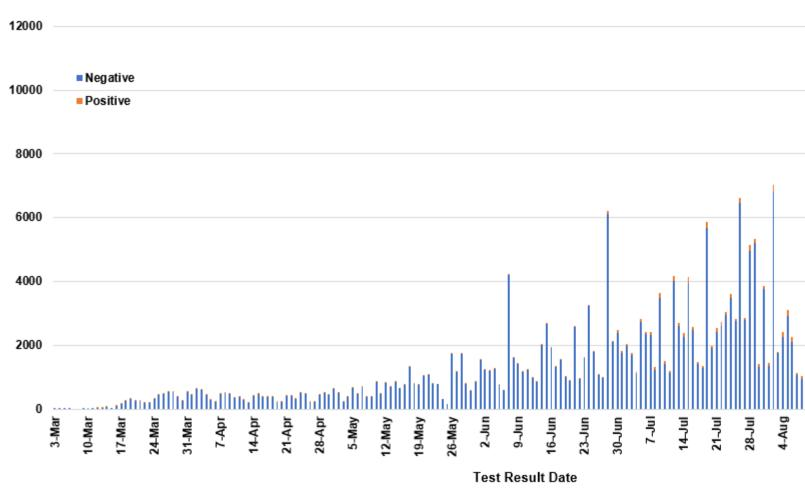
County of Residence	Number of Cases	Number of Deaths	Community Transmission*
Madison	123	1	Yes
McCone	31		
Meagher	40	2	Yes
Mineral	9		
Missoula	1,321	5 1	Yes
Musselshell	39	1	
Park	142		
Petroleum	2		
Phillips	129		
Pondera	111	1	
Powder River	34		
Powell	19		
Prairie	26		
Ravalli	228	2	Yes
Richland	144	2 2	
Roosevelt	619	10	
Rosebud	698	19	Yes
Sanders	74	1	
Sheridan	29		
Silver Bow	346		Yes
Stillwater	116	3	
Sweet Grass	54	3 2	
Teton	53		
Toole	176	6	
Treasure	9		
Valley	151	1	
Wheatland	34	1	
Wibaux	30		
Yellowstone	4,208	73	Yes
Total	18,117	206	
	,		

* Community transmission - a community has identified cases who are unable to be linked with other known cases or travel. This status has been determined after consultation between state and local health departments.



COVID-19 Cases in Montana by Date of Illness Onset, 2020 [N=18,117]

Illness Onset Date



SARS-Cov-2 PCR Testing at Montana Public Health Laboratory and Reference Laboratories, Mo

View your county's test positivity rate at the Center for Medicare and Medicaid Services' (CMS) webpage.

Hospitalization Status Ever hospitalized Not Hospitalized Total

Age Group 0-9 years 10-19 years 20-29 years 30-39 years 40-49 years 50-59 years 60-69 years 70-79 years 80-89 years 90-99 years 100+ Total Number of Cases (percent of total) 885 (5%) 17,232 (95%) 18,117

Number of Cases (percent of total) 776 (4%) 2,080 (11%) 3,939 (22%) 2,979 (17%) 2,353 (13%) 2,294 (13%) 1,900 (10%) 1,126 (6%) 516 (3%) 144 (<1%) 10 (<1%) 18,117

Sex	Number of Cases (percent of total)
Female	9,283 (51%)
Male	8,834 (49%)
Total	18,117

Race and Ethnicity	Number of Cases (percent of total)
White	7,957 (45%)
American Indian, Alaska Native, Native Hawaiian, and Pacific Islander	2,718 (15%)
Asian	50 (<1%)
Black or African American	85 (<1%)
Other Race	307 (1%)
Undetermined/Under investigation	7,060 (38%)
Total	18,117
Ethnicity:	
Hispanic/Latino	465 (3%)
Not Hispanic/Latino	9,455 (52%)
Undetermined/Under investigation	8,197 (45%)
Total	18,117
	-

Current Status of Cases Hospitalized	Number of Cases (percent of total) 280 (1.5%)
Deceased	209 (1.2%)
Recovering	6,267 (35%)
Recovered and released from isolation	11,361 (63%)
Total number of cases	18,117

Location (at time of testing) of individuals diagnosed but not residing or counted in Montana:

County Beaverhead Big Horn Carbon Cascade Custer Dawson Deer Lodge Fallon Fergus Flathead Gallatin Glacier Granite Lake Lewis and Clark Lincoln Madison Meagher Missoula Park Powell Ravalli Silver Bow Stillwater Sweet Grass Toole Yellowstone Total	Number of Cases (percent of total) 3 (1%) 1 (<1%) 20 (9%) 4 (2%) 3 (1%) 1 (<1%) 1 (<1%) 2 (1%) 46 (19%) 49 (20%) 1 (<1%) 1 (<1%) 1 (<1%) 1 (<1%) 27 (11%) 1 (<1%) 1 (<1%) 1 (<1%) 1 (<1%) 1 (<1%) 27 (11%) 1 (<1%) 1 (<1%) 27 (11%) 1 (<1%) 2 (1%) 3 (1%) 2 (1%) 3 (1%) 2 (1%)
--	--

Cases reported in the tables above include 13 residents of other states who were tested, isolated and/or hospitalized in Montana during the early phases of the pandemic. As COVID-19 is now widespread across the United States, data no longer include out-of-state residents who test positive in Montana in order to align with Council of State and Territorial Epidemiologists guidelines that classify cases by the individual's usual state of residence. This is standard practice for all communicable diseases to ensure accurate case reporting for Montana and the US. Additional individuals were diagnosed in Montana but are not included due to residency and/or the transient nature of their visit to the state: data for these individuals are reflected in the table immediately above.