Coronavirus Disease 2019 (COVID-19)

Current Montana COVID-19 Epi Profile

Archive of Montana COVID-19 Epi Profiles



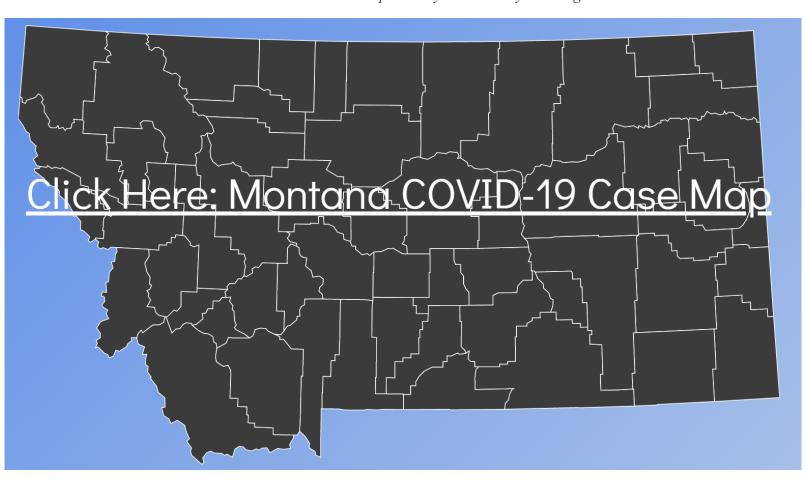
Demographic Information for Confirmed Cases

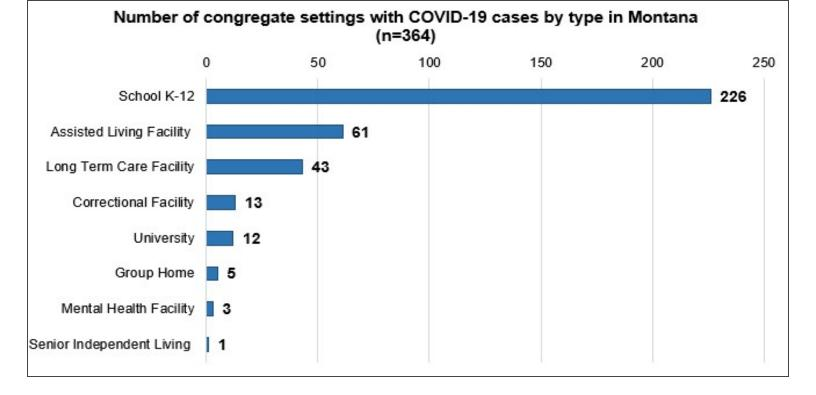
Data for the following tables are updated daily

COVID-19 Cases in Montana Total Number of Cases - Number of Deaths

18,702 210

* Tables and charts are updated by 10 am every morning.





Additional information on COVID-19 in Montana Long Term Care and Assisted Living Facilities

Additional information on COVID-19 in Montana schools

Additional information on hospital occupancy and capacity in Montana

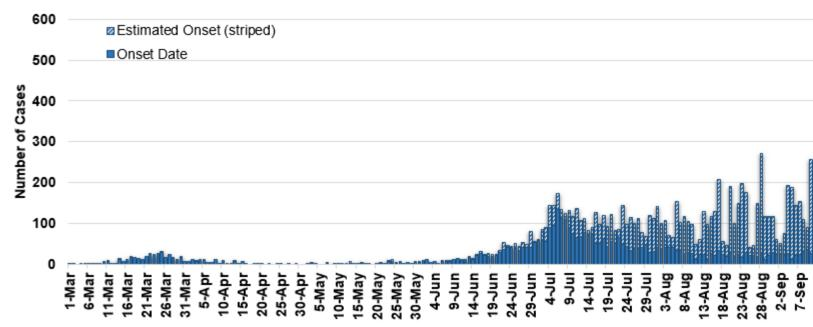
County of Residence Beaverhead Big Horn Blaine Broadwater	Number of Cases 201 1,041 140 24	Number of Deaths 1 28	Community Transmission* Yes Yes
Carbon	161		
Carter	9	(V
Cascade Chouteau	1,038 47	6	Yes
Custer	144	2	Yes
Daniels	11		
Dawson	125	2	
Deer Lodge	259		
Fallon	24 121	1	
Fergus Flathead	2,001	23	Yes
Gallatin	1,907	4	Yes
Garfield	1,907	4	ics
Glacier	662	1	Yes
Golden Valley	5		
Granite	40		
Hill	362	5	
Jefferson	102		
Judith Basin	9	1	
Lake	350	1	**
Lewis and Clark	463	3	Yes
Liberty	26	2	Vac
Lincoln	192	3	Yes

County of Residence	Number of Cases	Number of Deaths	Community Transmission*
Madison	123	1	Yes
McCone	35		
Meagher	42	2	Yes
Mineral	9		
Missoula	1,321	5	Yes
Musselshell	46	1	
Park	153		
Petroleum	2		
Phillips	131		
Pondera	112	1	
Powder River	38		
Powell	21		
Prairie	26		
Ravalli	228	2	Yes
Richland	154	2	
Roosevelt	624	10	
Rosebud	703	19	Yes
Sanders	74	1	
Sheridan	31		
Silver Bow	349		Yes
Stillwater	117	3 2	
Sweet Grass	54	2	
Teton	54		
Toole	219	6	
Treasure	9		
Valley	173	1	
Wheatland	34	1	
Wibaux	31		
Yellowstone	4,307	73	Yes
Total	18,702	210	

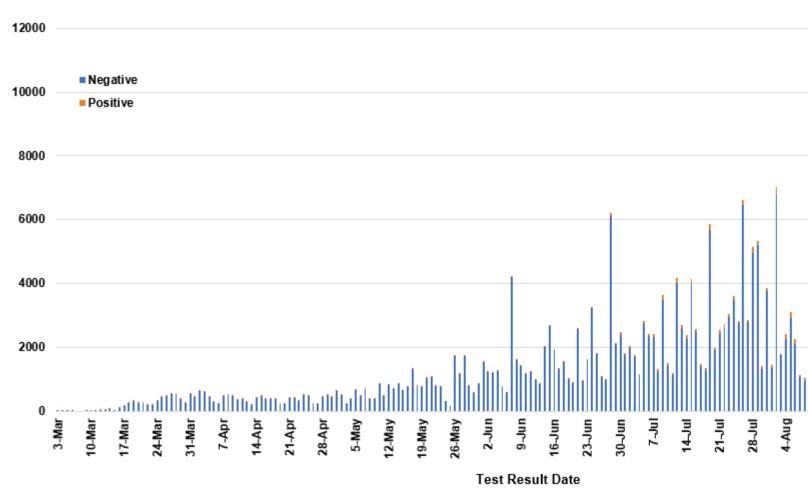
^{*} Community transmission - a community has identified cases who are unable to be linked with other known cases or travel. This status has been determined after consultation between state and local health departments.

COVID-19 Cases in Montana by Date of Illness Onset, 2020 [N=18,117]

Illness Onset Date



SARS-Cov-2 PCR Testing at Montana Public Health Laboratory and Reference Laboratories, Mo



View your county's test positivity rate at the <u>Center for Medicare and Medicaid Services' (CMS) webpage.</u>

Hospitalization Status	Number of Cases (percent of total)
Ever hospitalized	892 (5%)
Not Hospitalized	17,810 (95%)
Total	18,702
Age Group 0-9 years 10-19 years 20-29 years 30-39 years 40-49 years 50-59 years 60-69 years 70-79 years 80-89 years 90-99 years 100+ Total	Number of Cases (percent of total) 798 (4%) 2,156 (11%) 4,045 (22%) 3,078 (17%) 2,439 (13%) 2,375 (13%) 1,950 (10%) 1,165 (6%) 533 (3%) 151 (<1%) 10 (<1%) 18,702

Number of Cases (percent of total) Sex 9,578 (51%) Female 9,124 (49%) Male 18,702 Total

Race and Ethnicity Number of Cases (percent of total) White 8,165 (45%) American Indian, Alaska Native, Native Hawaiian, and Pacific Islander 2,789 (15%) 51 (<1%) Asian 86 (<1%) Black or African American Other Race 307 (1%) Undetermined/Under investigation 7,304 (38%) 18,702 Total **Ethnicity:** Hispanic/Latino 466 (3%) Not Hispanic/Latino 9,593 (52%) Undetermined/Under investigation 8,522 (45%) 18,702 Total

Current Status of Cases Number of Cases (percent of total) 286 (1.5%) 210 (1.2%) Hospitalized Deceased Recovering 6,845 (35%) Recovered and released from isolation 11,361 (63%) Total number of cases 18,702

Location (at time of testing) of individuals diagnosed but not residing or counted in Montana:

County Beaverhead Big Horn Carbon Cascade Custer Dawson Deer Lodge Fallon Fergus Flathead Gallatin Glacier Granite Lake Lewis and Clark Lincoln Madison Meagher Missoula Park Powell Ravalli Silver Bow Stillwater Sweet Grass Toole Yellowstone Total	Number of Cases (percent of total) 3 (1%) 1 (<1%) 3 (1%) 20 (9%) 4 (2%) 3 (1%) 1 (<1%) 1 (<1%) 2 (1%) 46 (19%) 49 (20%) 1 (<1%) 1 (<1%) 1 (<1%) 10 (4%) 6 (2%) 3 (1%) 27 (11%) 1 (<1%) 17 (7%) 10 (3%) 1 (<1%) 8 (3%) 5 (2%) 2 (1%) 3 (1%) 2 (1%) 20 (9%) 250
Total	250

Cases reported in the tables above include 13 residents of other states who were tested, isolated and/or hospitalized in Montana during the early phases of the pandemic. As COVID-19 is now widespread across the United States, data no longer include out-of-state residents who test positive in Montana in order to align with Council of State and Territorial Epidemiologists guidelines that classify cases by the individual's usual state of residence. This is standard practice for all communicable diseases to ensure accurate case reporting for Montana and the US. Additional individuals were diagnosed in Montana but are not included due to residency and/or the transient nature of their visit to the state: data for these individuals are reflected in the table immediately above.