# Coronavirus Disease 2019 (COVID-19)

# Current Montana COVID-19 Epi Profile

## Archive of Montana COVID-19 Epi Profiles



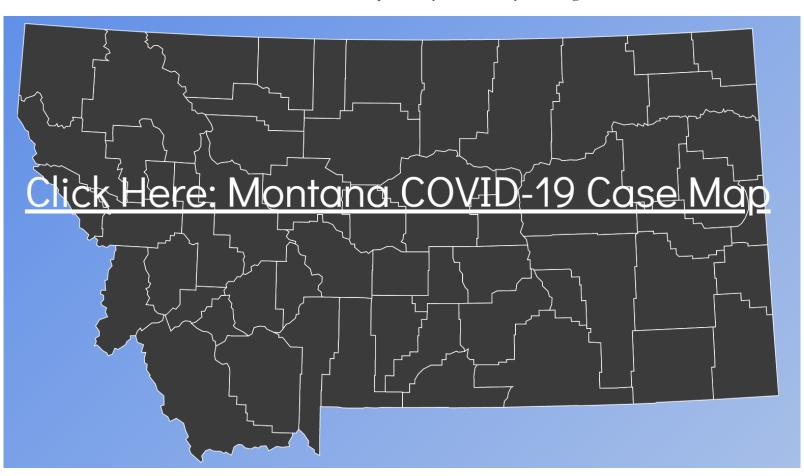
Demographic Information for Confirmed Cases

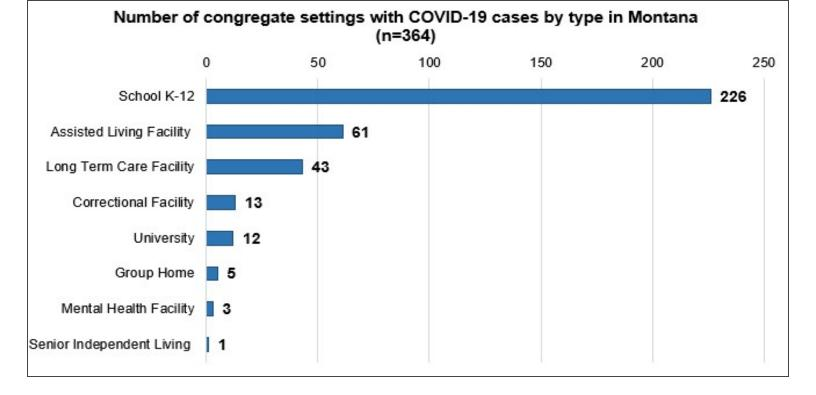
Data for the following tables are updated daily

COVID-19 Cases in Montana Total Number of Cases - Number of Deaths

19,125 212

\* Tables and charts are updated by 10 am every morning.





#### Additional information on COVID-19 in Montana Long Term Care and Assisted Living Facilities

#### Additional information on COVID-19 in Montana schools

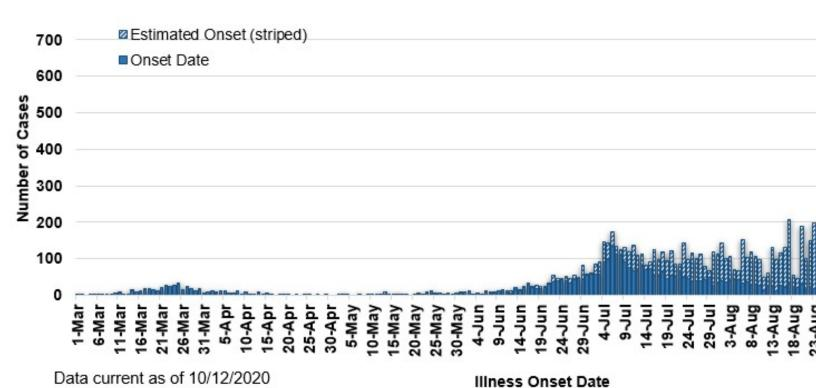
#### Additional information on hospital occupancy and capacity in Montana

County of Residence Beaverhead Big Horn Blaine Broadwater Carbon	Number of Cases 213 1,046 145 24 163	Number of Deaths 1 28	Community Transmission* Yes Yes
Carter Cascade	1,039	6	Yes
Chouteau	47		
Custer	144	2	Yes
Daniels	11		
Dawson	125	2	
Deer Lodge	267		
Fallon	27		
Fergus	124	1	
Flathead	2,095	23	Yes
Gallatin	1,918	4	Yes
Garfield	18		
Glacier	669	1	Yes
Golden Valley	5		
Granite	40	~	
Hill	376	5	
Jefferson	109		
Judith Basin	9	1	
Lake	358	1	<b>V</b>
Lewis and Clark	467	3	Yes
Liberty Lincoln	27 192	3	Yes
LIIICUIII	174	J	165

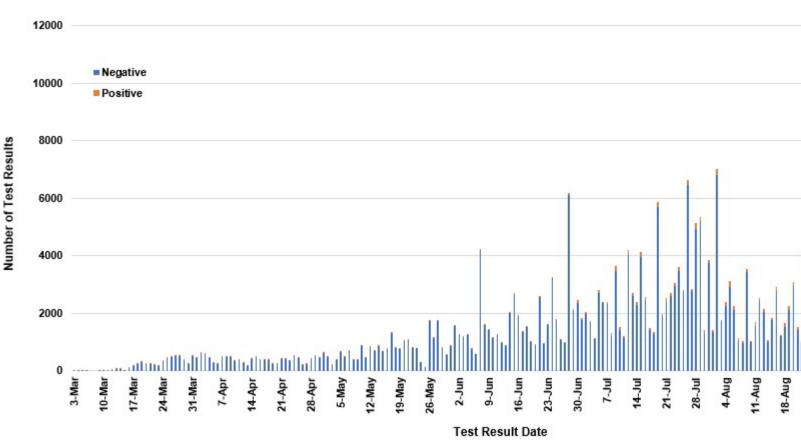
County of Residence	Number of Cases	Number of Deaths	Community Transmission*
Madison	126	1	Yes
McCone	35		
Meagher	43	2	Yes
Mineral	9		
Missoula	1,354	5	Yes
Musselshell	46	1	
Park	155		
Petroleum	3		
Phillips	131		
Pondera	113	1	
Powder River	38		
Powell	23		
Prairie	28		
Ravalli	235	2	Yes
Richland	162	2 2	
Roosevelt	634	10	
Rosebud	705	19	Yes
Sanders	74	1	
Sheridan	33		
Silver Bow	359		Yes
Stillwater	116	3 2	
Sweet Grass	56	2	
Teton	56		
Toole	273	6	
Treasure	10		
Valley	186	1	
Wheatland	34	1	
Wibaux	31	1	
Yellowstone	4,389	74	Yes
Total	19,125	212	
	*		

<sup>\*</sup> Community transmission - a community has identified cases who are unable to be linked with other known cases or travel. This status has been determined after consultation between state and local health departments.

# COVID-19 Cases in Montana by Date of Illness Onset, 2020 [N=19]



### SARS-Cov-2 PCR Testing at Montana Public Health Laboratory and Reference Laboratories, Montana



View your county's test positivity rate at the Center for Medicare and Medicaid Services' (CMS) webpage.

Hospitalization Status
Ever hospitalized
Not Hospitalized
Total

Number of Cases (percent of total) 904 (5%) 18,221 (95%) 19,125

Number of Cases (percent of total) 815 (4%) 2,210 (12%) 4,121 (22%) 3,142 (16%) 2,499 (13%) 2,435 (13%) 1,995 (10%) 1,195 (6%) 549 (3%) 153 (<1%) 11 (<1%) 19,125

Sex	
Female	
Male	

Number of Cases (percent of total) 9,776 (51%) 9,349 (49%)

Race and Ethnicity	Number of Cases (percent of total)
White	8,293 (43%)
American Indian, Alaska Native, Native Hawaiian, and Pacific Islander	2,809 (15%)
Asian	51 (<1%)
Black or African American	88 (<1%)
Other Race	338 (2%)
Undetermined/Under investigation	7,546 (38%)
Total	19,125
Ethnicity:	
Hispanic/Latino	473 (2%)
Not Hispanic/Latino	9,693 (51%)
Undetermined/Under investigation	8,959 (47%)
Ondetermined/Onder investigation	8,939 (47%)

Number of Cases (percent of total) 19,125

8,959 (47%) 19,125

Current Status of Cases Number of Cases (percent of total) Hospitalized 291 (1.5%) 212 (1.1%) 7,141 (37%) Deceased Recovering Recovered and released from isolation 11,481 (60%) 19,125 Total number of cases

## Location (at time of testing) of individuals diagnosed but not residing or counted in Montana:

Sex

Total

Total

County Beaverhead Big Horn Carbon Cascade Custer Dawson Deer Lodge Fallon Fergus Flathead Gallatin Glacier Granite Lake Lewis and Clark Lincoln Madison Meagher Missoula Park Powell Ravalli Silver Bow Stillwater Sweet Grass Toole	Number of Cases (percent of total) 3 (1%) 1 (<1%) 3 (1%) 20 (9%) 4 (2%) 3 (1%) 1 (<1%) 1 (<1%) 2 (1%) 46 (19%) 49 (20%) 1 (<1%) 1 (<1%) 1 (<1%) 1 (<1%) 1 (<1%) 10 (4%) 6 (2%) 3 (1%) 27 (11%) 1 (<1%) 17 (7%) 10 (3%) 1 (<1%) 8 (3%) 5 (2%) 2 (1%) 3 (1%) 2 (1%)
Sweet Grass	3 (1%)
Toole Yellowstone	2 (1%) 20 (9%)
Total	250

Cases reported in the tables above include 13 residents of other states who were tested, isolated and/or hospitalized in Montana during the early phases of the pandemic. As COVID-19 is now widespread across the United States, data no longer

include out-of-state residents who test positive in Montana in order to align with Council of State and Territorial Epidemiologists guidelines that classify cases by the individual's usual state of residence. This is standard practice for all communicable diseases to ensure accurate case reporting for Montana and the US. Additional individuals were diagnosed in Montana but are not included due to residency and/or the transient nature of their visit to the state: data for these individuals are reflected in the table immediately above.