Coronavirus Disease 2019 (COVID-19)

Current Montana COVID-19 Epi Profile

Archive of Montana COVID-19 Epi Profiles



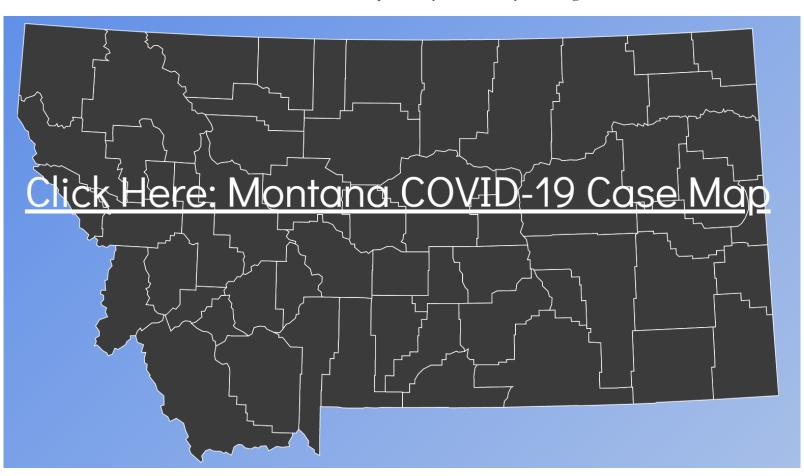
Demographic Information for Confirmed Cases

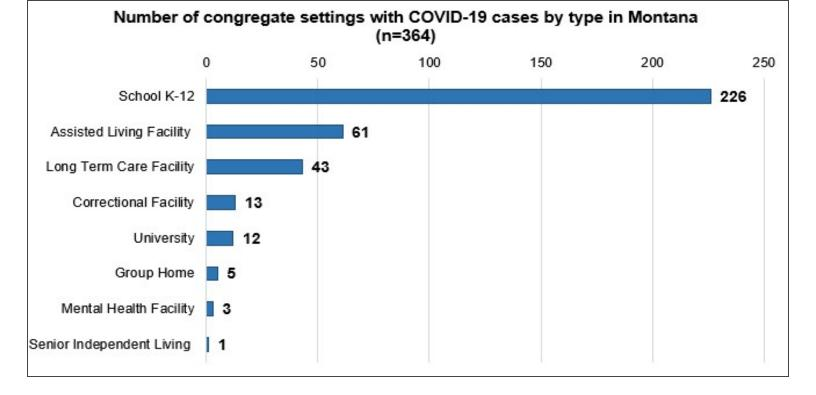
Data for the following tables are updated daily

COVID-19 Cases in Montana Total Number of Cases - Number of Deaths

19,611 217

* Tables and charts are updated by 10 am every morning.





Additional information on COVID-19 in Montana Long Term Care and Assisted Living Facilities

Additional information on COVID-19 in Montana schools

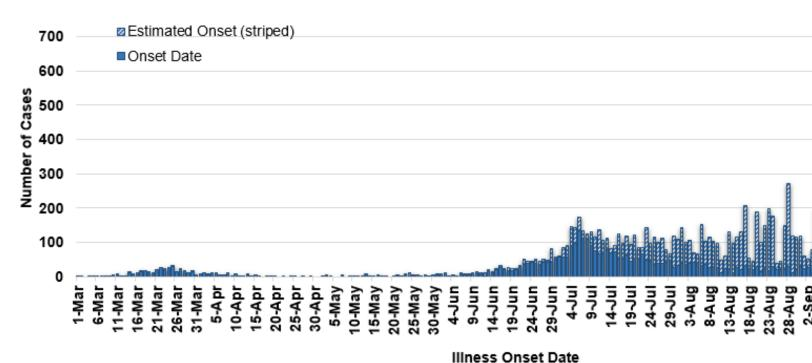
Additional information on hospital occupancy and capacity in Montana

County of Residence Beaverhead Big Horn Blaine Broadwater Carbon	Number of Cases 212 1,054 146 25 172	Number of Deaths 1 30 2	Community Transmission* Yes Yes
Carter	11		
Cascade	1,061	6	Yes
Chouteau	47		
Custer	148	2	Yes
Daniels	11		
Dawson	129	2	
Deer Lodge	267		
Fallon	27		
Fergus	129	1	
Flathead	2,140	23	Yes
Gallatin	1,956	4	Yes
Garfield	18		
Glacier	673	1	Yes
Golden Valley	5		
Granite	40		
Hill	400	5	
Jefferson	111		
Judith Basin	11		
Lake	370	1	
Lewis and Clark	489	3	Yes
Liberty	27		
Lincoln	197	3	Yes

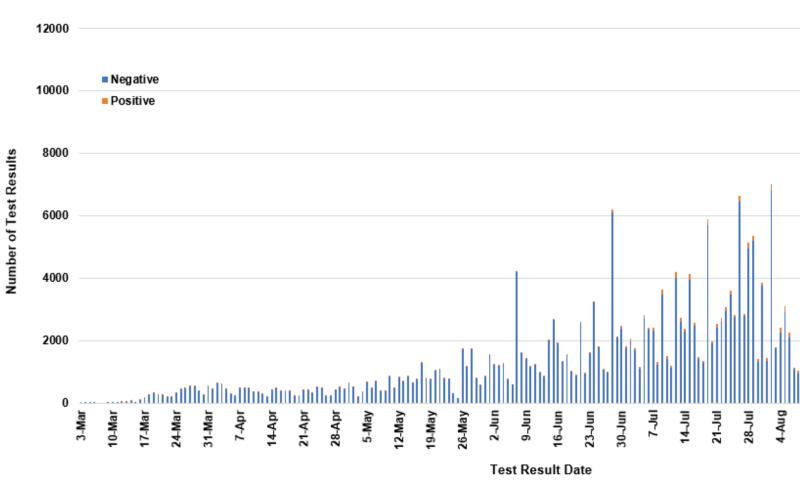
County of Residence	Number of Cases	Number of Deaths	Community Transmission*
Madison	126	1	Yes
McCone	35		
Meagher	43	2	Yes
Mineral	9		
Missoula	1,393	5	Yes
Musselshell	49	1	
Park	155		
Petroleum	3		
Phillips	131		
Pondera	118	1	
Powder River	38		
Powell	27		
Prairie	28		
Ravalli	235	2 2	Yes
Richland	167	2	
Roosevelt	694	10	
Rosebud	708	20	Yes
Sanders	74	1	
Sheridan	34		
Silver Bow	387		Yes
Stillwater	124	3 2	
Sweet Grass	56	2	
Teton	56		
Toole	286	6	
Treasure	10		
Valley	189	2	
Wheatland	49	1	
Wibaux	31	1	
Yellowstone	4,480	74	Yes
Total	19,611	217	

^{*} Community transmission - a community has identified cases who are unable to be linked with other known cases or travel. This status has been determined after consultation between state and local health departments.

COVID-19 Cases in Montana by Date of Illness Onset, 2020 [N=19,611]



SARS-Cov-2 PCR Testing at Montana Public Health Laboratory and Reference Laboratories,



View your county's test positivity rate at the Center for Medicare and Medicaid Services' (CMS) webpage.

Hospitalization Status Ever hospitalized Not Hospitalized Total	Number of Cases (percent of total) 911 (5%) 18,700 (95%) 19,611
Age Group 0-9 years 10-19 years 20-29 years 30-39 years 40-49 years 50-59 years 60-69 years 70-79 years 80-89 years 90-99 years 100+ Total	Number of Cases (percent of total) 833 (4%) 2,265 (12%) 4,194 (22%) 3,216 (16%) 2,568 (13%) 2,512 (13%) 2,050 (10%) 1,231 (6%) 569 (3%) 164 (<1%) 9 (<1%) 19,611

 Sex
 Number of Cases (percent of total)

 Female
 10,049 (51%)

 Male
 9,562 (49%)

 Total
 19,611

Race and Ethnicity Number of Cases (percent of total) White 8,466 (43%) American Indian, Alaska Native, Native Hawaiian, and Pacific Islander 2,855 (15%) 54 (<1%) Asian 89 (<1%) Black or African American Other Race 356 (2%) Undetermined/Under investigation 7,791 (40%) 19,611 Total Ethnicity: 475 (2%) Hispanic/Latino 9,846 (51%) Not Hispanic/Latino Undetermined/Under investigation 9,290 (47%) 19,611 **Total**

Current Status of Cases

Hospitalized

Deceased

Recovering

Recovered and released from isolation

Total number of cases

Number of Cases (percent of total)

293 (1.5%)

217 (1.1%)

7,481 (37%)

11,620 (60%)

19,611

Location (at time of testing) of individuals diagnosed but not residing or counted in Montana:

Number of Cases (percent of total) County Beaverhead 3 (1%) 1 (<1%) Big Horn Carbon 3 (1%) 20 (9%) Cascade 4 (2%) Custer 3 (1%) Dawson Deer Lodge 1 (<1%) Fallon 1 (<1%) Fergus 2 (1%) Flathead 46 (19%) 49 (20%) Gallatin 1 (<1%) Glacier 1 (<1%) Granite 10 (4%) Lake Lewis and Clark 6 (2%) 3 (1%) Lincoln 27 (11%) Madison 1 (<1%) Meagher 17 (7%) Missoula 10 (3%) Park 1 (<1%) Powell 8 (3%) Ravalli 5 (2%) Silver Bow 2 (1%) Stillwater 3 (1%) **Sweet Grass** 2 (1%) Toole 20 (9%) Yellowstone 250 Total

Cases reported in the tables above include 13 residents of other states who were tested, isolated and/or hospitalized in Montana during the early phases of the pandemic. As COVID-19 is now widespread across the United States, data no longer include out-of-state residents who test positive in Montana in order to align with Council of State and Territorial Epidemiologists guidelines that classify cases by the individual's usual state of residence. This is standard practice for all communicable diseases to ensure accurate case reporting for Montana and the US. Additional individuals were diagnosed in Montana but are not included due to residency and/or the transient nature of their visit to the state: data for these individuals are reflected in the table immediately above.