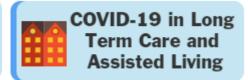

Coronavirus Disease 2019 (COVID-19)









Archive of Montana COVID-19 Epi Profiles



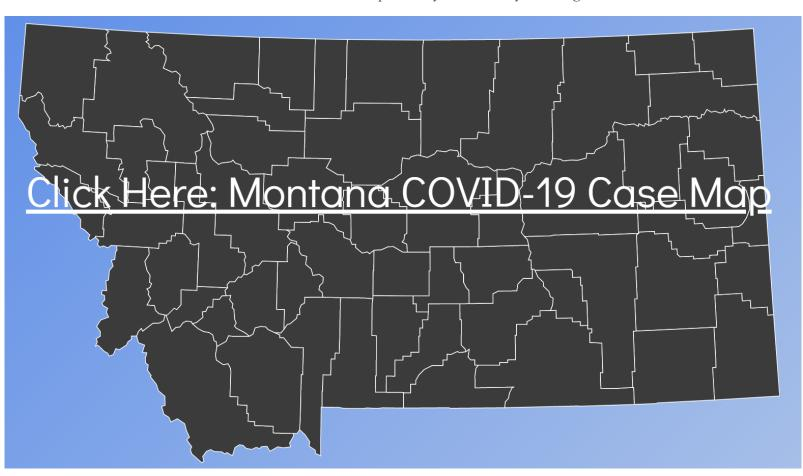
Demographic Information for Confirmed Cases

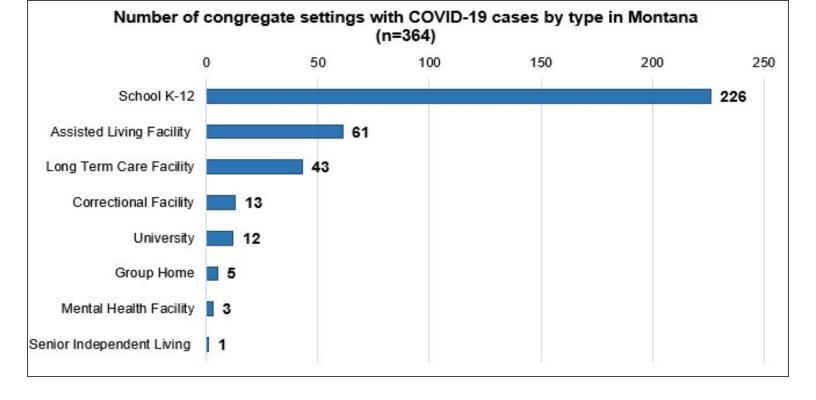
Data for the following tables are updated daily

COVID-19 Cases in Montana Total Number of Cases - Number of Deaths

22,233 240

* Tables and charts are updated by 10 am every morning.



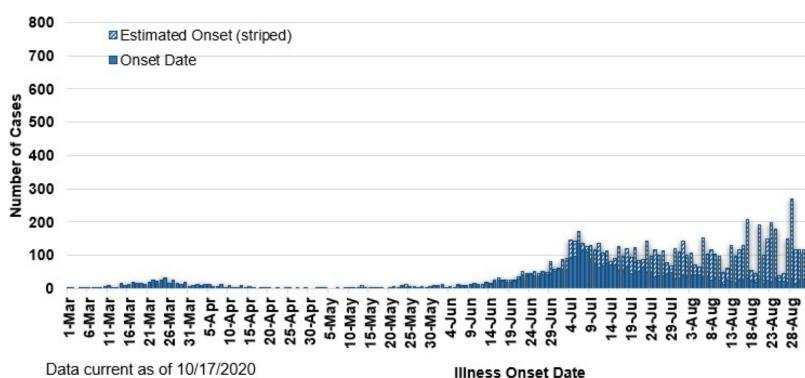


County of Residence	Number of Cases	Number of Deaths	Community Transmission*
Beaverhead	231	1	Yes
Big Horn	1,111	32	Yes
Blaine	193	2	
Broadwater	38		
Carbon	195		
Carter	31		
Cascade	1,371	6	Yes
Chouteau	52		
Custer	185	2	Yes
Daniels	15		
Dawson	157	1	
Deer Lodge	320		
Fallon	32		
Fergus	159	2	
Flathead	2,403	23 5	Yes
Gallatin	2,183	5	Yes
Garfield	19		
Glacier	777	2	Yes
Golden Valley	6		
Granite	50		
Hill	498	10	
Jefferson	124		
Judith Basin	12		
Lake	425	1	
Lewis and Clark	573	3	Yes
Liberty	28		
Lincoln	243	3	Yes
Madison	131	1	Yes
McCone	45		
Meagher	49	2	Yes
Mineral	13		
Missoula	1,549	7	Yes
Musselshell	63	1	
Park	169		

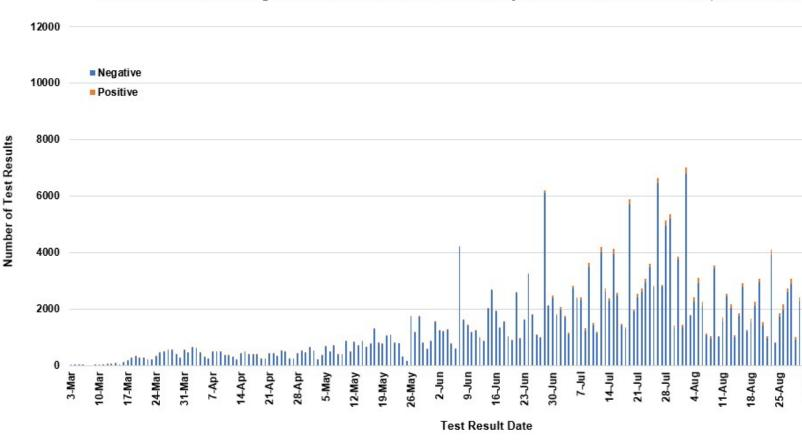
County of Residence	Number of Cases	Number of Deaths	Community Transmission*
Petroleum	3		J
Phillips	142		
Pondera	133	1	
Powder River	47	3	
Powell	37		
Prairie	29		
Ravalli	316	4	Yes
Richland	194	2	
Roosevelt	762	14	
Rosebud	723	20	Yes
Sanders	82	1	
Sheridan	42		
Silver Bow	412		Yes
Stillwater	141	3	
Sweet Grass	58	2	
Teton	71		Yes
Toole	298	6	
Treasure	10		
Valley	248	2	
Wheatland	58	1	
Wibaux	36		
Yellowstone	4,941	77	Yes
Total	22,233	240	

^{*} Community transmission - a community has identified cases who are unable to be linked with other known cases or travel. This status has been determined after consultation between state and local health departments.

COVID-19 Cases in Montana by Date of Illness Onset, 2020 [N=22,23



SARS-Cov-2 PCR Testing at Montana Public Health Laboratory and Reference Laboratories, Montana 202



View your county's test positivity rate at the Center for Medicare and Medicaid Services' (CMS) webpage.

Hospitalization Status	Number of Cases (percent of total)
Ever hospitalized	1,001 (5%)
Not Hospitalized	21,232 (95%)
Total	22,233
Age Group 0-9 years 10-19 years 20-29 years 30-39 years 40-49 years 50-59 years 60-69 years 70-79 years 80-89 years 90-99 years 100+ Total	Number of Cases (percent of total) 978 (4%) 2,555 (11%) 4,686 (21%) 3,587 (16%) 2,932 (13%) 2,843 (13%) 2,362 (11%) 1,414 (6%) 654 (3%) 207 (1%) 15 (<1%) 22,233

Sex Female Male Total Number of Cases (percent of total) 11,462 (51%) 10,771 (49%)

22,233

Race and Ethnicity Number of Cases (percent of total) 9,339 (42%) 3,016 (14%) American Indian, Alaska Native, Native Hawaiian, and Pacific Islander 57 (<1%) 94 (<1%) Black or African American 430 (2%) Other Race Undetermined/Under investigation 9,297 (42%) 22,233 Ethnicity: Hispanic/Latino 493 (2%) Not Hispanic/Latino 10,667 (48%) Undetermined/Under investigation 11,073 (50%) 22,233 Total

Current Status of Cases

Hospitalized

Deceased

Recovering

Recovered and released from isolation

Total number of cases

Number of Cases (percent of total)

324 (1.5%)

240 (1.1%)

8,274 (37%)

13,395 (60%)

22,233

Location (at time of testing) of individuals diagnosed but not residing or counted in Montana:

Number of Cases (percent of total) County 3 (1%) Beaverhead 1 (<1%) Big Horn Carbon 3 (1%) 20 (9%) Cascade 4 (2%) Custer 3 (1%) Dawson 1 (<1%) Deer Lodge 1 (<1%) Fallon 2 (1%) Fergus Flathead 46 (19%) 49 (20%) Gallatin Glacier 1 (<1%) Granite 1 (<1%) 10 (4%) Lake Lewis and Clark 6 (2%) 3 (1%) Lincoln 27 (11%) Madison 1 (<1%) Meagher Missoula 17 (7%) Park 10 (3%) 1 (<1%) Powell 8 (3%) Ravalli Silver Bow 5 (2%) 2 (1%) Stillwater 3 (1%) **Sweet Grass** 2 (1%) Toole Yellowstone 20 (9%) **Total** 250

Cases reported in the tables above include 13 residents of other states who were tested, isolated and/or hospitalized in Montana during the early phases of the pandemic. As COVID-19 is now widespread across the United States, data no longer include out-of-state residents who test positive in Montana in order to align with Council of State and Territorial Epidemiologists guidelines that classify cases by the individual's usual state of residence. This is standard practice for all communicable diseases to ensure accurate case reporting for Montana and the US. Additional individuals were diagnosed in

