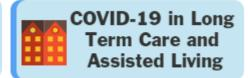

Coronavirus Disease 2019 (COVID-19)









Archive of Montana COVID-19 Epi Profiles



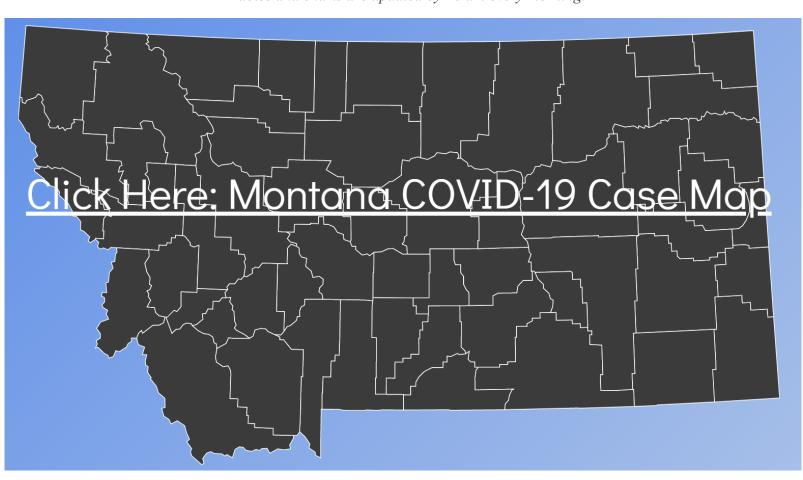
Demographic Information for Confirmed Cases

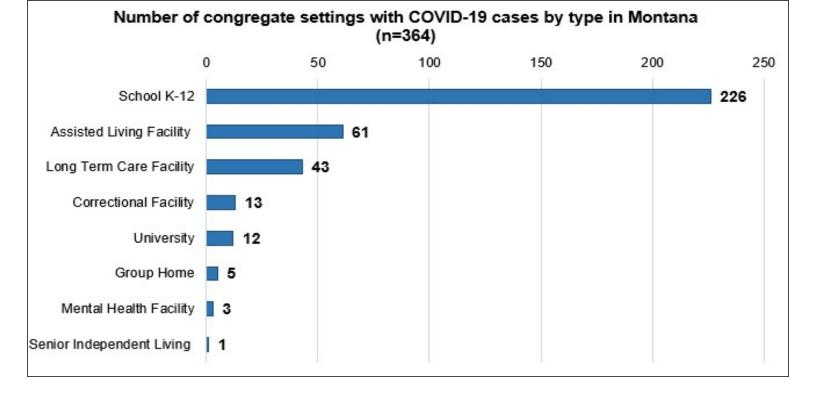
Data for the following tables are updated daily

COVID-19 Cases in Montana Total Number of Cases - Number of Deaths

22,821 241

* Tables and charts are updated by 10 am every morning.



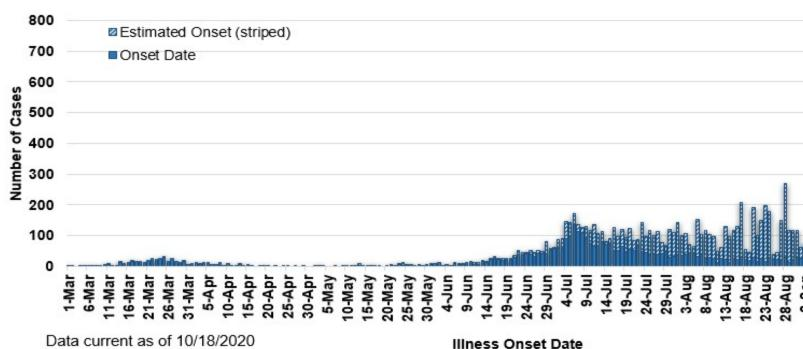


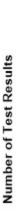
County of Residence	Number of Cases	Number of Deaths	Community Transmission*
Beaverhead	231	1	Yes
Big Horn	1,129	33	Yes
Blaine	206	2	
Broadwater	39		
Carbon	199		
Carter	32		
Cascade	1,389	6	Yes
Chouteau	54		
Custer	186	2	Yes
Daniels	15		
Dawson	159	1	
Deer Lodge	335		
Fallon	32		
Fergus	163	2 23 5	
Flathead	2,483	23	Yes
Gallatin	2,240	5	Yes
Garfield	19		
Glacier	777	2	Yes
Golden Valley	6		
Granite	50		
Hill	542	10	
Jefferson	130		
Judith Basin	14		
Lake	427	1	
Lewis and Clark	606	3	Yes
Liberty	28		
Lincoln	245	3	Yes
Madison	132	1	Yes
McCone	46	1	100
Meagher	49	2	Yes
Mineral	13	_	105
Missoula	1,581	7	Yes
Musselshell	67	1	100
Park	177	1	
1 WITT	1 / /		

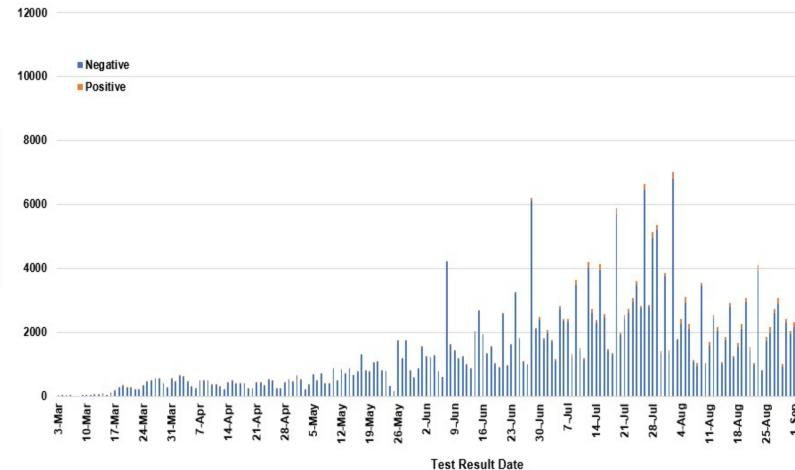
County of Residence	Number of Cases	Number of Deaths	Community Transmission*
Petroleum	3		•
Phillips	143		
Pondera	133	1	
Powder River	47	3	
Powell	37		
Prairie	29		
Ravalli	329	4	Yes
Richland	208	2	
Roosevelt	768	14	
Rosebud	726	20	Yes
Sanders	82	1	
Sheridan	46		
Silver Bow	456		Yes
Stillwater	141	3 2	
Sweet Grass	58	2	
Teton	74		Yes
Toole	300	6	
Treasure	11		
Valley	264	2	
Wheatland	60	1	
Wibaux	37		
Yellowstone	5,0368	77	Yes
Total	22,821	241	

^{*} Community transmission - a community has identified cases who are unable to be linked with other known cases or travel. This status has been determined after consultation between state and local health departments.

COVID-19 Cases in Montana by Date of Illness Onset, 2020 [N=22,82







View your county's test positivity rate at the Center for Medicare and Medicaid Services' (CMS) webpage.

Hospitalization Status Ever hospitalized Not Hospitalized Total Number of Cases (percent of total) 1,010 (5%) 21,811 (95%) 22,821

Age Group
0-9 years
10-19 years
20-29 years
30-39 years
40-49 years
50-59 years
60-69 years
70-79 years
80-89 years
90-99 years
100+
Total

Number of Cases (percent of total) 1000 (4%) 2,617 (11%) 4,496 (21%) 3,679 (16%) 3,013 (13%) 2,938 (13%) 2,414 (11%) 1,465 (6%) 672 (3%) 212 (1%) 15 (<1%) 22,821

 Sex
 Number of Cases (percent of total)

 Female
 11,769 (51%)

 Male
 11,051 (49%)

 Total
 22,821

Race and Ethnicity Number of Cases (percent of total) White 9,533 (42%) 3,065 (14%) American Indian, Alaska Native, Native Hawaiian, and Pacific Islander 58 (<1%) Asian 94 (<1%) Black or African American Other Race 441 (2%) Undetermined/Under investigation 9,599 (42%) 22,821 Total **Ethnicity:** 496 (2%) Hispanic/Latino Not Hispanic/Latino 10,818 (48%) Undetermined/Under investigation 11,507 (50%) 22,821 Total

Number of Cases (percent of total)

Current Status of Cases

Hospitalized

Deceased

Recovering

Recovered and released from isolation

Total number of cases

Number of Cases (percent of total)

331 (1.5%)

241 (1.1%)

8,808 (37%)

13,441 (60%)

22,821

Location (at time of testing) of individuals diagnosed but not residing or counted in Montana:

County

3 (1%)
1 (<1%)
3 (1%)
20 (9%)
4 (2%)
3 (1%)
1 (<1%)
1 (<1%)
2 (1%)
46 (19%)
49 (20%)
1 (<1%)
1 (<1%)
10 (4%)
6 (2%)
3 (1%)
27 (11%)
1 (<1%)
17 (7%)
10 (3%)
1 (<1%)
8 (3%)
5 (2%)
2 (1%)
3 (1%)
2 (1%)
20 (9%)
250

Cases reported in the tables above include 13 residents of other states who were tested, isolated and/or hospitalized in Montana during the early phases of the pandemic. As COVID-19 is now widespread across the United States, data no longer include out-of-state residents who test positive in Montana in order to align with Council of State and Territorial Epidemiologists guidelines that classify cases by the individual's usual state of residence. This is standard practice for all communicable diseases to ensure accurate case reporting for Montana and the US. Additional individuals were diagnosed in Montana but are not included due to residency and/or the transient nature of their visit to the state: data for these individuals are reflected in the table immediately above.