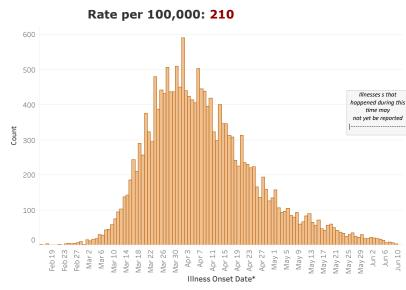


# Ever Hospitalized Cases 18,492

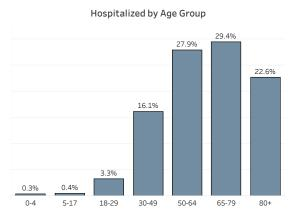


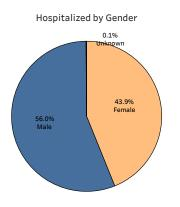


\*Due to the time required to investigate a case, ther numbers may not match with other data sources (e.g. hospital survey or registry data).

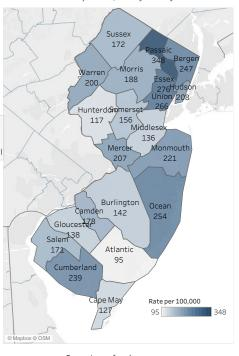
\*Data shows cumulative number of laboratory confirmed cases who were ever hospitalized.

\*Information on persons ever hospitalized is obtained through public health investigation and may not match other data sources.

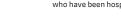


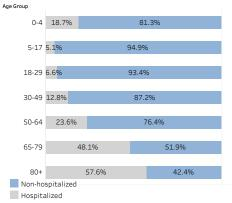






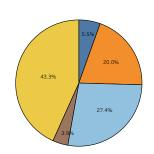
Percentage of each age group who have been hospitalized



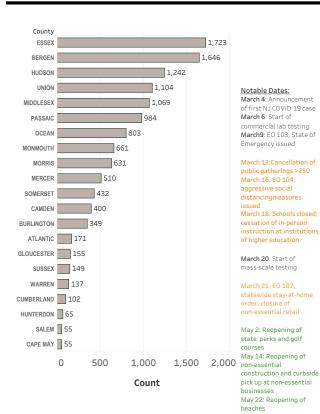


## Hospitalized by Race/Ethnicity ASIAN(NON-HISPANIC) OTHER(NON-HISPANIC)



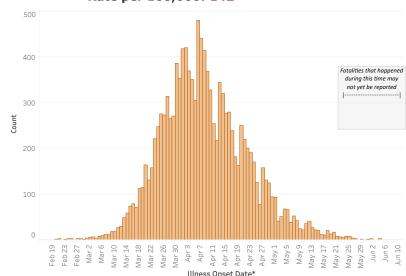






### Lab Confirmed Cases: Deceased 12,443



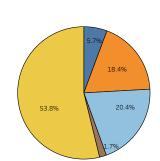


\*If illness onset date unknown the date of specimen collection or the date of NJDOH notification is used,

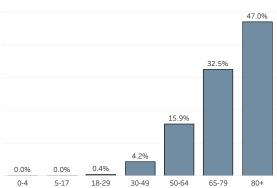
\*This dashboard shows persons with laboratory-confirmed COVID-19 who have died. Some reports may be delayed due to when death certificates are finalized.

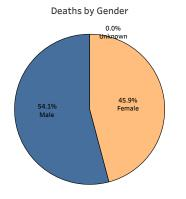




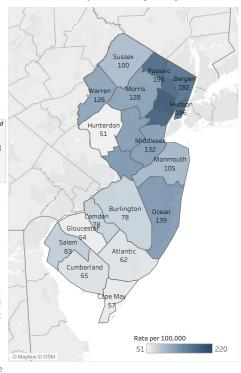




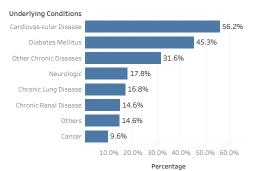




#### Rate per 100,000 by County



#### Underlying conditions for Lab-confirmed COVID-19 associated deaths



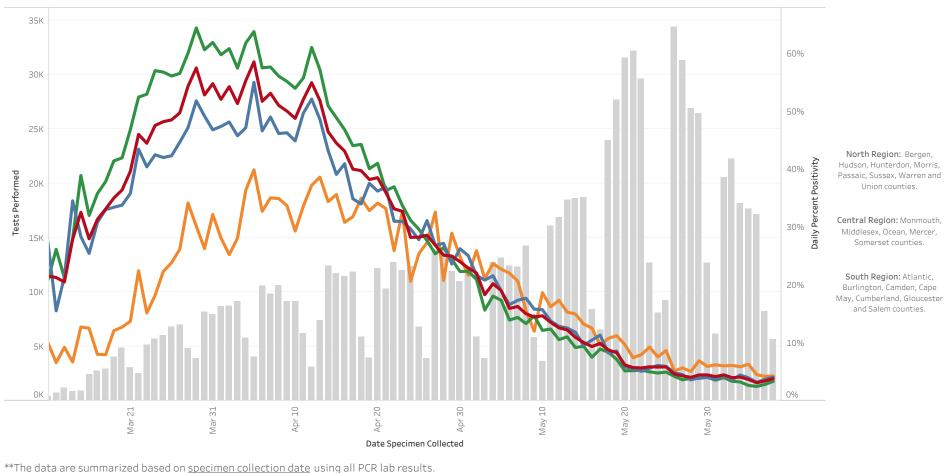
\*Other includes: mental, vision, speech, hearing and immunocompromised conditions. Note: Each case may have multiple conditions; thus, the sum of all condition counts is greater than the total number of deaths.

#### Covid-19 Daily Percent Positivity Reported by All Labs by Region

North-Percent Positivity

NJ- Percent Positivity

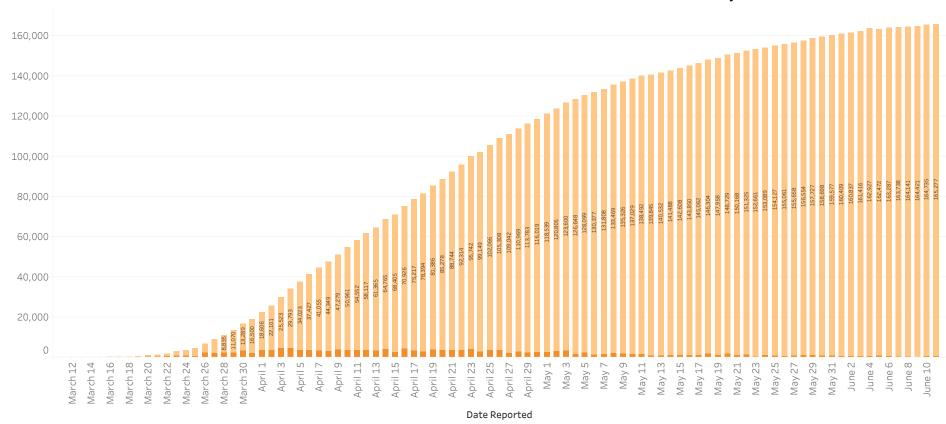
Central- Percent Positivity



South-Percent Positivity

Total Tests-New Jersey

## New and Cumulative Total Number of COVID-19 Cases in New Jersey



Previously reported
New Cases