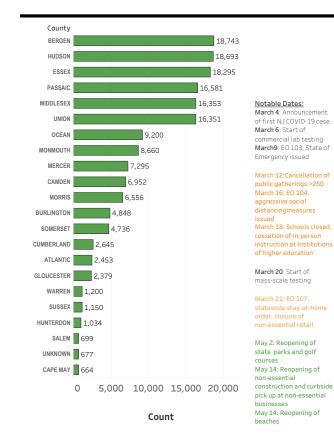
## COVID-19 last updated 6/12/2020 10:19:20 AM

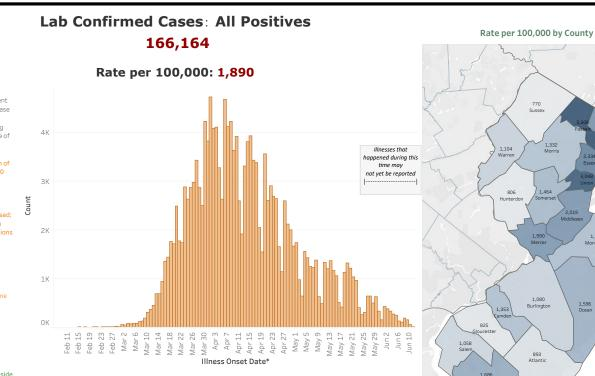
**New Jersey Statistics** 



770

Succo

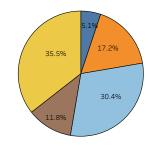




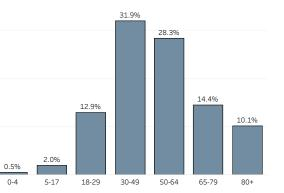
\*If illness onset date unknown the date of specimen collection or the date of NJDOH notification is used, whichever is earlier.

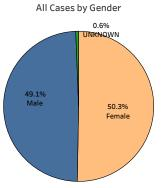
\*This dashboard shows laboratory confirmed COVID-19 positive cases.

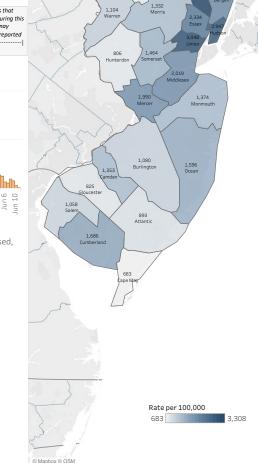




All Cases by Age Group



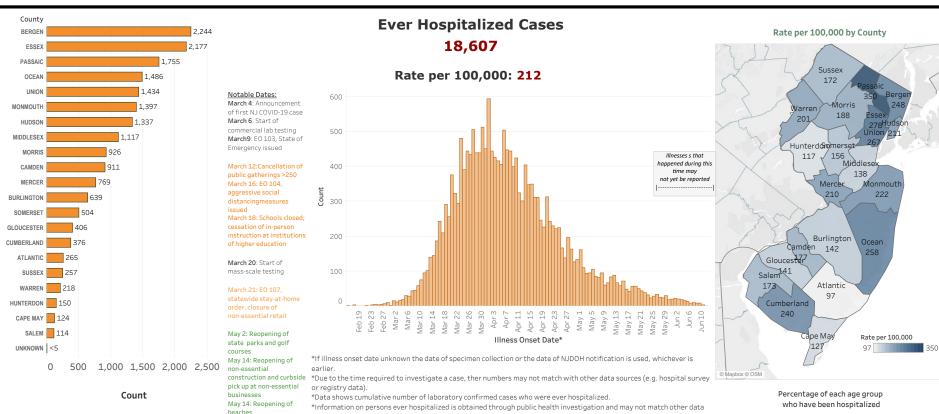




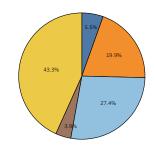
## COVID-19 last updated 6/12/2020 10:19:20 AM

New Jersey Statistics









Hospitalized by Age Group

sources.

3.2%

18-29

0.4%

5-17

0.3%

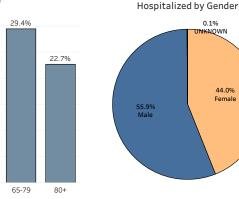


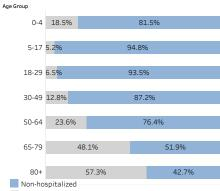
16.2%

30-49

27.8%

50-64





Hospitalized



Rate per 100,000 by County

Sussex

100

Burlington

78

Atlantic

63

ape May

59

Varren

127

Hunterdon

51

Gloucest

Cumberland

66

Salem 54

85^

© Mapbox © OSM

Morris

128

Middles

132

KA

Ocean

140

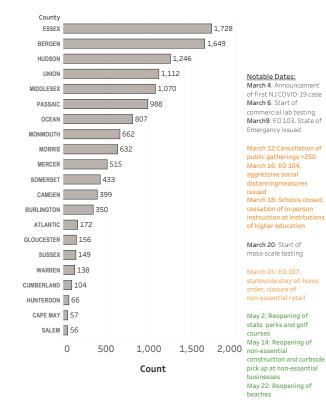
Rate per 100,000

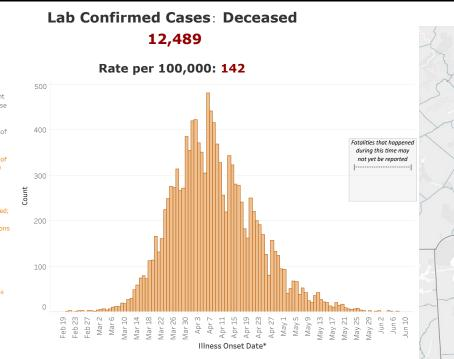
220

51

105

197





\*If illness onset date unknown the date of specimen collection or the date of NJDOH notification is used, whichever is earlier.

\*This dashboard shows persons with laboratory-confirmed COVID-19 who have died. Some reports may be delayed due to when death certificates are finalized.

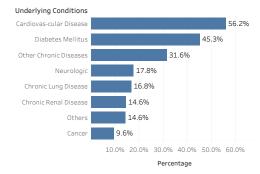
Deaths by Gender

54.1% Male 0.0%


45 9%

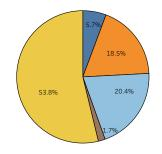
Female

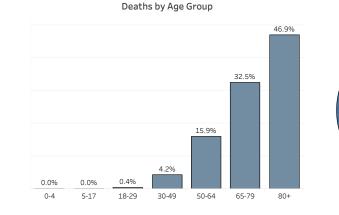
Underlying conditions for Lab-confirmed COVID-19 associated deaths



\*Other includes: mental, vision, speech, hearing and immunocompromised conditions. Note: Each case may have multiple conditions; thus, the sum of all condition counts is greater than the total number of deaths.

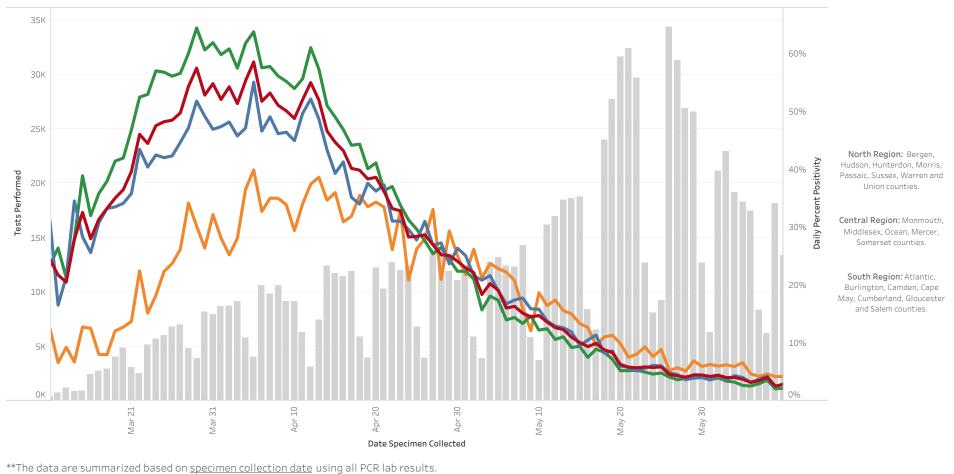






date unknown the date of specimen colle lier. shows persons with laboratory-confirme vhen death certificates are finalized.

## Covid-19 Daily Percent Positivity Reported by All Labs by Region



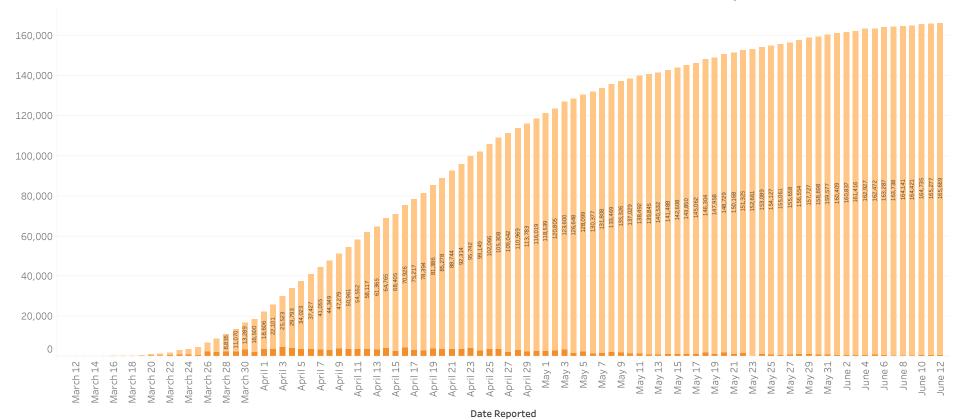
NJ- Percent Positivity

Central- Percent Positivity

North-Percent Positivity

South-Percent Positivity

Total Tests-New Jersey



## New and Cumulative Total Number of COVID-19 Cases in New Jersey

Previously reportedNew Cases