



Rate per 100,000 by County

Sussex

172

Warren

200

117 J 157

Hunterd&n)merset

Mercer

211

Burlington

Atlantic

97

Camden 143

Cape Max

129

Glouces 179

Cumberland

240

Salem 42

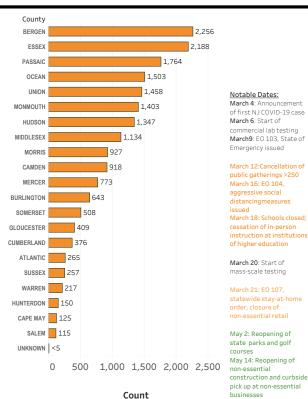
140

Monmouth

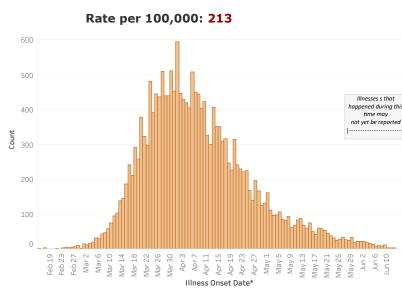
223

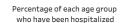
Rate per 100,000

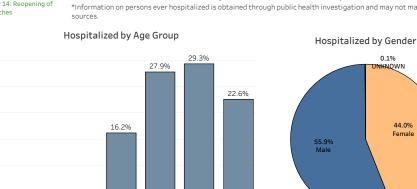
Ocean

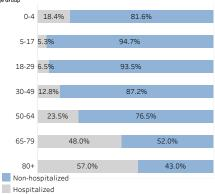












May 14: Reopening of earlier. construction and curbside pick up at non-essential

3.2%

18-29

30-49

50-64

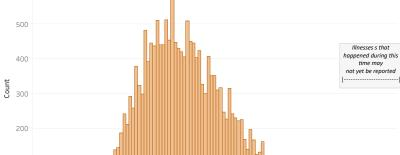
65-79

May 14: Reopening of

beaches

0.3%

5-17



*If illness onset date unknown the date of specimen collection or the date of NJDOH notification is used, whichever is

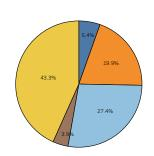
*Due to the time required to investigate a case, ther numbers may not match with other data sources (e.g. hospital survey or registry data).

*Data shows cumulative number of laboratory confirmed cases who were ever hospitalized.

*Information on persons ever hospitalized is obtained through public health investigation and may not match other data







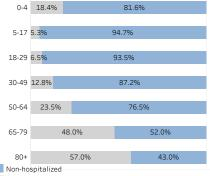


0.1%

44.0%

Female

© Mapbox © OSM





Rate per 100,000 by County

Sussex

100

Burlington

Atlantic

127

Hunterdon

Glouceste

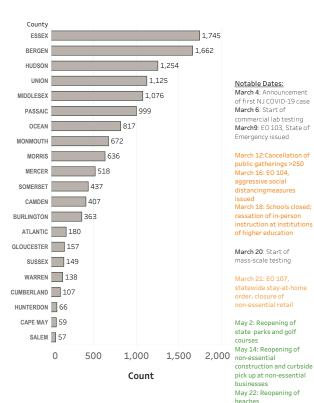
Cumberland

129

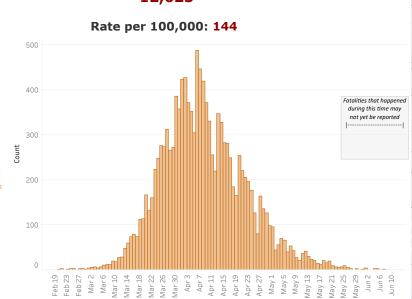
133

107

Ocean



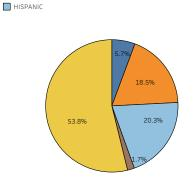


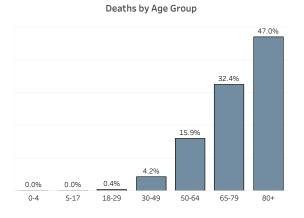


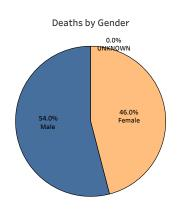


*This dashboard shows persons with laboratory-confirmed COVID-19 who have died. Some reports may be delayed due to when death certificates are finalized.



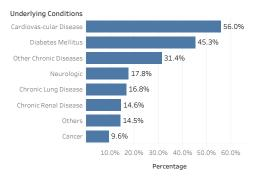






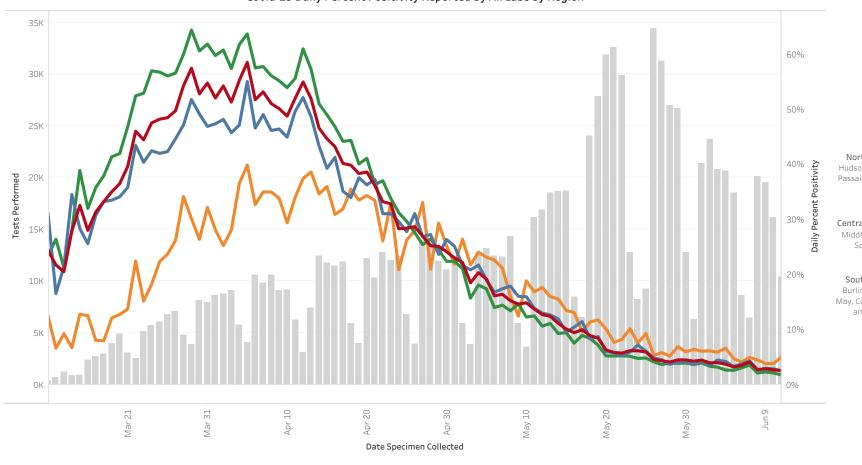
Rate per 100,000

Underlying conditions for Lab-confirmed COVID-19 associated deaths



*Other includes: mental, vision, speech, hearing and immunocompromised conditions. Note: Each case may have multiple conditions; thus, the sum of all condition counts is greater than the total number of deaths.

Covid-19 Daily Percent Positivity Reported by All Labs by Region



North Region: Bergen, Hudson, Hunterdon, Morris, Passaic, Sussex, Warren and Union counties.

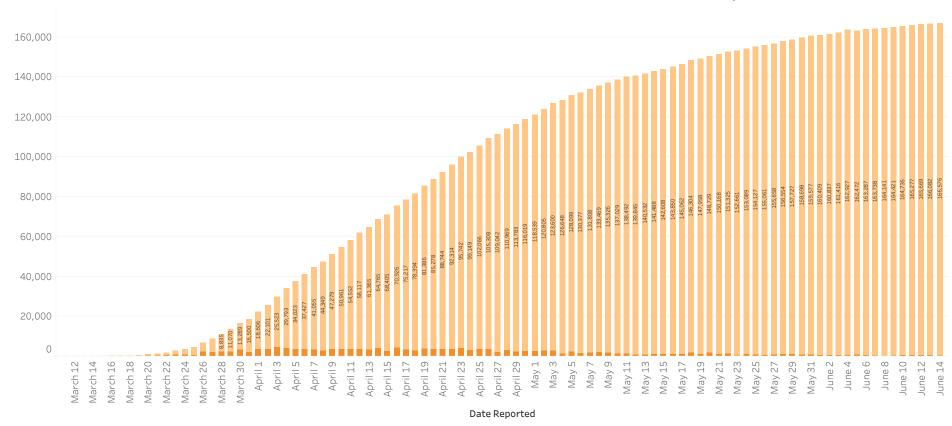
Central Region: Monmouth, Middlesex, Ocean, Mercer, Somerset counties.

South Region: Atlantic, Burlington, Camden, Cape May, Cumberland, Gloucester and Salem counties.

NJ- Percent Positivity Central- Percent Positivity North-Percent Positivity South-Percent Positivity Total Tests-New Jersey

^{**}The data are summarized based on <u>specimen collection date</u> using all PCR lab results.

New and Cumulative Total Number of COVID-19 Cases in New Jersey



Previously reported
New Cases