



Rate per 100,000 by County

Sussex

172

Warren

200

117 J 157

Hunterd&n)merset

Mercer

212

97

140

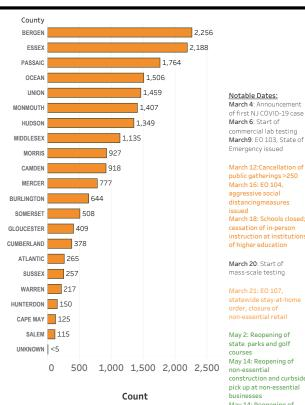
Monmouth

223

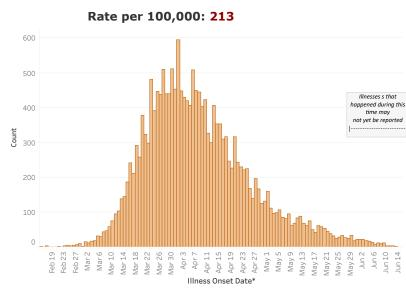
Rate per 100,000

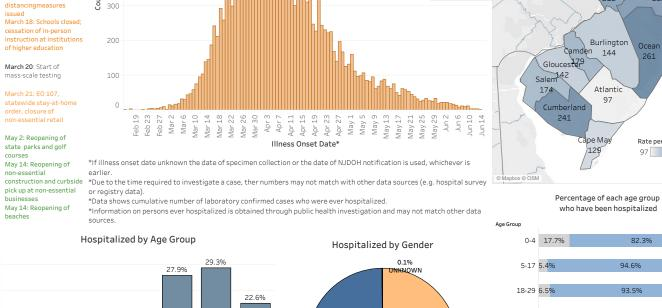
43.1%

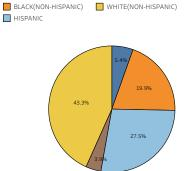
Ocean





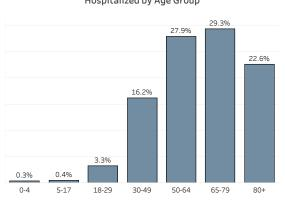


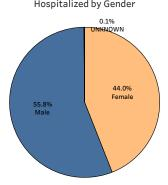


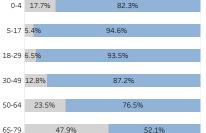



Hospitalized by Race/Ethnicity

ASIAN(NON-HISPANIC) OTHER(NON-HISPANIC)











Rate per 100,000 by County

Sussex

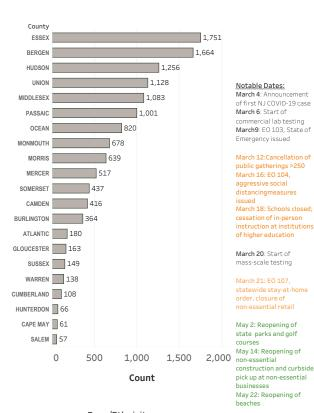
100

127

Hunterdon

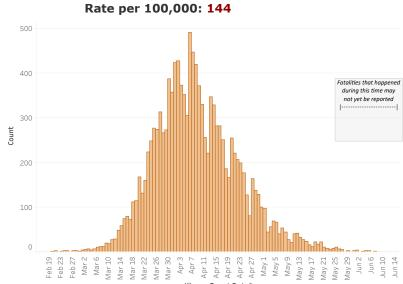
130

134



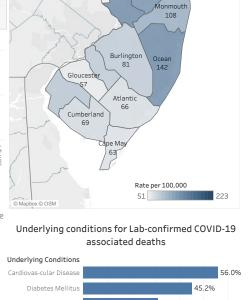






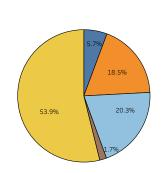


*This dashboard shows persons with laboratory-confirmed COVID-19 who have died. Some reports may be delayed due to when death certificates are finalized.

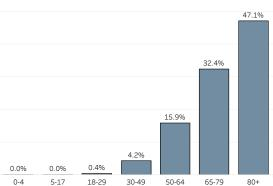








Deaths by Age Group



46.0% 54.0% Female

Deaths by Gender

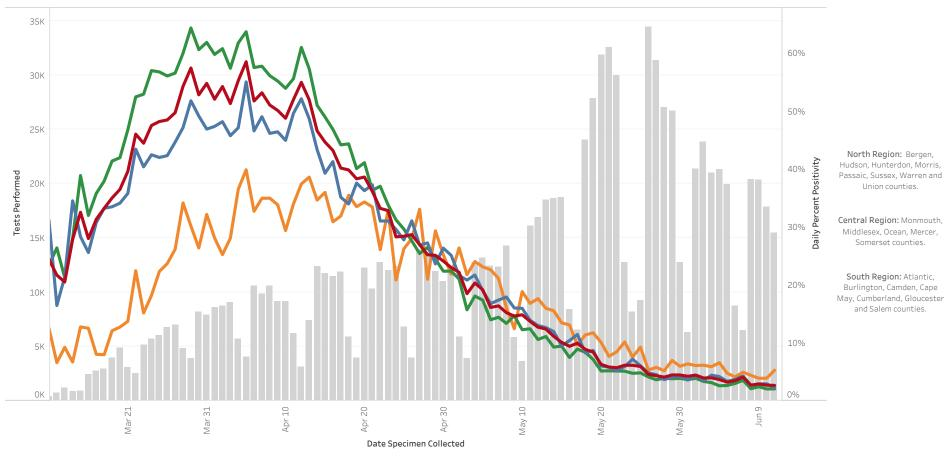
0.0%

Other Chronic Diseases Neurologi 16.8% Chronic Lung Disease Chronic Renal Disease 14.5% 10.0% 20.0% 30.0% 40.0% 50.0% 60.0%

*Other includes: mental, vision, speech, hearing and immunocompromised conditions. Note: Each case may have multiple conditions; thus, the sum of all condition counts is greater than the total number of deaths.

Percentage

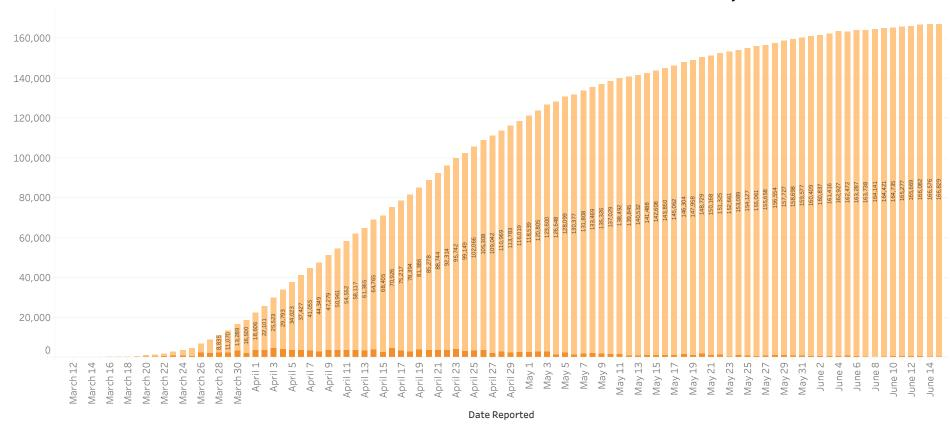
Covid-19 Daily Percent Positivity Reported by All Labs by Region



**The data are summarized based on <u>specimen collection date</u> using all PCR lab results.



New and Cumulative Total Number of COVID-19 Cases in New Jersey



Previously reported
New Cases