


Coronavirus Cases

Updated around 10:00 AM and 4:00 PM daily

Last updated: 3/28/2020 at 4:00 PM

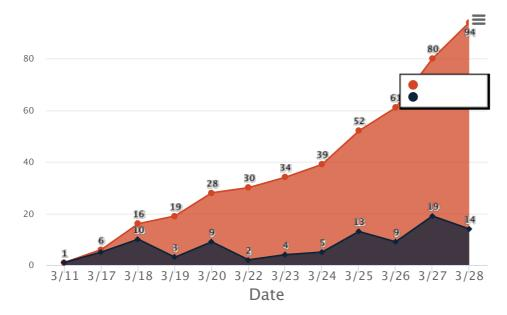


Positive Cases: Number of individuals who test positive for COVID-19 from state and private labs. **Negative Cases**: Number of individuals who test negative for COVID-19 from state and private labs.

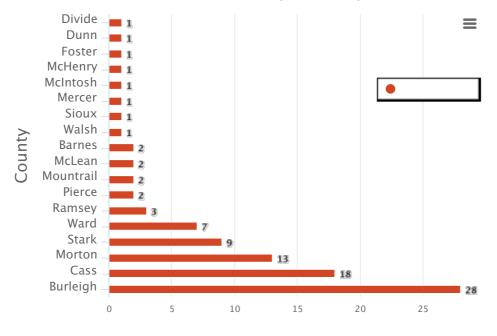
Total Tested: Number of people tested for COVID-19 infection at state and private labs. **Recovered**: Number of cases who tested positive and have since been released from isolation and are no longer contagious.

Hospitalized: Total number of positive cases who are currently or were hospitalized. **Deaths**: Number of individuals who died from their COVID-19 infection.

Trending Curve



Confirmed Positive Cases by County



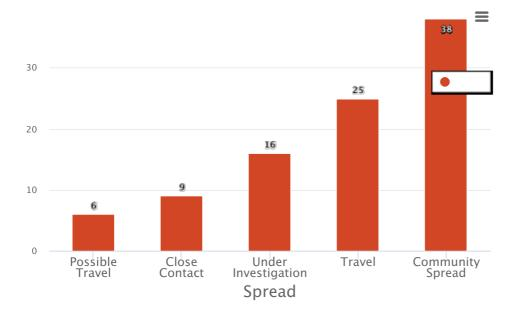
County Map

Use two fingers to zoom or scroll on mobile.

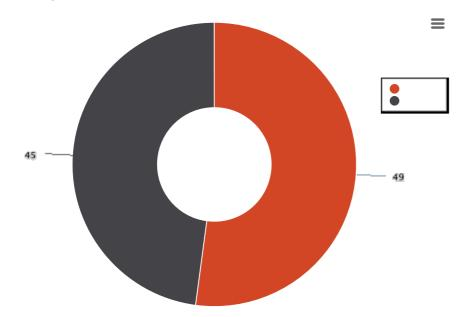
Source: ND Department Of Health • Created with Datawrapper

List of Total Tests and Positive Cases Per County

Source of Exposure



Cases by Gender



Cases by Age Group

