# **Coronavirus Cases**

#### Updated around 10:00 AM and 4:00 PM daily

Last updated: 3/29/2020 at 10:00 AM



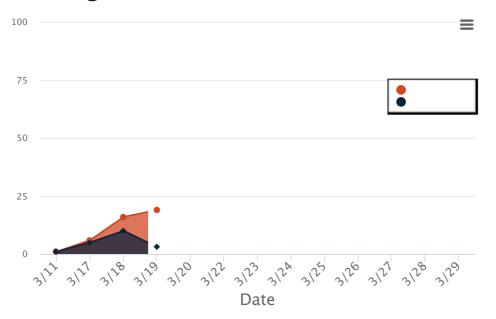
Positive Cases: Number of individuals who test positive for COVID-19 from state and private labs.

Negative Cases: Number of individuals who test negative for COVID-19 from state and private labs.

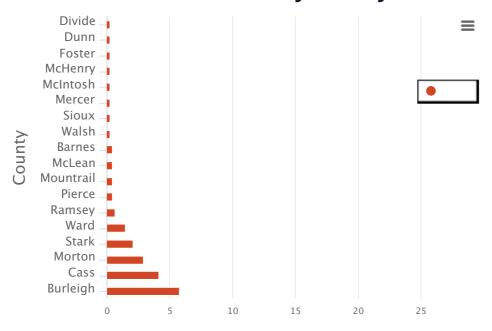
Total Tested: Number of people tested for COVID-19 infection at state and private labs. Recovered: Number of cases who tested positive and have since been released from isolation and are no longer contagious.

Hospitalized: Total number of positive cases who are currently or were hospitalized. Deaths: Number of individuals who died from their COVID-19 infection.

# **Trending Curve**



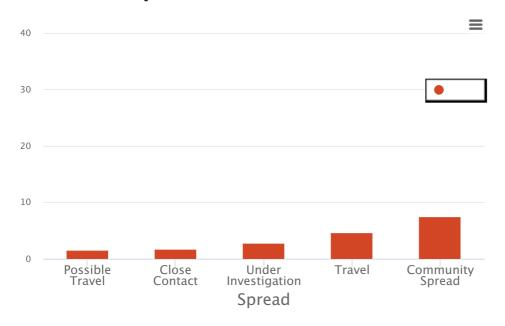
### **Confirmed Positive Cases by County**



# County Map Use two fingers to zoom or scroll on mobile.

List of Total Tests and Positive Cases Per County

# **Source of Exposure**



### **Cases by Gender**



 $\equiv$ 

### **Cases by Age Group**

