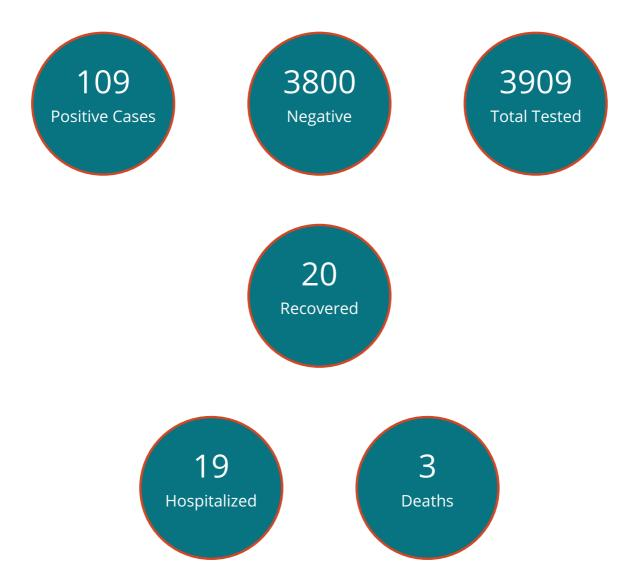


Coronavirus Cases

Updated around 10:00 AM and 4:00 PM daily

Last updated: 3/30/2020 at 4:00 PM



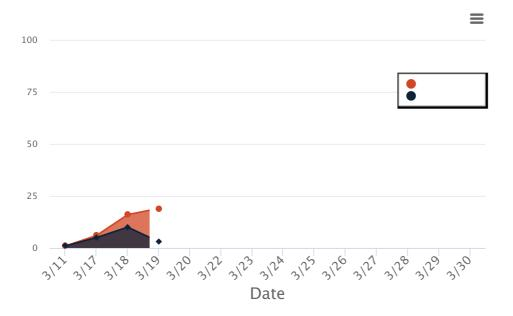
Positive Cases: Number of individuals who test positive for COVID-19 from state and private labs. **Negative Cases**: Number of individuals who test negative for COVID-19 from state and private labs.

Total Tested: Number of people tested for COVID-19 infection at state and private labs. **Recovered**: Number of cases who tested positive and have since been released from isolation and are no longer contagious.

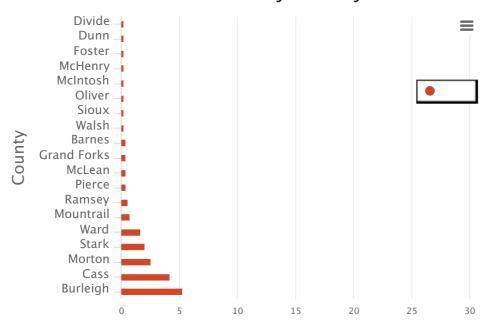
Hospitalized: Total number of positive cases who are currently or were hospitalized.

Deaths: Number of individuals who died from their COVID-19 infection.

Trending Curve



Confirmed Positive Cases by County

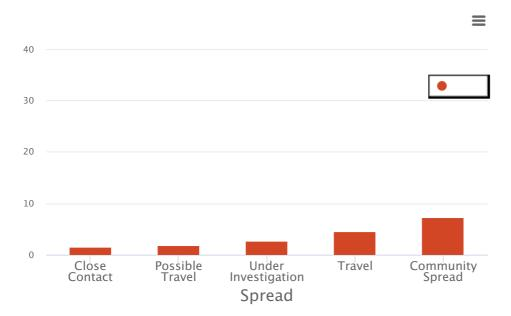


County Map

Use two fingers to zoom or scroll on mobile.

Source: ND Department Of Health • Created with Datawrapper

Source of Exposure



Cases by Gender



Cases by Age Group

