


Coronavirus Cases

NOTICE: The 3/31 10:00 AM update will be delayed by 15 - 30 minutes. We are working to update this page as soon as possible. Thank you for your patience.

Updated around 10:00 AM and 4:00 PM daily

Last updated: 3/30/2020 at 4:00 PM



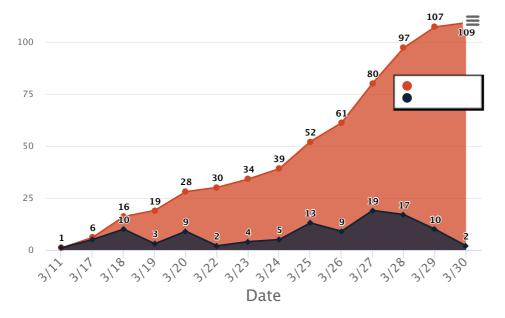
Positive Cases: Number of individuals who test positive for COVID-19 from state and private labs. **Negative Cases**: Number of individuals who test negative for COVID-19 from state and private labs.

Total Tested: Number of people tested for COVID-19 infection at state and private labs. **Recovered**: Number of cases who tested positive and have since been released from isolation and are no longer contagious.

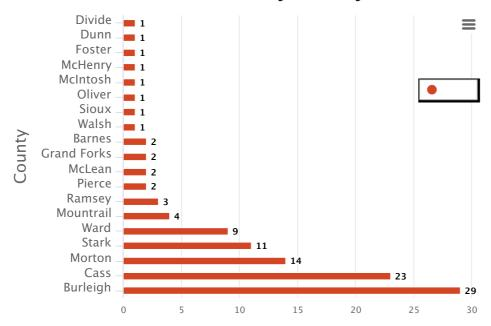
Hospitalized: Total number of positive cases who are currently or were hospitalized.

Deaths: Number of individuals who died from their COVID-19 infection.

Trending Curve



Confirmed Positive Cases by County



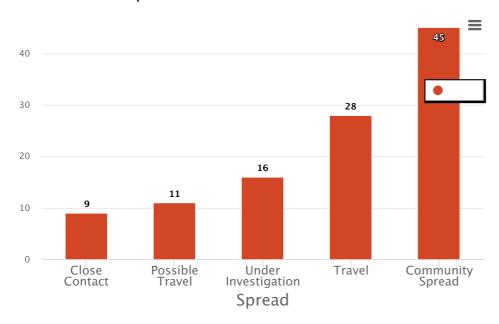
County Map

Use two fingers to zoom or scroll on mobile.

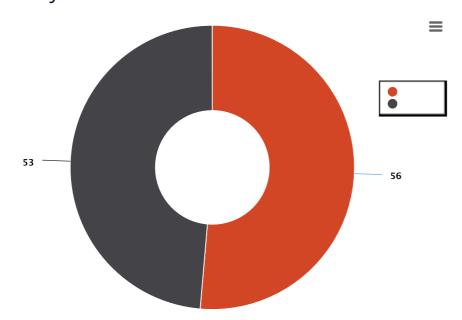
Source: ND Department Of Health • Created with Datawrapper

+

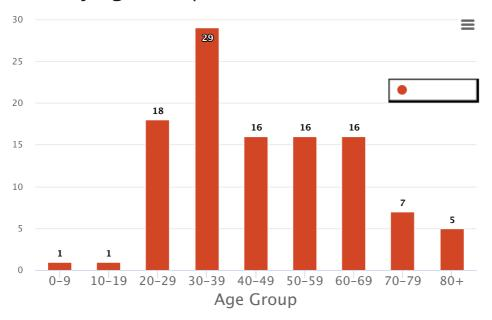
Source of Exposure



Cases by Gender



Cases by Age Group



Copyright © 2019 North Dakota Department of

<u>Health</u>

600 East Boulevard Ave Bismarck, ND 58505-0200

Phone: 701-328-2372 <u>Contact Us</u>

Intranet

Accessibility | Contact | Disclaimer | Privacy Policy | Security Policy











Feedback (+)