

## **Coronavirus Cases**

#### Updated around 10:00 AM and 4:00 PM daily

Last updated: 4/1/2020 at 4:02 PM



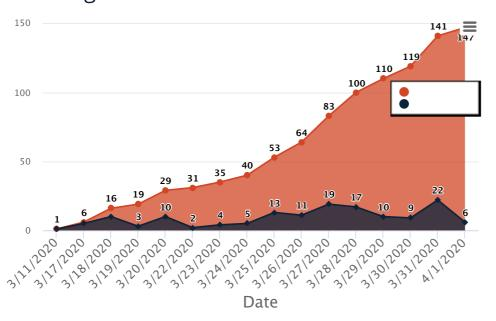
**Positive Cases**: Number of individuals who test positive for COVID-19 from state and private labs. **Negative Cases**: Number of individuals who test negative for COVID-19 from state and private labs.

**Total Tested**: Number of people tested for COVID-19 infection at state and private labs. **Recovered**: Number of cases who tested positive and have since been released from isolation and are no longer contagious.

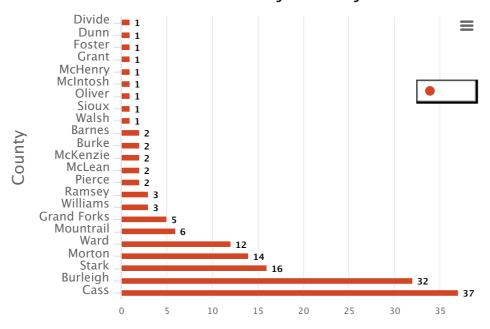
**Hospitalized**: Total number of positive cases who are currently or were hospitalized.

**Deaths**: Number of individuals who died from their COVID-19 infection.

#### **Trending Curve**



### Confirmed Positive Cases by County

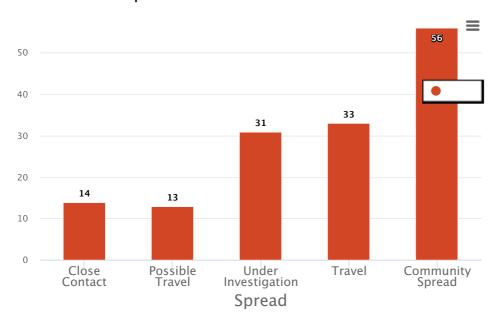


### **County Map**

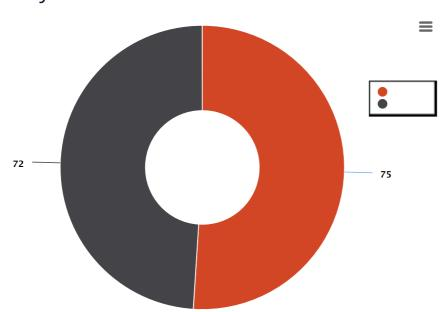
Use two fingers to zoom or scroll on mobile.

Source: ND Department Of Health • Created with Datawrapper

# Source of Exposure



# Cases by Gender



### Cases by Age Group

