

# Coronavirus Cases

**REPORTING CHANGE:** Numbers will now be updated once a day at 11 AM. This allows the Department of Health to investigate individuals who test positive before reporting to the public, reducing the number of necessary corrections.

## Updated around 11:00 AM daily

Last updated: 4/2/2020 at 10:56 AM



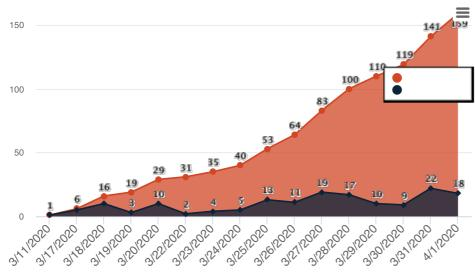
**Positive Cases**: Number of individuals who test positive for COVID-19 from state and private labs. **Negative Cases:** Number of individuals who test negative for COVID-19 from state and private labs.

**Total Tested**: Number of people tested for COVID-19 infection at state and private labs. **Recovered**: Number of cases who tested positive and have since been released from isolation

and are no longer contagious.

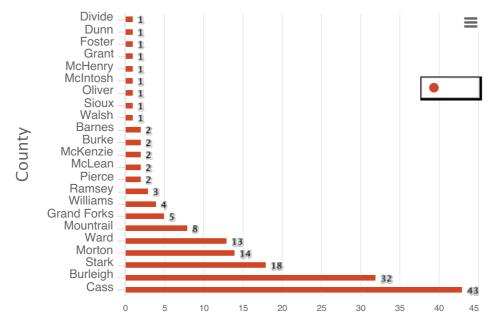
**Hospitalized**: Total number of positive cases who are currently or were hospitalized. **Deaths**: Number of individuals who died from their COVID-19 infection.

### Trending Curve



Date

#### Confirmed Positive Cases by County



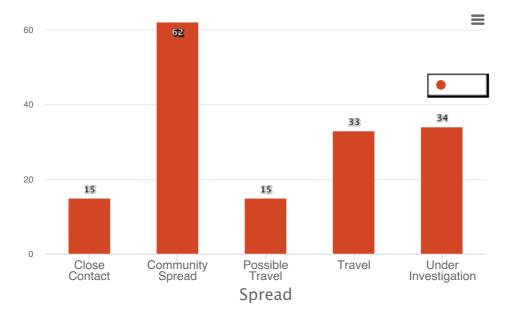
#### County Map

Use two fingers to zoom or scroll on mobile.

Source: ND Department Of Health • Created with Datawrapper

List of Total Tests and Positive Cases Per County

## Source of Exposure



Cases by Gender

# Cases by Age Group

