

## Coronavirus Cases

**REPORTING CHANGE:** Numbers will now be updated once a day at 11 AM. This allows the Department of Health to investigate individuals who test positive before reporting to the public, reducing the number of necessary corrections.

#### Updated around 11:00 AM daily

Last updated: 4/3/2020 at 11:00 AM



**Positive Cases**: Number of individuals who test positive for COVID-19 from state and private labs. **Negative Cases**: Number of individuals who test negative for COVID-19 from state and private labs.

**Total Tested**: Number of people tested for COVID-19 infection at state and private labs. **Recovered**: Number of cases who tested positive and have since been released from isolation and are no longer contagious.

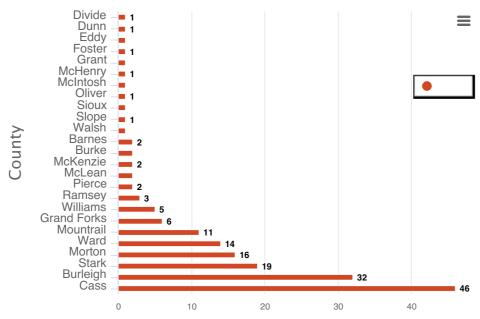
**Hospitalized**: Total number of positive cases who are currently or were hospitalized.

**Deaths**: Number of individuals who died from their COVID-19 infection.

#### **Trending Curve**



### Confirmed Positive Cases by County



## **County Map**

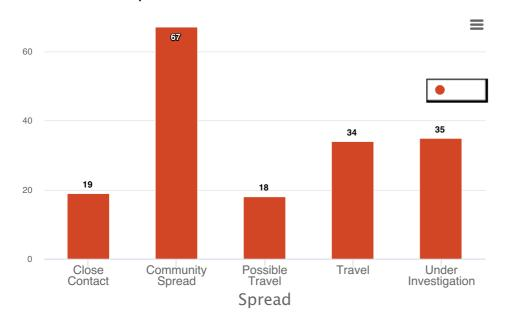
Use two fingers to zoom or scroll on mobile.

Source: ND Department Of Health • Created with Datawrapper

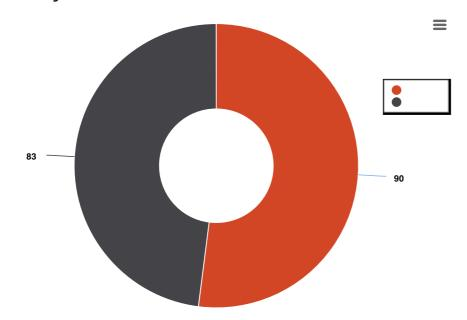
List of Total Tests and Positive Cases Per County

+

# Source of Exposure



# Cases by Gender



### Cases by Age Group

