

## Coronavirus Cases

#### Updated around 11:00 AM daily

Last updated: 4/5/2020 at 10:51 AM



**Positive Cases**: Number of individuals who test positive for COVID-19 from state and private labs. **Negative Cases**: Number of individuals who test negative for COVID-19 from state and private labs.

**Total Tested**: Number of people tested for COVID-19 infection at state and private labs. **Recovered**: Number of cases who tested positive and have since been released from isolation and are no longer contagious.

**Currently Hospitalized**: Number of individuals currently hospitalized. These numbers are updated as they're reported to us through the Health Information Network and hospital reporting. There may be delays in reporting.

**Total Hospitalized**: Total number of positive cases who are currently or were hospitalized, including individuals who have passed away.

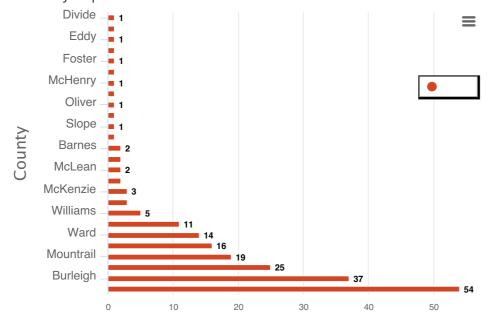
**Deaths**: Number of individuals who died from their COVID-19 infection.

## **Trending Curve**



## Confirmed Positive Cases by County

Some county names are hidden to prevent text overlap. Tap or hover over bar to see county name. Alternatively, see county map or table below.



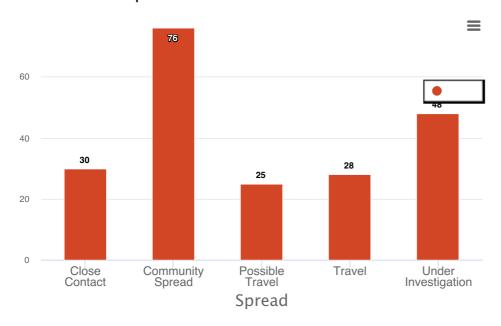
## **County Map**

Use two fingers to zoom or scroll on mobile.

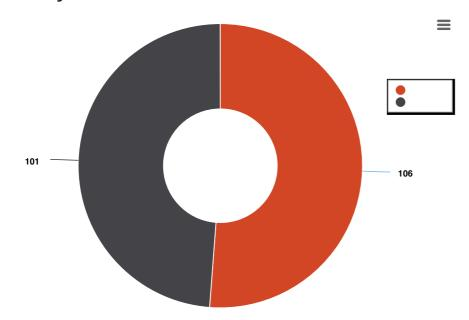
Source: ND Department Of Health • Created with Datawrapper

List of Total Tests and Positive Cases Per County

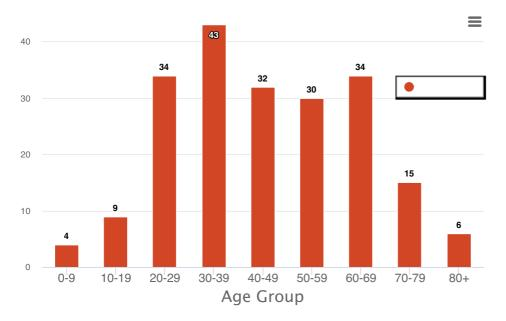
# Source of Exposure



# Cases by Gender



# Cases by Age Group



#### Copyright © 2019 North Dakota Department of

<u>Health</u>

600 East Boulevard Ave Bismarck, ND 58505-0200

Phone: 701-328-2372

<u>Contact Us</u>

**Intranet** 

Accessibility | Contact | Disclaimer | Privacy Policy | Security Policy











Feedback (+)