

## Coronavirus Cases

#### Updated around 11:00 AM daily

Last updated: 4/8/2020 at 11:54 AM



**Positive Cases**: Number of individuals who test positive for COVID-19 from state and private labs. **Negative Cases**: Number of individuals who test negative for COVID-19 from state and private labs.

**Total Tested**: Number of people tested for COVID-19 infection at state and private labs. **Recovered**: Number of cases who tested positive and have since been released from isolation and are no longer contagious.

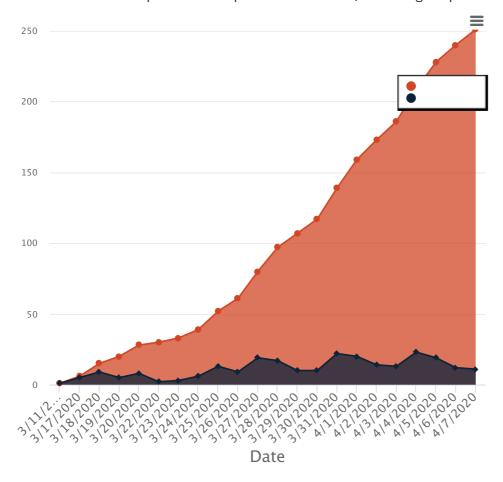
**Currently Hospitalized**: Number of individuals currently hospitalized. These numbers are updated as they're reported to us through the Health Information Network and hospital reporting. There may be delays in reporting.

**Total Hospitalized**: Total number of positive cases who are currently or were hospitalized, including individuals who have passed away.

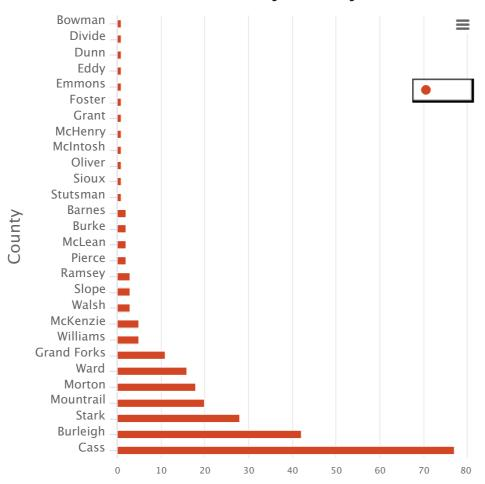
**Deaths**: Number of individuals who died from their COVID-19 infection.

#### **Trending Curve**

Best viewed on desktop or in landscape mode on mobile (i.e. holding the phone sideways)



#### Confirmed Positive Cases by County

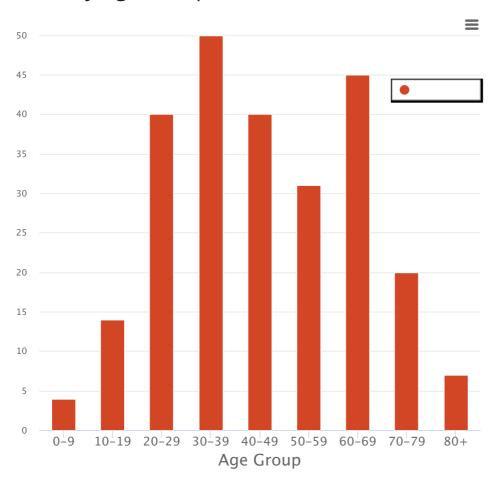


### **County Map**

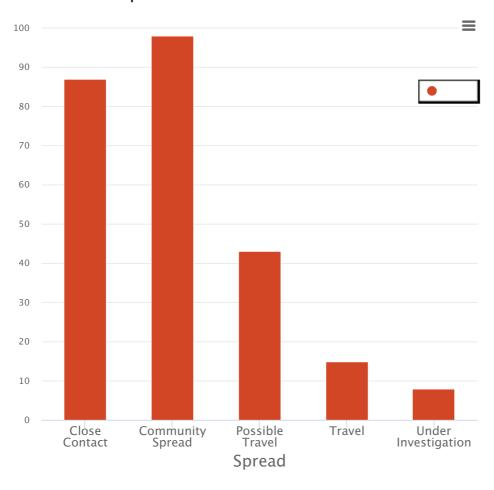
Use two fingers to zoom or scroll on mobile.

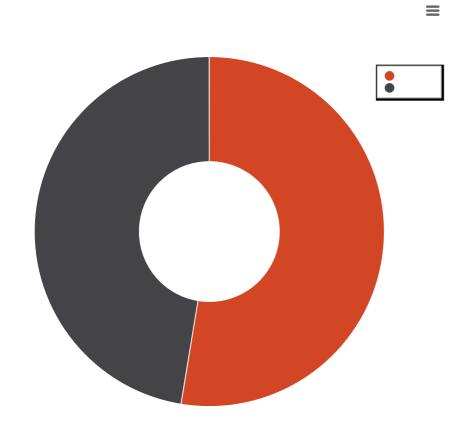
Source: ND Department Of Health • Created with Datawrapper

# Cases by Age Group



# Source of Exposure





#### PENDING 4/8 UPDATE - Source of Exposure by County

If the number of cases isn't visible, click or tap to show number.

#### Copyright © 2019 North Dakota Department of

Contact Us

<u>Intranet</u>











Feedback (+)