

## Coronavirus Cases

#### Updated around 11:00 AM daily

Last updated: 4/10/2020 at 11:10 AM



**Positive Cases**: Number of individuals who test positive for COVID-19 from state and private labs. **Negative Cases**: Number of individuals who test negative for COVID-19 from state and private labs.

**Total Tested**: Number of people tested for COVID-19 infection at state and private labs. **Recovered**: Number of cases who tested positive and have since been released from isolation and are no longer contagious.

**Currently Hospitalized**: Number of individuals currently hospitalized. These numbers are updated as they're reported to us through the Health Information Network and hospital reporting. There may be delays in reporting.

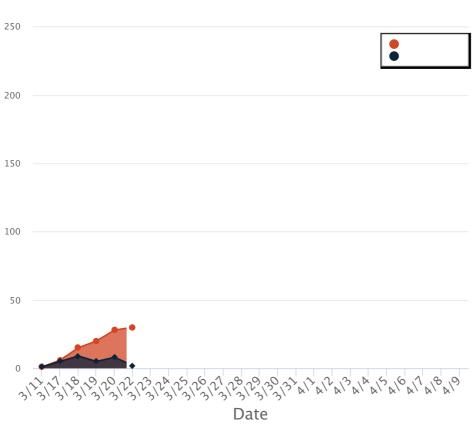
**Total Hospitalized**: Total number of positive cases who are currently or were hospitalized, including individuals who have passed away.

**Deaths**: Number of individuals who died from their COVID-19 infection.

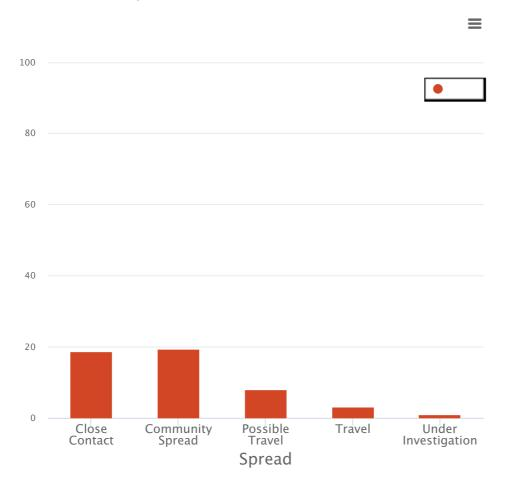
## **Trending Curve**

Best viewed on desktop or in landscape mode on mobile (i.e. holding the phone sideways)





## Source of Exposure



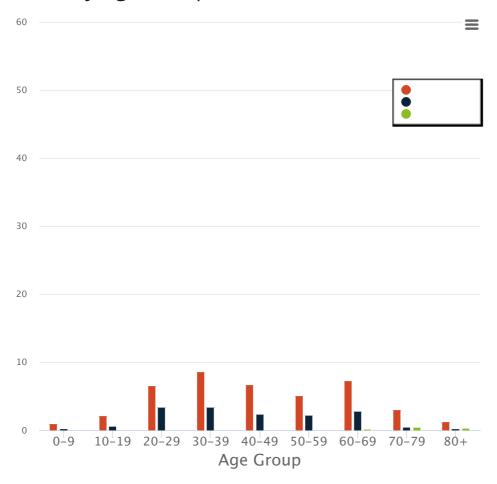
# Cases by Gender



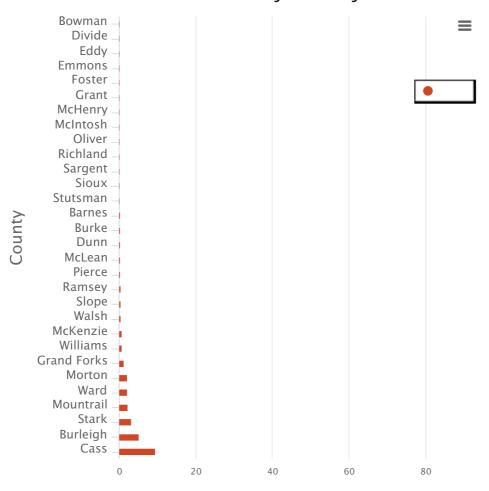




## Cases by Age Group



#### Confirmed Positive Cases by County



## **County Map**

Use two fingers to zoom or scroll on mobile.



#### Copyright © 2019 North Dakota Department of

<u>Health</u>

600 East Boulevard Ave Bismarck, ND 58505-0200

Phone: 701-328-2372

<u>Contact Us</u>

<u>Intranet</u>

<u>Accessibility</u> | <u>Contact</u> | <u>Disclaimer</u> | <u>Privacy Policy</u> | <u>Security Policy</u>









