

# Coronavirus Cases

#### Updated around 11:00 AM daily

Last updated: 4/11/2020 at 11:00 AM



**Positive Cases**: Number of individuals who test positive for COVID-19 from state and private labs. **Negative Cases**: Number of individuals who test negative for COVID-19 from state and private labs.

**Total Tested**: Number of people tested for COVID-19 infection at state and private labs. **Recovered**: Number of cases who tested positive and have since been released from isolation and are no longer contagious.

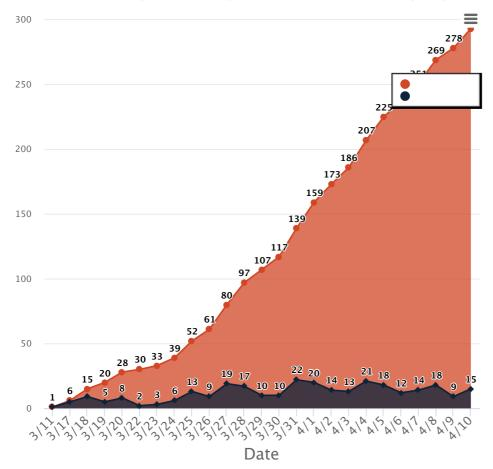
**Currently Hospitalized**: Number of individuals currently hospitalized. These numbers are updated as they're reported to us through the Health Information Network and hospital reporting. There may be delays in reporting.

**Total Hospitalized**: Total number of positive cases who are currently or were hospitalized, including individuals who have passed away.

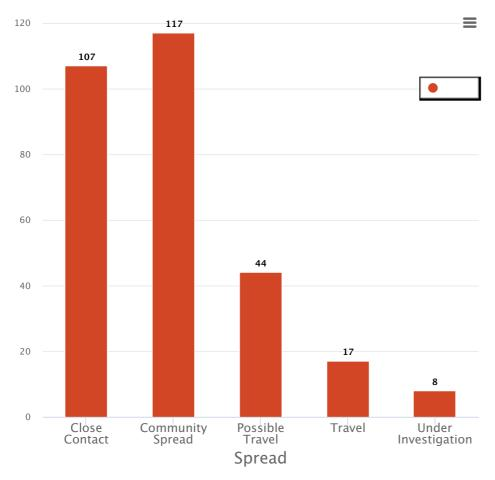
**Deaths**: Number of individuals who died from their COVID-19 infection.

### Trending Curve

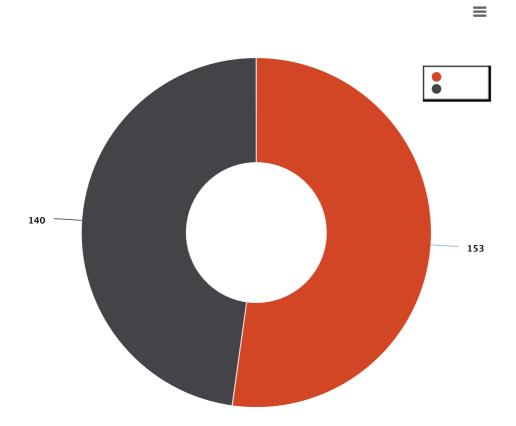
Best viewed on desktop or in landscape mode on mobile (i.e. holding the phone sideways)



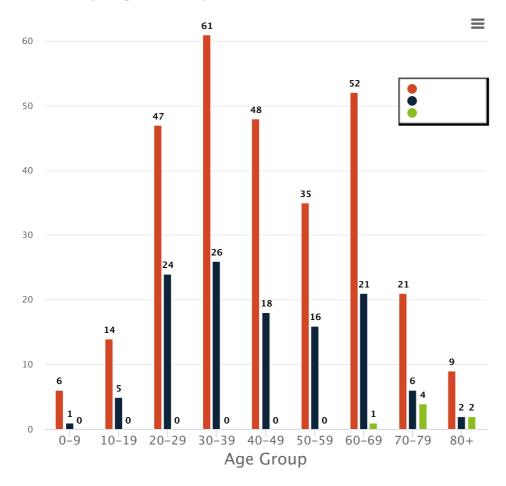
### Source of Exposure



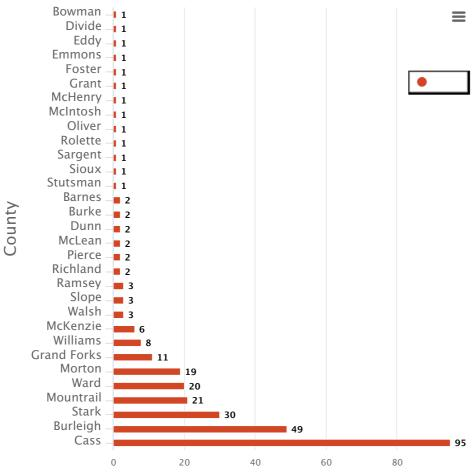
## Cases by Gender



Cases by Age Group



#### Confirmed Positive Cases by County



#### County Map

Use two fingers to zoom or scroll on mobile.

Source: ND Department Of Health • Created with Datawrapper

By County - Total Tests, Positives, and Negatives

By County - Source of Exposure

+

