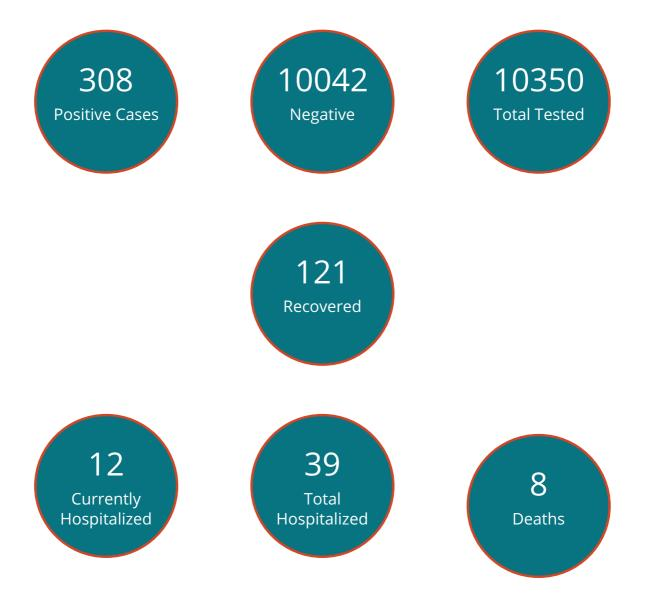


Coronavirus Cases

Updated around 11:00 AM daily

Last updated: 4/12/2020 at 10:58 AM



Positive Cases: Number of individuals who test positive for COVID-19 from state and private labs. **Negative Cases**: Number of individuals who test negative for COVID-19 from state and private labs.

Total Tested: Number of people tested for COVID-19 infection at state and private labs. **Recovered**: Number of cases who tested positive and have since been released from isolation and are no longer contagious.

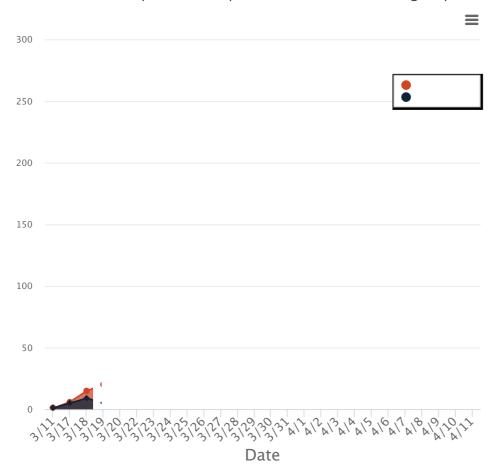
Currently Hospitalized: Number of individuals currently hospitalized. These numbers are updated as they're reported to us through the Health Information Network and hospital reporting. There may be delays in reporting.

Total Hospitalized: Total number of positive cases who are currently or were hospitalized, including individuals who have passed away.

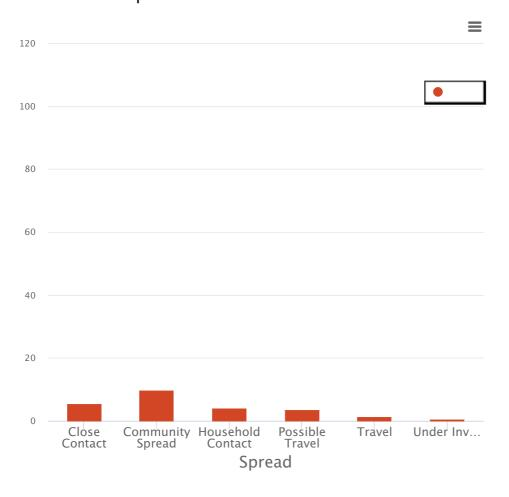
Deaths: Number of individuals who died from their COVID-19 infection.

Trending Curve

Best viewed on desktop or in landscape mode on mobile (i.e. holding the phone sideways)



Source of Exposure

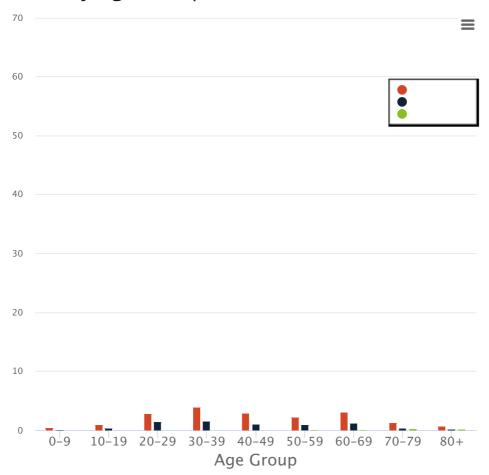


Cases by Gender

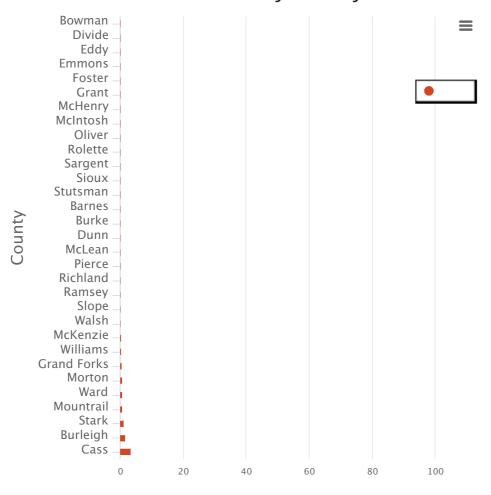




Cases by Age Group



Confirmed Positive Cases by County



County Map

Use two fingers to zoom or scroll on mobile.

Source: ND Department Of Health • Created with Datawrapper



Copyright © 2019 North Dakota Department of

<u>Health</u>

600 East Boulevard Ave Bismarck, ND 58505-0200

Phone: 701-328-2372

<u>Contact Us</u>

<u>Intranet</u>

<u>Accessibility</u> | <u>Contact</u> | <u>Disclaimer</u> | <u>Privacy Policy</u> | <u>Security Policy</u>









