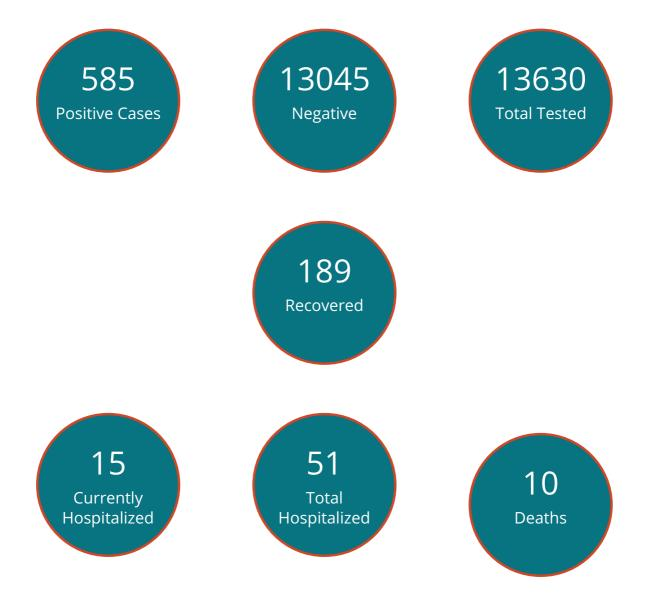


# **Coronavirus Cases**

### Updated around 11:00 AM daily

Last updated: 4/19/2020 at 11:00 AM



**Positive Cases**: Number of individuals who test positive for COVID-19 from state and private labs. **Negative Cases**: Number of individuals who test negative for COVID-19 from state and private labs.

**Total Tested**: Number of people tested for COVID-19 infection at state and private labs. **Recovered**: Number of cases who tested positive and have since been released from isolation and are no longer contagious.

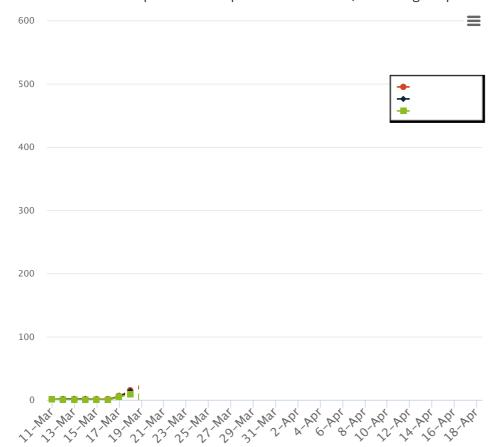
**Currently Hospitalized**: Number of individuals currently hospitalized. These numbers are updated as they're reported to us through the Health Information Network and hospital reporting. There may be delays in reporting.

**Total Hospitalized**: Total number of positive cases who are currently or were hospitalized, including individuals who have passed away.

**Deaths**: Number of individuals who died with COVID-19.

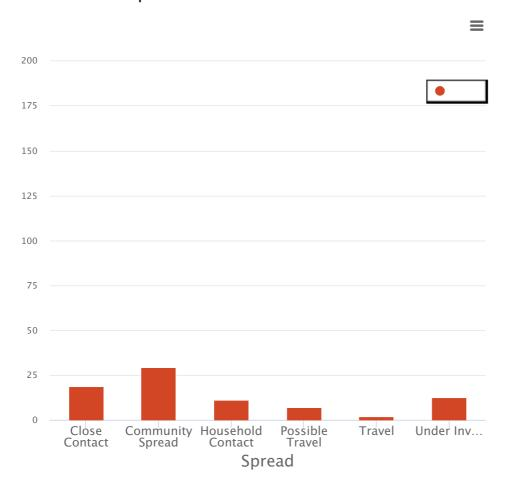
### **Trending Curve**

Best viewed on desktop or in landscape mode on mobile (i.e. holding the phone sideways)



Date

# Source of Exposure



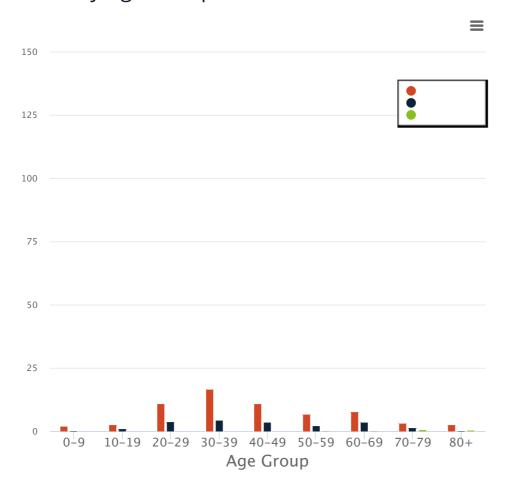
# Cases by Gender





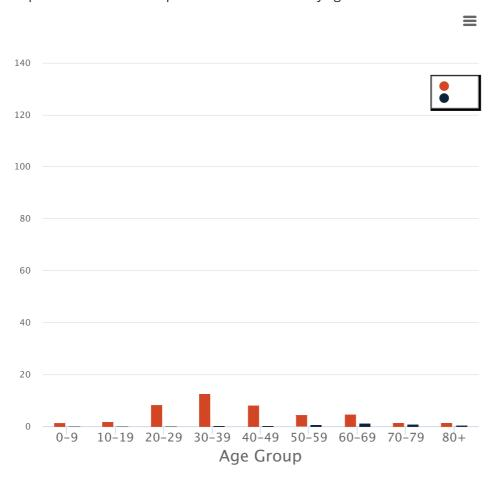


# Cases by Age Group

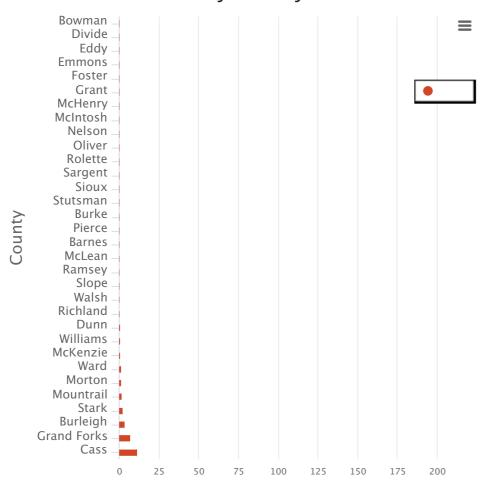


# Hospitalized by age group

People who have been hospitalized with COVID-19 by age.



# **Total Positive Cases by County**



# **County Map**

Use two fingers to zoom or scroll on mobile.

Source: ND Department Of Health • Created with Datawrapper

By County - Total Tests, Positives, and Negatives

4

By County - Source of Exposure

+



# Copyright © 2019 North Dakota Department of Health 600 East Boulevard Ave Bismarck, ND 58505-0200 Phone: 701-328-2372 Contact Us Intranet Accessibility | Contact | Disclaimer | Privacy Policy | Security Policy Dakota | Health Be Legendary.\*\* If I

Feedback (+)