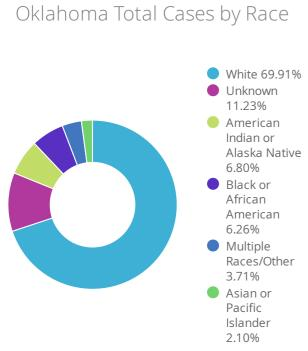
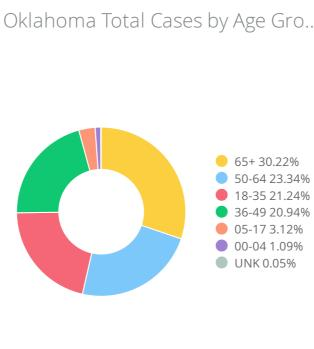
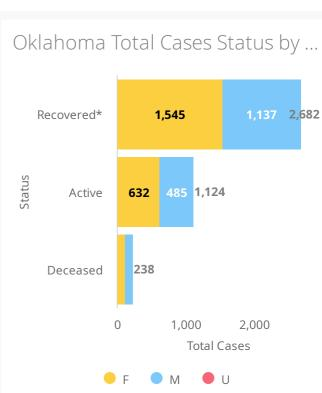
COVID-19 Cases - Main Page			
OK Sullillary	UN Cases	טה שבמנווט	ON RECOVETED
Cases Updated As Of:	4,044	238	2,682
2020-05-04	↑ 72 _{DoD*}	O _{DoD*}	↑ 47 _{DoD*}
บว วนเบเเลเช	US Cases	US DEallis	US RECOVETEU
Cases Updated As Of:	1,158,040	67,682	180,152
2020-05-03	↑ 25,501 _{DoD*}	↑ 1,313 _{DoD*}	↑ 4,770 _{DoD*}
Oklahoma Case Status by Date of Onset		Oklahoma Cumulative Cases by Date Reported	
150 125 100 75 50 25 0 Mar 9 Mar 23 Apr 6 Apr 20 May 4 Date of Onset is the Date Symptoms are First Reported • Active • Deceased • Recovered* • Trend Line****		4,000 3,000 2,000 1,000 Mar 16 Mar 30 Apr 13 Apr 27 Running total of the number of cases reported to-date ◆ Cases ◆ Deaths ◆ Recovered* ◆ Ever Hospitalized	
Oklahoma Total Cases by Race Oklahoma Total Cases by Age Gro Oklahoma Total Cases Status by			







View Data by CountyView Data by CityView Data by ZipView Data for Confirmed CasesView Data for DeathsView Data for RecoveriesSymptom TrackerPersonal Protective and Hospital EquipmentOSDH District BreakoutView Data DownloadsView Data Downloads

DoD* indicate the delta († 1) or rate of change (%) over the past 24 hours only.

**Data shown are preliminary and subject to change as additional information is obtained.

Race/Ethnicity containing missing data is bucketed into the unknown category.

*Recovered: currently not hospitalized or deceased and 14 days after onset/report. Recoveries calculated beginning on 4/6/2020.

***Other: Contains Missing, Unknown, Small Cities, Towns or Zip Codes (<100 population)

Trend Line*** is a 7 day rolling average of the number of the confirmed cases by date of symptom