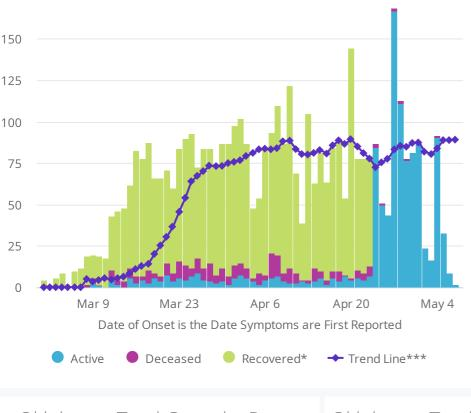
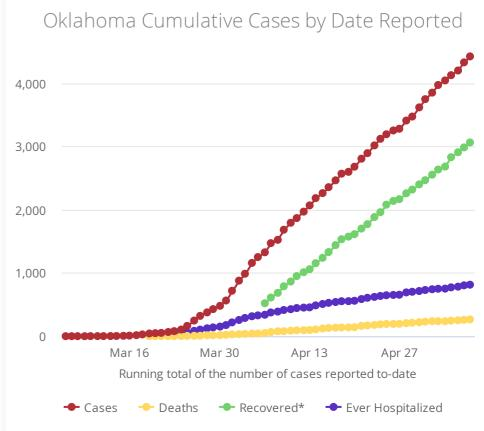
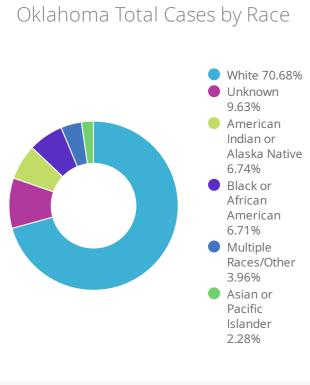
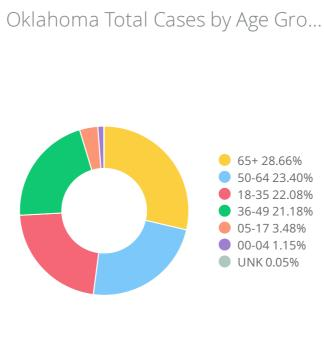
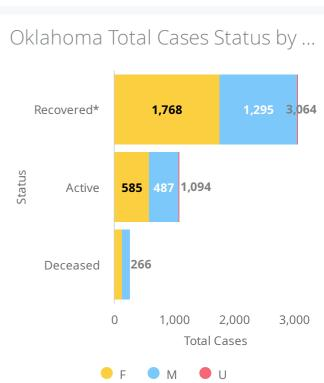
COVID-19 Cases - Main Page				
OK Sullillary	UN CASES	טע הבמנווף	טת הבנטיפובט	
Cases Updated As Of:	4,424	266	3,064	
2020-05-08	↑ 94 _{DoD*}	↑ 6 DoD*	↑ 79 _{DoD*}	
บว วนเบเนสาy	U3 Cases	טט שבמנווט	US RECOVETEU	
Cases Updated As Of: 2020-05-07	1,257,023 ↑ 28,420 DoD*	75,662 ↑ 2,231 _{DoD*}	195,036 ↑ 5,126 dod*	
Oklahoma Case Status by Date of Onset		Oklahoma Cumulative Cases by Date Reported		
150 125 100 75		4,000 — 3,000 — 2,000 —	SARRAGE AND	
25			1,000	











View Data by County View Data for **Confirmed Cases**

View Data by City

View Data for Deaths

View Data for Recoveries

View Data by Zip

Symptom Tracker

Personal Protective and Hospital Equipment

OSDH District Breakout

View Data Downloads

DoD* indicate the delta († \downarrow) or rate of change (%) over the past 24 hours only.

**Data shown are preliminary and subject to change as additional information is obtained.

 ${\it Race/Ethnicity\ containing\ missing\ data\ is\ bucketed\ into\ the\ unknown\ category.}$

*Recovered: currently not hospitalized or deceased and 14 days after onset/report. Recoveries calculated beginning on 4/6/2020.

***Other: Contains Missing, Unknown, Small Cities, Towns or Zip Codes (<100 population)

Trend Line*** is a 7 day rolling average of the number of the confirmed cases by date of symptom