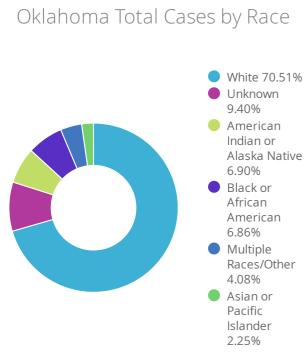
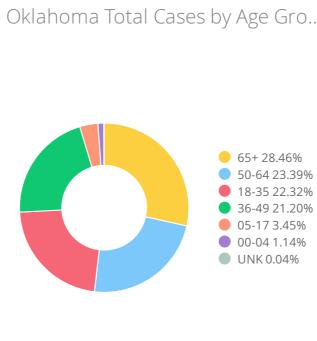
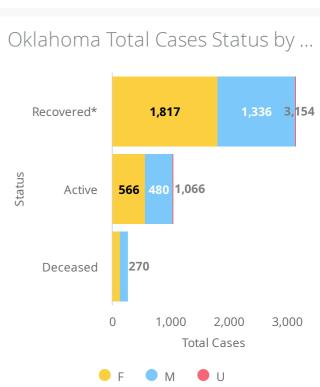
Cases Updated As Of: $4,490$ 270 $3,154$ $2020-05-09$ $\uparrow 66 \text{ dod*}$ $\uparrow 4 \text{ dod*}$ $\uparrow 90 \text{ dod}$	eu
2020-05-09	
	*
US SUITITIATY US CASES US DEALTIS US RECOVER	eu
Cases Updated As Of: 1,283,929 77,180 198,993 2020-05-08 ↑ 26,906 dod* ↑ 1,518 dod* ↑ 3,957 d	
Oklahoma Case Status by Date of Onset Oklahoma Cumulative Cases by Date Rep 4,000 3,000 2,000	oorted
O Mar 9 Mar 23 Apr 6 Apr 20 May 4 Date of Onset is the Date Symptoms are First Reported Active Deceased Recovered* Trend Line*** Oklahoma Total Cases by Race Oklahoma Total Cases by Race Oklahoma Total Cases Sta	e alized







View Data by CountyView Data by CityView Data by ZipView Data for Confirmed CasesView Data for DeathsView Data for RecoveriesSymptom TrackerPersonal Protective and Hospital EquipmentOSDH District BreakoutView Data DownloadsView Data Downloads

**Data shown are preliminary and subject to change as additional information is obtained.

Race/Ethnicity containing missing data is bucketed into the unknown category.

*Recovered: currently not hospitalized or deceased and 14 days after onset/report. Recoveries calculated beginning on 4/6/2020.

***Other: Contains Missing, Unknown, Small Cities, Towns or Zip Codes (<100 population)

Trend Line*** is a 7 day rolling average of the number of the confirmed cases by date of symptom