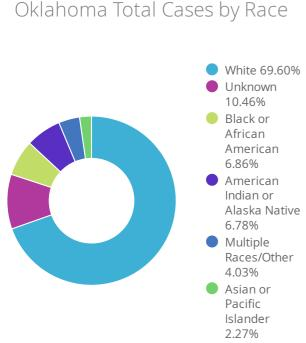
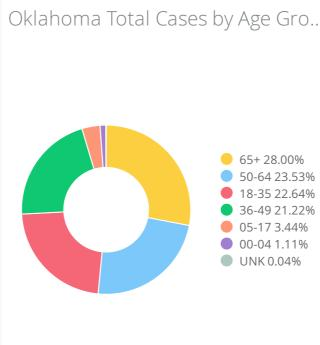
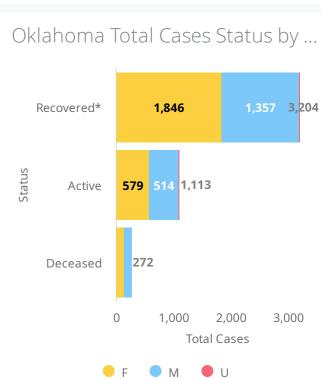
COVID-19 Cases - Main Page			
UN Sullillary	UN LASES	טע הפנווס	ON RECOVETED
Cases Updated As Of:	4,589	272	3,204
2020-05-10	↑ 99 _{DoD*}	↑ 2 DoD*	↑ 50 DoD*
US Summary	US Cases	US DEGLIIS	US RECOVETEU
Cases Updated As Of:	1,309,550	78,795	212,534
2020-05-09	↑ 25,621 _{DoD*}	↑ 1,615 DoD*	↑ 13,541 _{DoD*}
Oklahoma Case Status by Date of Onset		Oklahoma Cumulative Cases by Date Reported	
4,000 3,000 2,000 1,000 Mar 9 Mar 23 Apr 6 Apr 20 May 4 Date of Onset is the Date Symptoms are First Reported Active Deceased Recovered* Trend Line*** Active Deceased Recovered* Ever Hospitalized			nber of cases reported to-date
Oklahoma Total Cases by Race Oklahoma Total Cases by Age Gro Oklahoma Total Cases Status by			
14	hita 60 60%		







View Data by County

View Data by City

View Data for
Confirmed Cases

Personal Protective and
Hospital Equipment

View Data for Recoveries

Personal Protective and
View Data Downloads

DoD* indicate the delta († 4) or rate of change (%) over the past 24 hours only.

**Data shown are preliminary and subject to change as additional information is obtained.

Race/Ethnicity containing missing data is bucketed into the unknown category.

*Recovered: currently not hospitalized or deceased and 14 days after onset/report. Recoveries calculated beginning on 4/6/2020.

***Other: Contains Missing, Unknown, Small Cities, Towns or Zip Codes (<100 population)

Trend Line*** is a 7 day rolling average of the number of the confirmed cases by date of symptom