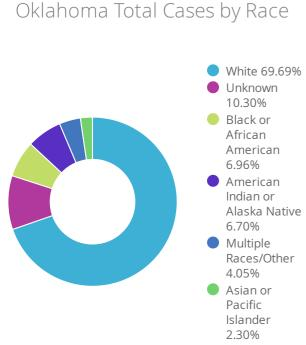
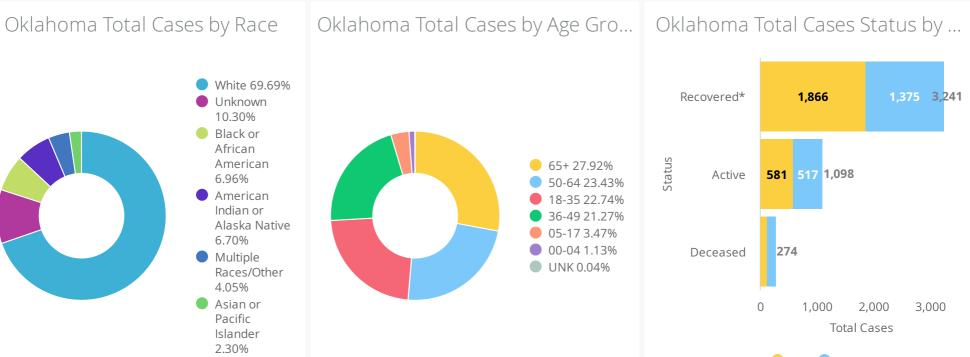
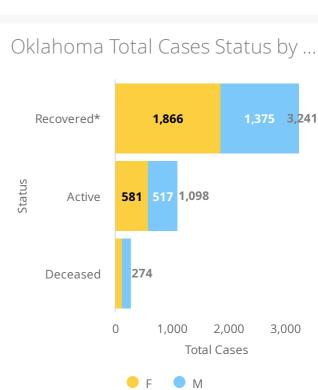
ON Sullilliary	UN CASES	OK Deatily	ON RECOVERED
Cases Updated As Of:	4,613	274	3,241
2020-05-11	↑ 24 _{DoD*}	↑ 2 DoD*	↑ 37 _{DoD*}
บว วนเบเเสเy	US CASES	บว กะชนเว	US RELUVETEU
Cases Updated As Of:	1,329,260	79,526	216,169
2020-05-10	↑ 19,710 _{DoD*}	↑ 731 _{DoD*}	↑ 3,635 DoD*
Oklahoma Case Sta	tus by Date of Onset	Oklahoma Cumulativ	e Cases by Date Reported
	.	4,000	and the same of th
and the second		3,000	Market Ma
		1,000	A STATE OF THE STA
	والمراجع والمالية	1,000	
Mar 9 Mar 23 Date of Onset is the Dat	Apr 6 Apr 20 May 4 e Symptoms are First Reported	Mar 16 Mar 30 Running total of the r	Apr 13 Apr 27 Ma number of cases reported to-date
Active Deceased	Recovered* → Trend Line***	◆ Cases ◆ Deaths ◆	Recovered* • Ever Hospitalized







Hospital Equipment Breakout View Data Downloads DoD* indicate the delta († \downarrow) or rate of change (%) over the past 24 hours only. **Data shown are preliminary and subject to change as additional information is obtained. Race/Ethnicity containing missing data is bucketed into the unknown category. *Recovered: currently not hospitalized or deceased and 14 days after onset/report. Recoveries calculated beginning on 4/6/2020. ***Other: Contains Missing, Unknown, Small Cities, Towns or Zip Codes (<100 population)

Trend Line*** is a 7 day rolling average of the number of the confirmed cases by date of symptom

View Data by City

View Data for Deaths

Personal Protective and

View Data by Zip

View Data for

OSDH District

Recoveries

View Data by County

View Data for

Confirmed Cases

Symptom Tracker