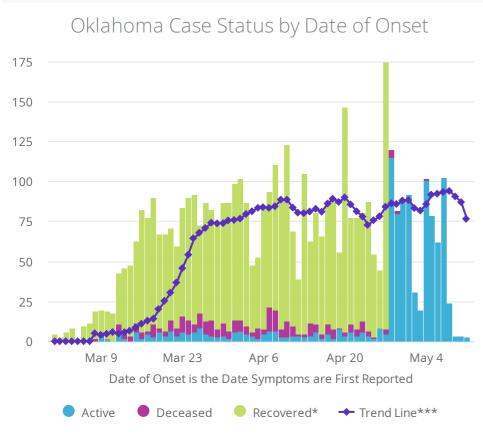
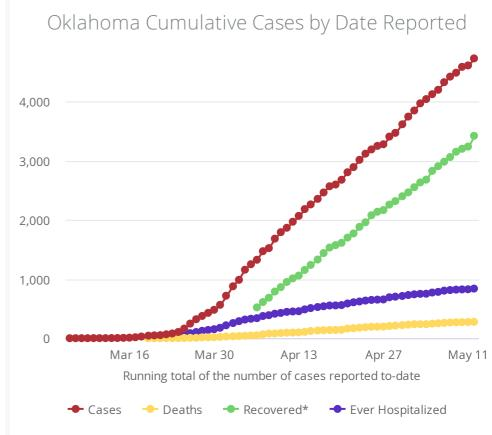
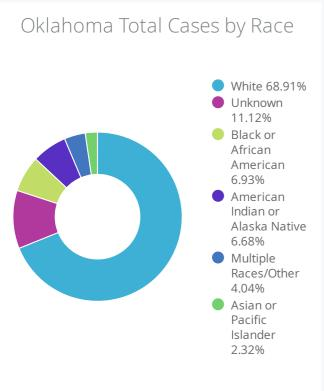
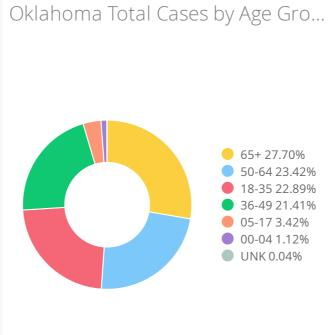
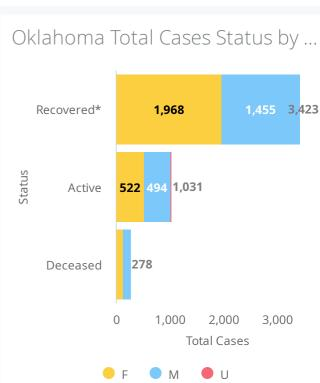
COVID-19 Cases - Main Page			
ON Sullillary	UN CASES	טע הבמנווף	ON RELOVETED
Cases Updated As Of:	4,732	278	3,423
cases opuated 715 of.	1,752	270	3,123
2020-05-12	↑ 119 <sub>DoD*</sub>	↑ 4 <sub>DoD*</sub>	↑ 182 <sub>DoD*</sub>
US Sullillary	US Cases	US DEGUIS	US KELUVETEU
Cases Updated As Of:	1,347,881	80,682	232,733
	<b>↑</b> 10 601	<b>11</b> 1 <b>1 1 1 1 1 1 1 1 </b>	<b>↑</b> 16 E6 /
2020-05-11	↑ 18,621 <sub>DoD*</sub>	↑ 1,156 <sub>DoD*</sub>	↑ 16,564 <sub>DoD*</sub>
Oklahoma Case Status by Date of Onset		Oklahoma Cumulative Cases by Date Reported	
175			and the second second
150		4,000	. September 1
125		2.000	Approximation of the second











View Data by County View Data for **Confirmed Cases** 

View Data by City

View Data for Deaths

View Data for Recoveries

View Data by Zip

Personal Protective and

**OSDH** District

Symptom Tracker

Hospital Equipment

Breakout

View Data Downloads

DoD\* indicate the delta (†  $\downarrow$ ) or rate of change (%) over the past 24 hours only.

\*\*Data shown are preliminary and subject to change as additional information is obtained.

 ${\it Race/Ethnicity\ containing\ missing\ data\ is\ bucketed\ into\ the\ unknown\ category.}$ 

\*Recovered: currently not hospitalized or deceased and 14 days after onset/report. Recoveries calculated beginning on 4/6/2020.

\*\*\*Other: Contains Missing, Unknown, Small Cities, Towns or Zip Codes (<100 population)

Trend Line\*\*\* is a 7 day rolling average of the number of the confirmed cases by date of symptom